
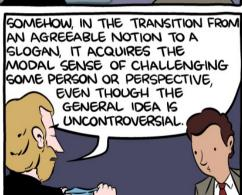

Test Suite Quality Metrics











One-Slide Summary

- Test suite quality metrics help us decide which suite to use. Line coverage, the fraction of lines visited when running a suite, is simple but gives limited confidence. Branch coverage, which requires both true and false values for conditionals, is richer (incorporating data values indirectly). Mutation analysis measures the fraction of seeded defects detected by a suite; it is expensive but effective.
- Beta and A/B testing involve real users and their experiences.

The Story So Far ...

- Testing is the most common dynamic technique for software quality assurance.
- Testing is very expensive (e.g., 35% of total IT spending). [Capgemini World Quality Report. 2015]
- Not testing, or testing badly, is even more expensive: [Minimizing code defects to improve software quality and lower development costs. IBM 2008]

Design and architecture	Implementation	Integration testing	Customer beta test	Postproduct release
1X*	5X	10X	15X	30X

^{*}X is a normalized unit of cost and can be expressed in terms of person-hours, dollars, etc. Source: National Institute of Standards and Technology (NIST)†

By catching defects as early as possible in the development cycle, you can significantly reduce your development costs.

Story Time

 Abboty Labs (St. Jude Medical) makes pacemakers

 In 2016, 465,000 of them were discovered to have security vulnerabilities

"The wireless protocol used for communication amongst St. Jude Medical cardiac devices has serious security vulnerabilities that make it possible to convert Merlin@home devices into weapons capable of disabling therapeutic care and delivering shocks to patients at distances of 10 feet, a range that could be extended using off-the-shelf parts to modify Merlinn@home units."




Turtles All The Way Down

 "The "fix" is not a surgical replacement pacemaker, but a firmware update that takes about three minutes to complete and carries a "very low risk of update malfunction;" a very small percentage of people might experience a "complete loss of device functionality" during the firmware update. The patch covers St. Jude Medical's pacemakers: Accent, Anthem, Accent MRI, Accent ST, Assurity and Allure."


https://www.csoonline.com/article/3222068/hacking/465000-abbott-pacemakers-vulnerable-to-hacking-need-a-firmware-fix.html

Guiding Narrative

- How should we think about testing?
- Lens of Logic
- Lens of Statistics
- Lens of Adversity



Lens of Logic



There. Now you can skip 99% of philosophical debates.

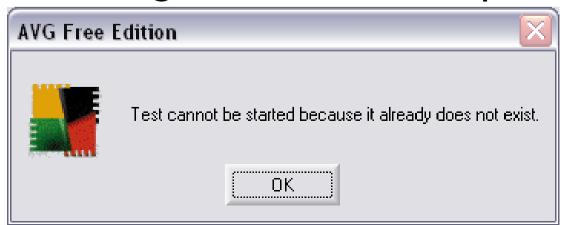
The Motivation

• If testing is our best way to gain confidence in the quality of software, but testing is expensive, how can we ensure that we are testing in an effective manner?

- Informal Desideratum: The program passes the tests if and only if it does all the right things and none of the wrong things.
 - Pass all tests → program adheres to requirements
 - Each failing test → program behaves incorrectly

Intuition (Gedankenexperiment)

- Suppose you were writing a sqrt program and one of the requirements was that it should abort gracefully on negative inputs.
- Suppose further that your test suite does not include any negative inputs.
- Can we conclude that passing all of the tests implies adhering to all of the requirements?



Coverage

- We desire all of the requirements to be covered ("checked") by the test suite.
- For our purposes, *X* coverage is the degree to which *X* is executed/exercises by the test suite.

• Examples:

- Code coverage is the degree to which the source code is executed by the test suite.
- Statement coverage is the fraction of source statements that are executed by the test suite.

Do Tests Cover All Requirements?

- In ideal world we would have traceability between requirements and test cases
- That is, each test case would have an annotation like "a program that passes this test satisfies requirement X" or "passing this test gives confidence that a program adheres to requirement Y"
- Outside of certain industries (e.g., Aerospace),
 such formal traceability is rare
 - e.g., https://en.wikipedia.org/wiki/DO-178C

An Approximation

- We will cover requirements and their elicitation later in this course (~ March 5th)
- But suppose for now you don't have formal traceability to your requirements
- So testing that the program does all and only the good things that it is required to do is not possible (or not feasible)
- Analogy: "Lie of Omission"
 - You see someone spike your friend's drink at a bar.
 Are you obligated to warn your friend?

Aside: Ethics

- It is very tempting to say "yes, you are morally obligated to warn your friend" (many would agree!)
- However, it can be surprisingly difficult to make a consistent moral system that requires particular positive actions, as opposed to just forbidding negative actions
 - cf. "Thou shalt not kill" (Old Testament) or "An it harm none, do what ye will" (Wiccan Rede) or "Everything which is not forbidden is allowed" (English law), etc.
- For more information, take a class on *Ethics* (normative ethics) from the Philosophy department

Don't Do Bad Things

- We can at least test that the program does not do certain bad things
 - e.g., "don't segfault", "don't send my password to Microsoft", "on this one particular input, don't get the wrong answer"
- Note that "I never do bad things" is not the same as "I always/eventually do good things"
 - For more information, take a class on *Modal Logic* or read about *Liveness* vs. *Safety* properties

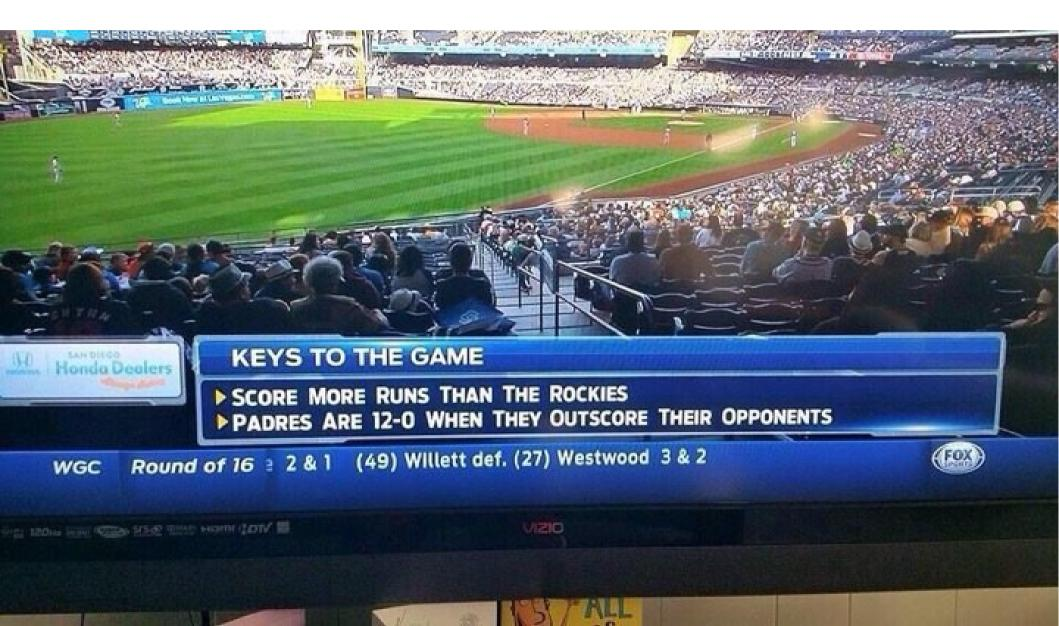
Testing to Find Bugs

- So now we want to test to gain confidence that the program does not do "bad things"
- That is, that the program does not have bugs

Key Logical Observation: If we never test line
X then testing cannot rule out the presence
of a bug on line X

• (You could read line X, but we're talking about testing. Wait until Jan 29th for code review.)

If this seems "too obvious" so far, just wait ...



$P \rightarrow Q$

"No test covers $X \rightarrow may$ have bug in X"

- Note that you could test line X and still have a bug on line X
 - foo(a,b) { return a/b; }
 - test: foo(6,2)
- But testing X gives us some small but non-zero confidence in the correctness of X

"All Other Things Being Equal"

- If test A visits lines 1 and 2
- And test B visits lines 1, 2, 3 and 4
- Then, all other things being equal, we prefer test B
 - Test A gives some confidence about 1 and 2 and no confidence (no information) about 3 and 4
 - Test B gives some confidence about 1, 2, 3 and 4
- If the confidence/info gained per tested line is c>0, test A gives us 2c+0 and test B gives us 4c.
 - Because c>0, we have 4c > 2c. So B > A.

Simplifying Assumptions

 Assumption 1. We gain the same amount of confidence (or information) for each visited line.

 Assumption 2. The amount of confidence (or information) we gain per visited line is

positive.

• Assumption 3. ...



Line Coverage: A Test Suite Quality Metric

- A test suite quality metric or test suite adequacy criterion assesses the quality of a test suite (with respect to an external notion of utility) and allows test suites to be compared.
- Line (or statement) coverage is a test suite quality metric: it is the number of unique lines (statements) visited (exercises) by the program when running the test suite.
 - (Informally: visiting more lines is better because you have no information about un-visited lines.)

Using Line Coverage

- Given two test suites that both run within your resource budget ("AOTBE", etc.), if we can only run one, we prefer the test suite with higher line coverage
- Thus coverage is a metric that allows us to compare two test suites and pick the "better" one
- We use this information to guide decisionmaking in a software process ("how should we do testing?")

Collecting Line Coverage

- At its simplest, this is just print-statement debugging
- Put a print statement before every line of the program
 - Run all the tests, collect all the printed information, remove duplicates, count
- Practical concern: the observer effect (from physics) is the fact that simply observing a situation or phenomenon necessarily changes that phenomenon.

Coverage Instrumentation

- Coverage instrumentation modifies a program to record coverage information in a way that minimizes the observer effect.
 - This can be done at the source or binary level.
- Don't actually print to stdout/stderr
- Don't slow things down too much
 - Pre-check before printing a duplicate?
- Don't introduce infinite loops
 - Instrument "print" with a call to "print"?

Good News: "Solved" Problem

- This is a well-studied problem and many pushbutton solutions exist for various forms of coverage
 - Either built in to your IDE or as external tools
- You will use three in the Homework
 - Python's coverage, gcc's gcov, Java's cobertura


• For more information on how to write one yourself, take a (graduate?) PL or Compilers class.

Problems with Line Coverage

What could go wrong with line coverage?

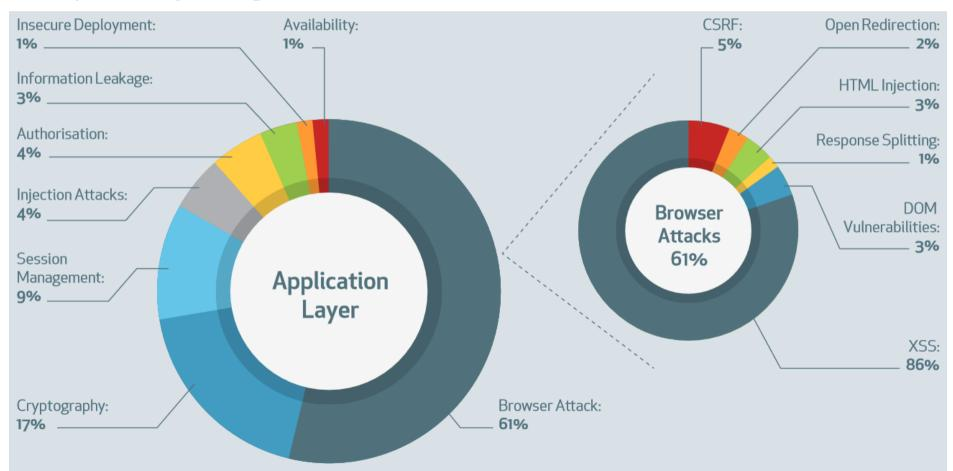
 Can you think of situations with 100% line coverage where the program might still have

bugs?




Example Where Statement Coverage is Inadequte

• Cross-site scripting attacks: [2016 Vulnerability Statistics Report, edgescan]



Example Where Statement Coverage is Inadequte

• Cross-site scripting attacks: [2016 Vulnerability Statistics Report, edgescan]

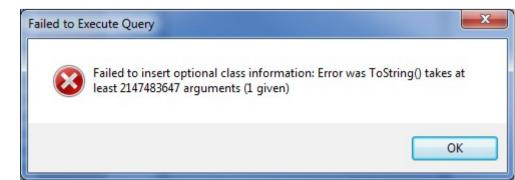


Data Values and Implicit Control Flow

```
return a/b
           \rightarrow if (b != 0)
                       return a/b;
                     else
                       ABORT
print ptr->fld --- if (ptr != NULL)
                       print ptr->fld
                     else
                       ABORT
```

Intuition

- Many interesting data values cause implicit or explicit changes of control
 - That is, they cause different branches of conditionals to execute
- Informally, the problem of ensuring that we cover interesting data values may reduce to the problem of ensuring that we cover all branches of conditionals



Branch Coverage

- Branch coverage is a test suite quality metric that counts the total number of conditional branches exercises by that test suite (i.e., if →true and if →false are counted separately)
- Note that branch coverage can subsume line coverage:

```
foo(a):

if a > 5:

print "x"

print "y"

Test Suite {foo(7)} has 100% line coverage by 50% branch coverage.

Test Suite {foo(7), foo(0)} has 100% line and 100% branch coverage.
```

Branch vs. Line

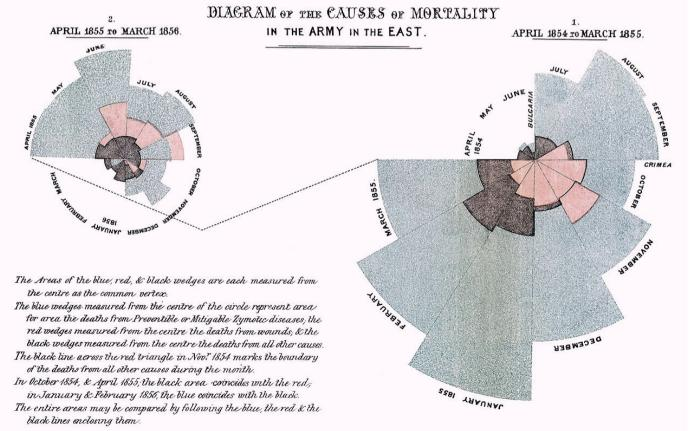
- Branch coverage typically gives us more confidence than line coverage
- Typically, 100% branch coverage implies 100% line coverage
- However, branch coverage is "more expensive" in the sense that it is harder for a test suite to have high branch coverage than to have high line coverage
 - Note: quality isn't really "more expensive", you were just fooling yourself before by thinking line coverage was OK. Being correct is expensive.

Other Flavors

- Function Coverage: what fraction of functions have been called?
- Condition Coverage: what fraction of boolean subexpressions have been evaluated?
 - Comparing this to branch coverage is a notuncommon test question ...
- Modified Condition / Decision Coverage: function coverage + branch coverage (this is a simplification)
 - Used in mission critical (e.g., avionics) software

Trivia: Statistics

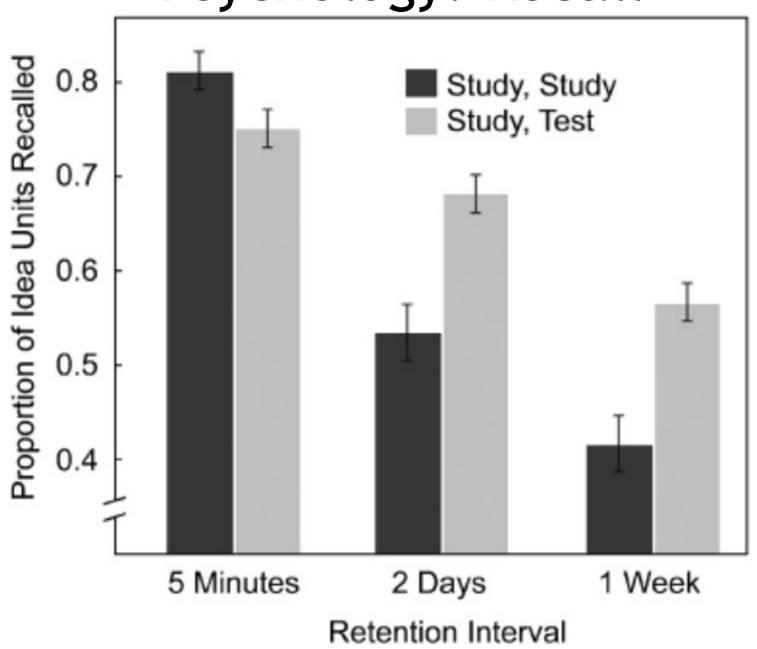
• This English social reformer and statistician (among other activities, ~1850) was a pioneer in the use of infographics: the effective graphical presentation of statistical data.



Psychology: Recall

- 120 students (age 18 to 24) were asked to study prose passages (e.g., 300 words on "Sea Otters") and also do math problems
- Group 1: Read for 7m, math for 2m, re-read for 7m, math for 5m
- Group 2: Read for 7m, math for 2m, test for 10m, math for 5m
- Both groups: later → test for 10 minutes
 - Which group did better? By how much?

Psychology: Recall



Psychology: Testing Effect

- The testing effect: long-term memory is increased when some of the learning period is devoted to retrieving the to-be-remembered information through testing with feedback.
- "They found that re-studying or re-reading memorized information had no effect, but trying to recall the information had an effect."
- Implication for SE: Code comprehension.

[Roediger, H. L.; Karpicke, J. D. (2006). "Test-Enhanced Learning: Taking Memory Tests Improves Long-Term Retention". Psychological Science. 17 (3): 249-255.]

Lens of Statistics



Alternate View

 The bugs experienced by users are the ones that matter.

Dually, bugs never experienced by users do not

matter.



Positive User View

- Suppose you are writing a point-of-sale cashier application that makes change for a dollar.
 Given any price between 1 and 100 cents, you must indicate the coins to give out as change.
 - e.g., 23 → return 3 quarters and 2 pennies
- In this scenario, you can exhaustively test all 100 inputs that will occur to real users in the real world
 - In some sense, it does not matter if that is 100% statement or code coverage (e.g., dead code)

Negative User View

- Suppose users will only ever cause lines 1, 2 and 3 of your program to be executed
- Then you do not need to test line 4
 - Even if it has a bug, users will never encounter that bug

 Note "will" → this either requires a prediction of the future or a finite input domain

Testing as Sampling

 If user-experienced bugs are the ones that matter, testing should be devoted to sampling those inputs that users will provide

Two views:

- Sample what users will do most commonly
- Sample what will cause the most harm if users do it

Compare:

Risk = (Prob. of Event) * (Damage if Event Occurs)

Sampling Error

- In statistics, sampling error is incurred when the statistical characteristics of a population are estimated from a subset, or sample, of that population.
 - "Our test suite is a sample of inputs that could occur in the real world. Our program behaves well on our test suite." → later → "Our program behaves badly on some other untested real input. Sampling error!"
- Testing gives confidence the same way sampling (or polling) gives confidence.

Sampling Bias

- In statistics, sampling bias is a bias in which a sample is collected in such a way that some members of the intended population are less likely to be included than others.
 - Suppose you are conducting a poll to see who will win the next election, but you only poll republicans.
 - Suppose you are creating tests to see if your program will crash, but you only poll nice, small, inputs.

Solution?

- There are a number of well-established sampling techniques in the field of statistics to help address such biases
 - They often require knowing something about the distribution of the full population from which you want to sample a subpopulation
- The basic problem in SE is that the underlying distribution of real user inputs is not known

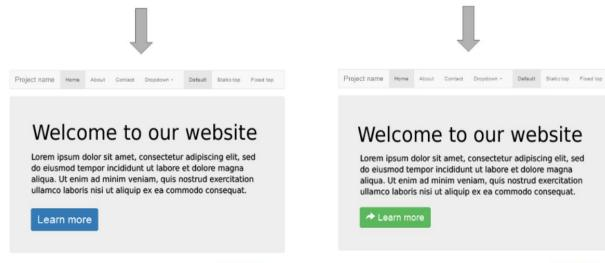
Beta Testing

- Alpha testing is testing done by developers.
- Beta testing is testing done by external users (often using a special beta version of the program).

 Beta testing can be viewed as directly sampling the space of user inputs

A/B Testing

• A/B testing involves two variants of your software, A and B, which differ only in one feature. Different users are shown different variants and responses are recorded. It is an instance of two-sample statistical hypothesis testing.



72 %

46

Likely or Damaging?

- Recall two guiding approaches:
 - Sample what users will do most commonly
 - Sample what will cause the most harm
- The former is sometimes called workload generation
 - Common for databases, webservers, etc.
- The latter often relates to computer security
 - Exploit generation, penetration testing, etc.
 - cf. AFL in Homework 2

Non-Security Damage

- For Amazon (etc.), "damaging" is "customer does not complete the purchase"
 - Cascading Stylesheet Error. An error in loading the stylesheet between the *current* and *next* pages.

• Code on the Screen. Any error that results in programming language code appear on screen, including any error referring to a literal

tion of visible HTML code	Hootimo	Correlation	F	$\Pr(>F)$
• Other Error/Error Message, or any error that can category.		+	19.47	0.00
	Cosmetic	-	13.23	0.00
• Form Error. Missing, m form fields, drop-down n rectly validating forms.	Davasasc	+	12.36	0.00
	Authentication	+	6.99	0.01
• Missing Information. is missing, not including i	Functional Display	-	6.00	0.01
• Wrong Page/No Redir	Other Error	+	4.40	0.03

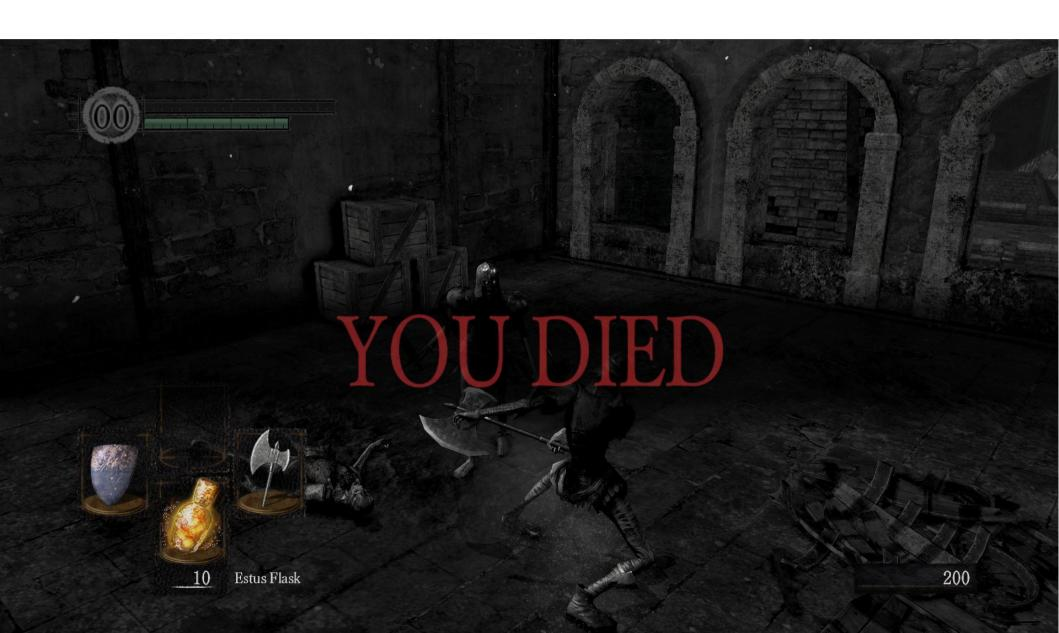
• Authentication. Any errors that occur during login.

loaded.

• **Permission**. Any errors occurring with respect to user permissions in an application, such as access being incorrectly denied to a user.

[Dobolyi et al. Modeling Consumer-Perceived Web Application Fault Severities for Testing. ISSTA 2010.] 48

Lens of Adversity




Finding Bugs

- Suppose you wanted to evaluate the quality of two truffle-sniffing pigs or bomb-sniffing dogs
- You might hide some truffles and see how many each pig finds (etc.)
 - The pig that finds more of the hidden truffles in your backyard is assumed to find more real truffles in the wild
- Suppose you wanted to evaluate the quality of two bug-finding test suites ...

Mutation Testing

- Mutation testing (or mutation analysis) is a test suite adequacy metric in which the quality of a test suite is related to the number of intentionally-added defects it finds.
- Informally: "You claim your test suite is really great at finding security bugs? Well, I'll just intentionally add a bug to my source code and see if your test suite finds it!"



Verisimilitude

- In the truffle-pig example, if every truffle I hide in my back yard is next to a smelly red flower, a pig that finds them all may not actually do well in the real world
 - The truffle placements I made up were not indicative of real-world truffles
- Similarly, if I add a bunch of defects to my software that are not at all the sort of defects real humans would make, then mutation testing is uninformative

Defect Seeding

- Defect seeding is the process of intentionally introducing a defect into a program. The defect introduced is typically intentionally similar to defects introduced by real developers. The seeding is typically done by changing the source code.
- For mutation testing, defect seeding is typically done automatically (given a model of what human bugs look like)
 - You will do this in Homework 3

Mutation Operators

 A mutation operator systematically changes a program point. In mutation testing, the mutation operators are modeled on historical human defects. Examples:

if
$$(a < b)$$
 \rightarrow if $(a <= b)$

If $(a == b)$ \rightarrow if $(a != b)$
 $a = b + c$ \rightarrow $a = b - c$
 $f(); g();$ \rightarrow $g(); f();$
 $x = y;$ \rightarrow $x = z;$

Mutant

 A mutant (or variant) is a version of the original program produced by applying one or more mutation operators to one or more program locations. The order of a mutant is the number of mutation operators applied.

```
// original // 2^{nd}-order mutant if (a < b): if (a <= b): x = a + b \rightarrow x = a - b print(x) print(x)
```

Competent Programmers

- The competent programmer hypothesis holds that program faults are syntactically small and can be corrected with a few keystrokes.
- Programmers write programs that are largely correct. Thus the mutants simulate the likely effect of real faults. Therefore, if the test suite is good at catching the artificial mutants, it will also be good at catching the unknown but real faults in the program.

Do Humans Really Make Simple Mistakes?



Competent?

• Is the competent programmer hypothesis true?







CORY RYDELL AND GREY CARTER ONLY WANT A PROPER HOUSE

WWW.ESCAPISTMAGAZINE.COM

Competent?

• Is the competent programmer hypothesis true?

- Yes and no.
- It is certainly true that humans often make simple typos (e.g., + to -).
- But it is also true that some bugs are more complex than that.

Coupling Effect

- The coupling effect hypothesis holds that complex faults are "coupled" to simple faults in such a way that a test suite that detects all simple faults in a program will detect a high percentage of the complex faults.
- Is it true?
 - Tests that detect simple mutants were also able to detect over 99% of second- and third-order mutants historically [A. J. Offutt. Investigations of the software testing coupling effect. ACM Trans. Softw. Eng. Methodol., 1(1):5-20, Jan. 1992.]

Mutation Testing

- A test suite is said to kill (or detect, or reveal)
 a mutant if the mutant fails a test that the
 original passes.
- Mutation testing (or mutation analysis) of a test suite proceeds by making a number of mutants and measuring the fraction of them killed by that test suite. This fraction is called the mutation adequacy score (or mutation score).
 - A test suite with a higher score is better.

The wording can be tricky, I know ...



Mutation Analysis: Pros and Cons

- Has the potential to subsume other test suite adequacy criteria (it can be very good)
- Which mutation operators do you use?
- Where do you apply them? How often do you apply them?
 - Typically done at random, but how?
- It is very expensive. If you make 1,000 mutants, you must now run your test suite 1,000 times!
 - We started by saying testing (1x) was expensive!

Equivalent Mutant Problem

- Suppose you have "x = a + b; y = c + d;" and you swap those two statements.
- The resulting program is a mutant, but it is semantically equivalent to the original.
 - So it will pass and fail all of the tests that the original passes and fails.
- So it will dilute the mutation score
- Detecting equivalent mutants is a big deal.
 How hard is it?

Equivalent Mutant Problem

- Detecting equivalent mutants is a big deal.
 How hard is it?
- It is undecidable!
 - By direct reduction to the halting problem, or by Rice's Theorem

```
foo:  # foo halts if and only if
if p1() == p2(): # p1 is equivalent to p2
  return 0
foo()
```

Questions?

- Lens of Logic: "no visit X → no find bug in X"
 - Leads to statement and branch coverage.
- Lens of Statistics: "sample the inputs the users will make"
 - Leads to beta testing, A/B testing.
- Lens of Adversity: "poke realistic holes in the program and see if you find them"
 - Leads to mutation testing.

HW1a due today!