End-user mapping: Next-Generation Request Routing for Content Delivery

Fangfei Chen, Ramesh K. Sitaraman, Marcelo Torres ACM SIGCOMM Computer Communication Review. Vol. 45. No. 4. ACM, 2015

Presenter: Buting Ma, Yibo Pi

Introduction

Assign client to "proximal" server through DNS: translate Domain Name to server's IP

mapping: map client to server

(proximal & balanced)

reduce delay & balance load



Figure 1: A Content Delivery Network

NS-based mapping vs end-user mapping

NS-based mapping

 $MAP_t: \Sigma_{Internet} \times \Sigma_{Akam} \times Domain \times LDNS \rightarrow IPs.$ (1)

end-user mapping

$$\label{eq:EUMAPt} \begin{split} \mathrm{EUMAP_t}: \Sigma_{\mathrm{Internet}} \times \Sigma_{\mathrm{Akam}} \times \mathrm{Domain} \times \mathrm{Client} \to \mathrm{IPs.} \end{split} \tag{2}$$

Mapping system architecture

- network measurement
- 1) AS-level information (topology)
- 2) Geographical information
- 3) Name Server information (LDNS)
- 4) Network-level information (path, latency, loss, throughput)
- 5) Liveness & load (edge server)

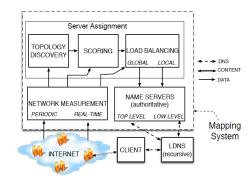


Figure 3: The architecture of the mapping system

Mapping system architecture

topology map: evaluate the likely performance if client is signed to each server cluster

server assignment

scoring: different fuctions of bandwidth, latency, packet loss etc. for different traffic class e.g. web, video, app...

load balancing: global: assign a server cluster; local: assign one server within the cluster.

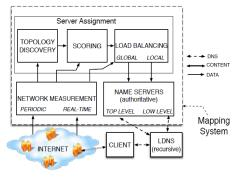


Figure 3: The architecture of the mapping system

Mapping system architecture

name server
content provider CNAME their domain to a
akamai domain

www.whitehouse.gov

CNAME TO

e2561.b.akamaiedge.net (delegate to cluster close to client's LDNS, chosen by global load balancer)

RESOLVE TO

"A record" for two or more server IPs (chosen by local load balancer)

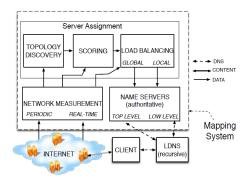


Figure 3: The architecture of the mapping system

End-user mapping

Major difference

- In NS-based mapping, authoritative NS only knows IP (geo location) of LDNS
- In end-user mapping, authoritative NS also knows IP (geo location) of client
- enabler: EDNS0 client-subnet extension

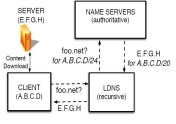


Figure 4: Example of interaction between the client, LDNS, and Akamai's name servers with the EDNS0 extension.

Collecting Client-LDNS pairs

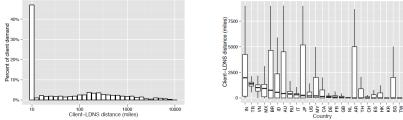
NetSession: Akamai's download manager

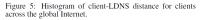
- 1)NetSession client maintains a persistent connection with NetSession control panel to learn external client IP (even behind NAT)
- NetSession client perform "dig" on whoami.akamai.net, and sent LDNS association to Akamai cloud storage

3.76 million /24 client IP blocks, covers 84.6% of total global client demand served by akamai

Client-LDNS distance

akaimai's Edgescape geo-location database







Public resolver

client-LDNS distance is

large (not for large radius)

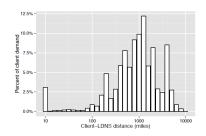


Figure 7: Histogram of the client-LDNS distance for clients who use public resolvers.

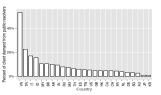


Figure 9: Percent of client demand originating from public resolvers, by country.

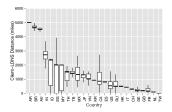


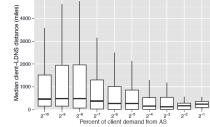
Figure 8: Client-LDNS distance for clients who use public resolvers.

Breakdown by ASes

5000

Size is percentage of client demand from that AS served by akamai





• small ISPs use public resolver, because don't have the resourses to run their own system

· enterprices with geographically diverse branch offices use a centralized name server deployed in one of the office

Distance between clients that use the same LDNS 100%




Figure 11: CDFs of mean client-LDNS distance and cluster radius for all LDNSes and for the subset that are public resolvers.

distance > radius of cluster: LDNS "central" location within the cluster.

radius of cluster are large.

Figure 10: Client-LDNS distance as a function of AS size.

Performance evaluation

Are distances between clients and servers decreased?
 a) Geographic distance

2) Are the RTTs between clients and servers decreased?

a) State of network path (e.g., propogation and congestion)

3) Is time to first byte (TTFB) decreased?

a) TTFB: duration btw HTTP request and first type of web page received b) Three components

4) Download time

2. construct web page client edge server 3. time for the first chunk of the web page to reach the client

Why download performance matter?

Walmart as an example: 100 ms decrease \rightarrow 1% increase in revenue 1 s decrease \rightarrow 2% increase in conversion rates

250 ms faster than competing sites \rightarrow a significant business advanatege

short mapping distance \rightarrow stable and reliable paths

Performance evaluation

To study performance impact, countries are classified into two groups:

1) High expectation group

a) End-user mapping expected to have a greater impact

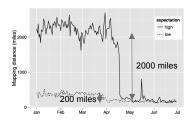
b) Clients residing in countries where median distance to a public resolver > 1000 miles

2)Low expectation group

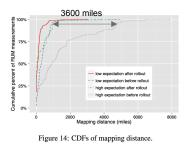
a) End-user mapping expected to have a lower impact

b) Clients residing in countries where median distance to a public resolver < 1000 miles

Mapping distance

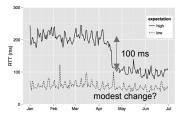






Example: Brazil uses DNS in North America

RTT



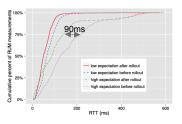


Figure 15: Daily Mean of Round Trip Time (RTT). Figure 16: CDFs of Round Trip Time (RTT).

Time-to-first-byte

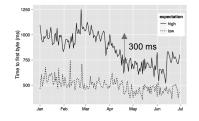


Figure 17: Daily Mean of Time to First Byte (TTFB).

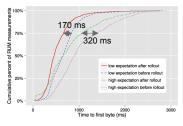
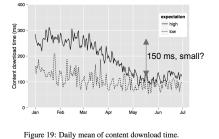


Figure 18: CDFs of Time to First Byte (TTFB).

Content download time



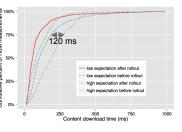


Figure 20: CDFs of content download time.

Benefits of EDNS0 adoption

Great improvements for clients using public DNS

What about clients using LDNS?

1.6.2% of clients use LDNS > 1000 miles away

a. Through extrapolation, 50% reduction in RTT and download time

2.5.3% of clients using LDNS greater than 500 & less than 1000 miles

a. Through extrapolation, 24% reduction in RTT and download time

Total percentage of clients: 8% public DNS + 11.5% local DNS

Scaling challenges

Using /24 IP blocks as mapping units?

Mapping units: the set of clients sharing the same server assignment decision

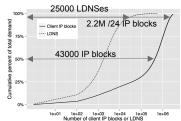

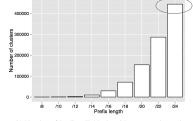


Figure 21: Number of /24 client IP blocks or LDNSes that produce a given percent of total global demand.

Scaling challenge



50% of client demand is used



(b) Number of /x client IP blocks with non-zero demand.

Greater query rates

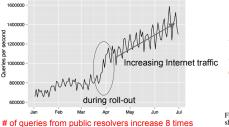
In NS-based mapping:


- clients using the same LDNS are directed to the same server
- each domain name ⇔ each resolution

In end-user mapping:

- clients using the same LDNS may be directed to different servers
- each domain name + each IP block ⇔ each resolution
- In other words, each domain name ⇔ multiple resolutions

Greater DNS query rates





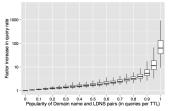


Figure 24: More popular domain name and LDNS pairs show a greater increase in query rate after the roll-out.

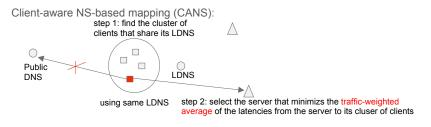
Bucket each domain name and LDNS with # of queries per TTL prior to roll-out

Server deployments

What role do deployments play in performance benefits of end-user mapping?

Should a CDN with a small number of delployment locations adopt EU mapping?

How much can NS-based mapping being improved by making it client-aware?



Server deployment

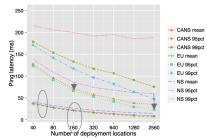


Figure 25: Latencies achieved by EU, CANS, and NS mapping as a function of CDN deployment locations.

1. more servers, less latency

- 2. identical performance (most clients are close to their LDNSes)
- for worst-performance clients, larger deploy, larger latency reduction by switching from NS to EU
- After 160 deployments, improvement to NS-based mapping is diminishing (it doesn't work well for clients who are away from LDNSes)

Discussion

Any improvements for clients using the closest (geographically) server?

- Clients using the closest server =? best
- Geographic distance =? propogation delay
- Queueing delay?

If /20 IP blocks are the best mapping units?

- Variable-length IP blocks considering both scalability and accuracy?

How to measure the performance between servers and large-scale mapping units?

Is a query rate a problem if end-user mapping is widely used?