
## CS 318 Principles of Operating Systems

## Fall 2020

## **Lecture 6: Synchronization**

Prof. Ryan Huang



## Before we start...: Too Much Milk

	Alice	Bob
12:30	Look in fridge. Out of milk.	
12:35	Leave for store.	
12:40	Arrive at store.	Look in fridge. Out of milk.
12:45	Buy milk.	Leave for store.
12:50	Arrive home, put milk away.	Arrive at store.
12:55		Buy milk.
1:00		Arrive home, put milk away. Oh no!

## Before we start...: exercise #1

 $\mathbf{x}$  is a global variable initialized to 0



### After thread 1 and thread 2 finishes, what is the value of x?

- could be 0, 1, -1
- Why?

## Before we start...: exercise #2

int 
$$p = 0$$
, ready = 0;

Processor #1	Processor #2
p = 1000;	<pre>while (!ready);</pre>
<pre>ready = 1;</pre>	use(p);

### • What value of p is passed to use?

- could be 0, 1000
- Why?

### $\bullet$ What if $\mathbf p$ holds an address?

# Synchronization Motivation

### Threads cooperate in multithreaded programs

- To share resources, access shared data structures
- To coordinate their execution

### For correctness, we need to control this cooperation

- Thread schedule is non-deterministic
  - Scheduling is not under program control
  - Threads interleave executions arbitrarily and at different rates
  - Behavior changes when re-run program
- Multi-word operations are not atomic
- Compiler/hardware instruction reordering

## Shared Resources

### We initially focus on coordinating access to shared resources

### Basic problem

 If two concurrent threads (processes) are accessing a shared variable, and that variable is read/modified/written by those threads, then access to the variable must be controlled to avoid erroneous behavior

### • Over the next couple of lectures, we will look at

- Mechanisms to control access to shared resources
  - Locks, mutexes, semaphores, monitors, condition variables, etc.
- Patterns for coordinating accesses to shared resources
  - Bounded buffer, producer-consumer, etc.

# Classic Example: Bank Account Balance

### TODO: implement a function to handle withdrawals from a bank account:

```
withdraw (account, amount) {
    balance = get_balance(account);
    balance = balance - amount;
    put_balance(account, balance);
    return balance;
}
```

- Suppose that you and your significant other share a bank account with a balance of \$1000
- Then you each go to separate ATM machines and simultaneously withdraw \$100 from the account

## **Example Continued**

- We'll represent the situation by creating a separate thread for each person to do the withdrawals
- These threads run on the same bank server:

```
withdraw (account, amount) {
    balance = get_balance(account);
    balance = balance - amount;
    put_balance(account, balance);
    return balance;
}
```

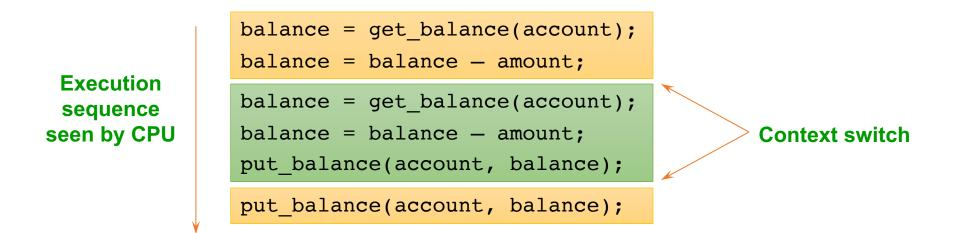
```
withdraw (account, amount) {
    balance = get_balance(account);
    balance = balance - amount;
    put_balance(account, balance);
    return balance;
```

#### What's the problem with this implementation?

- Think about potential schedules of these two threads

## Interleaved Schedules

• The problem is that the execution of the two threads can be interleaved:



- What is the balance of the account now?
- Is the bank happy with our implementation?

## How Interleaved Can It Get?

### How contorted can the interleavings be?

- We'll assume that the only atomic operations are instructions
  - e.g., reads and writes of words
  - the hardware may not even give you that!
- We'll assume that a context switch can occur at any time
- We'll assume that you can delay a thread as long as you like as long as it's not delayed forever

get_balance(account);		
<pre>balance = get_balance(account);</pre>		
balance =		
<pre>balance = balance - amount;</pre>		
<pre>balance = balance - amount;</pre>		
<pre>put_balance(account, balance);</pre>		
<pre>put_balance(account, balance);</pre>		



 Problem: concurrent threads accessed a shared resource without any synchronization

- Known as a race condition
- We need mechanisms to control access to these shared resources in the face of concurrency
  - So we can reason about how the program will operate
- Our example was updating a shared bank account
- Also apply to any shared data structure
  - Buffers, queues, lists, hash tables, etc.

## When Are Resources Shared?

### Local variables are not shared (private)

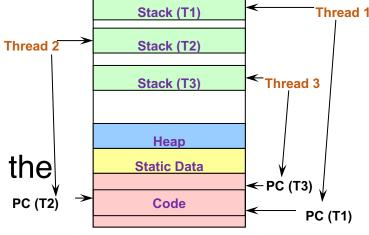
- Refer to data on the stack
- Each thread has its own stack
- Never pass/share/store a pointer to a local variable on the stack for thread T1 to another thread T2

## Global variables and static objects are shared

- Stored in the static data segment, accessible by any thread

### Dynamic objects and other heap objects are shared

- Allocated from heap with malloc/free or new/delete



## **Mutual Exclusion**

 We want to use mutual exclusion to synchronize access to shared resources

- This allows us to have larger atomic blocks
- Code that uses mutual exclusion to synchronize its execution is called a critical section
  - Only one thread at a time can execute in the critical section
  - All other threads are forced to wait on entry
  - When a thread leaves a critical section, another can enter
  - Example: sharing your bathroom with housemates

### What requirements would you place on a critical section?

## **Critical Section Requirements**

### 1) Mutual exclusion (mutex)

- If one thread is in the critical section, then no other is

### 2) Progress

- If some thread T is not in the critical section, then T cannot prevent some other thread S from entering the critical section
- A thread in the critical section will eventually leave it

### 3) Bounded waiting (no starvation)

- If some thread T is waiting on the critical section, then T will eventually enter the critical section

### 4) Performance

- The overhead of entering and exiting the critical section is small with respect to the work being done within it

## **About Requirements**

There are three kinds of requirements that we'll use

- Safety property: nothing bad happens
  - Mutex
- Liveness property: something good happens
  - Progress, Bounded Waiting
- Performance requirement
  - Performance

### • Properties hold for each run, while performance depends on all the runs

- Rule of thumb: When designing a concurrent algorithm, worry about safety first (but don't forget liveness!)

### • Try #1: leave a note

### What can go wrong?

### • Try #1: leave a note

```
Alice
if (milk == 0) {
```

#### Bob

```
if (note == 0) {
    note = 1;
    milk++;
    note = 0;
}
```

9/17/20

### Try #2: leave two notes

Alice

```
noteA = 1;
if (noteB == 0) {
    if (milk == 0) {
        milk++;
    }
}
noteA = 0;
```

#### Bob

```
noteB = 1;
if (noteA == 0) {
    if (milk == 0) {
        milk++;
    }
}
noteB = 0;
```

Is this safe?

Does it ensure liveness?

### Try #3: monitoring note

#### Alice

```
noteA = 1;
while (noteB == 1);
if (milk == 0) {
    milk++;
}
noteA = 0;
```

#### Bob

```
noteB = 1;
if (noteA == 0) {
    if (milk == 0) {
        milk++;
    }
}
noteB = 0;
```

Is this safe?

Does it ensure liveness?

# Mechanisms For Building Critical Sections

### Atomic read/write

- Can it be done?

### Locks

- Primitive, minimal semantics, used to build others

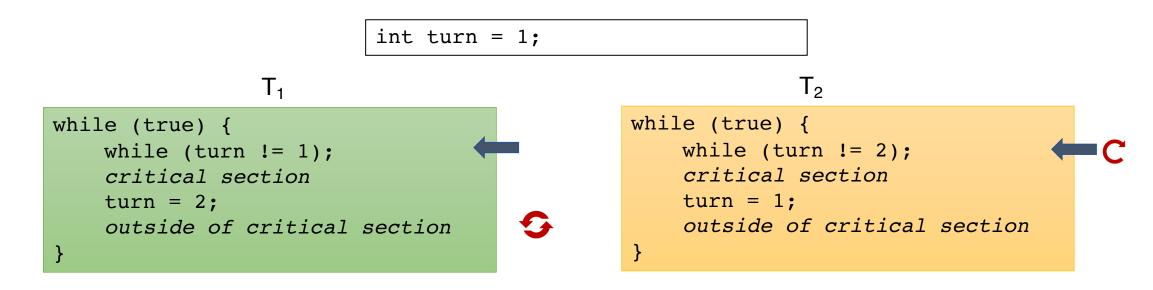
### Semaphores

- Basic, easy to get the hang of, but hard to program with

## Monitors

- High-level, requires language support, operations implicit

## Mutex with Atomic R/W: Try #1



#### This is called alternation

- Does it satisfy the safety requirement?
  - Yes
- Does it satisfy the liveness requirement?
  - No, T1 can go into infinite loop outside of the critical section preventing T2 from entering

# Mutex with Atomic R/W: Peterson's Algorithm

```
int turn = 1;
bool try1 = false, try2 = false;
```

```
while (true) {
   try1 = true;
   turn = 2;
   while (try2 && turn != 1);
   critical section
   try1 = false;
   outside of critical section
}
```

```
while (true) {
   try2 = true;
   turn = 1;
   while (try1 && turn != 2);
   critical section
   try2 = false;
   outside of critical section
}
```

- Does it satisfy the safety requirement?
- Does it satisfy the liveness requirement?

## Mutex with Atomic R/W: Peterson's Algorithm

```
int turn = 1;
bool try1 = false, try2 = false;
```

```
while (true) {
\{\neg \text{ try1} \land (\text{turn} == 1 \lor \text{turn} == 2)\}
     try1 = true;
1
{ try1 \land (turn == 1 \lor turn == 2) }
2 turn = 2;
{ try1 \land (turn == 1 \lor turn == 2) }
       while (try2 \&\& turn != 1);
3
{ try1 \land (turn == 1 \lor \neg try2 \lor
     (try2 \land (yellow at 6 or at 7)))
      critical section
    try1 = false;
4
\{\neg try1 \land (turn == 1 \lor turn == 2) \}
      outside of critical section
```

```
while (true) {
    {¬ try2 ∧ (turn == 1 ∨ turn == 2)}
    5    try2 = true;
    {try2 ∧ (turn == 1 ∨ turn == 2)}
    6    turn = 1;
    {try2 ∧ (turn == 1 ∨ turn == 2)}
    7    while (try1 && turn != 2);
    { try2 ∧ (turn == 2 ∨ ¬ try1 ∨
        (try1 ∧ (green at 2 or at 3)))}
        critical section
    8    try2 = false;
    {¬ try2 ∧ (turn == 1 ∨ turn == 2)}
        outside of critical section
    }
```

(green at 4)  $\land$  (yellow at 8)  $\Rightarrow$  try1  $\land$  (turn == 1  $\lor \neg$  try2  $\lor$  (try2  $\land$  (yellow at 6 or at 7)))  $\land$  try2  $\land$  (turn == 2  $\lor \neg$  try1  $\lor$  (try1  $\land$  (green at 2 or at 3)))  $\dots \Rightarrow$  (turn == 1  $\land$  turn == 2)



### A lock is an object in memory providing two operations

- acquire(): wait until lock is free, then take it to enter a C.S
- release(): release lock to leave a C.S, waking up anyone waiting for it

### • Threads pair calls to acquire and release

- Between acquire/release, the thread holds the lock
- acquire does not return until any previous holder releases
- What can happen if the calls are not paired?

## • Locks can spin (a spinlock) or block (a mutex)

- Can break apart Peterson's to implement a spinlock

### • Try #4: lock

#### Alice

```
lock.acquire();
if (milk == 0) {
   milk++;
}
lock.release();
```

#### Bob

```
lock.acquire();
if (milk == 0) {
  milk++;
}
lock.release();
```

# Using Locks

```
withdraw (account, amount) {
    acquire(lock);
    balance = get_balance(account);
    balance = balance - amount;
    put_balance(account, balance);
    release(lock);
    return balance;
}
```

Critical Section

```
acquire(lock);
```

```
balance = get_balance(account);
balance = balance - amount;
```

```
acquire(lock);
```

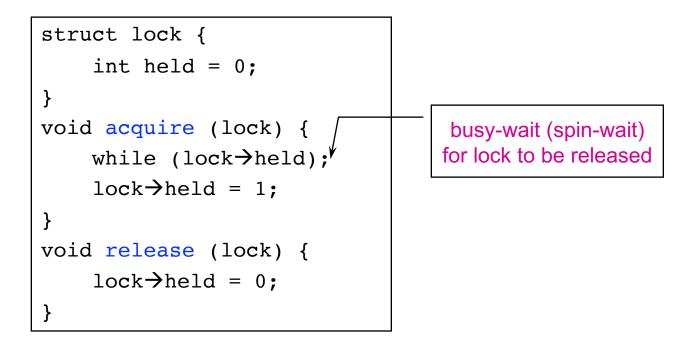
```
put_balance(account, balance);
release(lock);
```

```
balance = get_balance(account);
balance = balance - amount;
put_balance(account, balance);
release(lock);
```

- What happens when green tries to acquire the lock?
- Why is the "return" outside the critical section? Is this ok?
- What happens when a third thread calls acquire?

# Implementing Locks (1)

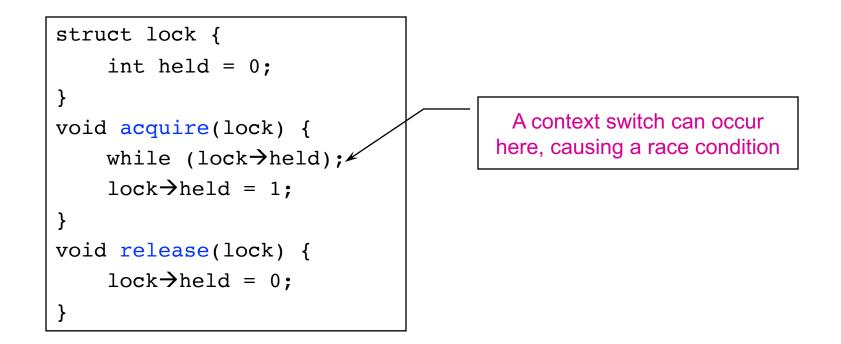
• How do we implement locks? Here is one attempt:



- This is called a spinlock because a thread spins waiting for the lock to be released
- Does this work?

# Implementing Locks (2)

 No. Two independent threads may both notice that a lock has been released and thereby acquire it.



# Implementing Locks (3)

- The problem is that the implementation of locks has critical sections, too
- How do we stop the recursion?
- The implementation of acquire/release must be atomic
  - An atomic operation is one which executes as though it could not be interrupted
  - Code that executes "all or nothing"
- How do we make them atomic?
- Need help from hardware
  - Atomic instructions (e.g., test-and-set)
  - Disable/enable interrupts (prevents context switches)

## **Atomic Instructions: Test-And-Set**

### • The semantics of test-and-set are:

- Record the old value
- Set the value to indicate available
- Return the old value
- Hardware executes it atomically!
- When executing test-and-set on "flag"
  - What is value of flag afterwards if it was initially False? True?
  - What is the return result if flag was initially False? True?

### • Other similar flavor atomic instructions: xchg, CAS

```
bool test_and_set(bool *flag) {
    bool old = *flag;
    *flag = True;
    return old;
}
```

## Using Test-And-Set

• Here is our lock implementation with test-and-set:

```
struct lock {
    int held = 0;
}
void acquire(lock) {
    while (test-and-set(&lock→held));
}
void release(lock) {
    lock→held = 0;
}
```

- When will the while return? What is the value of held?
- What about multiprocessors?
- Implement it with xchg, Compare-And-Swap

# **Problems with Spinlocks**

### The problem with spinlocks is that they are wasteful

- If a thread is spinning on a lock, then the thread holding the lock cannot make progress (on a uniprocessor)

### How did the lock holder give up the CPU in the first place?

- Lock holder calls yield or sleep
- Involuntary context switch

 Only want to use spinlocks as primitives to build higher-level synchronization constructs

## **Disabling Interrupts**

Another implementation of acquire/release is to disable interrupts:

```
struct lock {
}
void acquire(lock) {
    disable interrupts;
}
void release(lock) {
    enable interrupts;
}
```

- Note that there is no state associated with the lock
- Can two threads disable interrupts simultaneously?

# On Disabling Interrupts

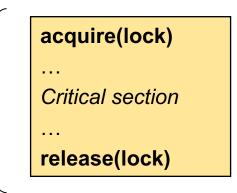
- Disabling interrupts blocks notification of external events that could
  - trigger a context switch (e.g., timer)
    - This is what Pintos uses as its primitive
- In a "real" system, this is only available to the kernel
  - Why?
- Disabling interrupts is insufficient on a multiprocessor
  - Interrupts are only disabled on a per-core basis
  - Back to atomic instructions
- Like spinlocks, only want to disable interrupts to implement higher-level synchronization primitives
  - Don't want interrupts disabled between acquire and release

# Summarize Where We Are

- Goal: Use mutual exclusion to protect critical sections of code that access shared resources
- Method: Use locks (spinlocks or disable interrupts)
- Problem: Critical sections (CS) can be long

#### Spinlocks

- Threads waiting to acquire lock spin in testand-set loop
- Wastes CPU cycles
- Longer the CS, the longer the spin, greater the chance for lock holder to be interrupted



#### **Disabling Interrupts:**

• Disabling interrupts for long periods of time can miss or delay important events (e.g., timer, I/O)

# Higher-Level Synchronization

## Spinlocks and disabling interrupts are useful only for very short and simple critical sections

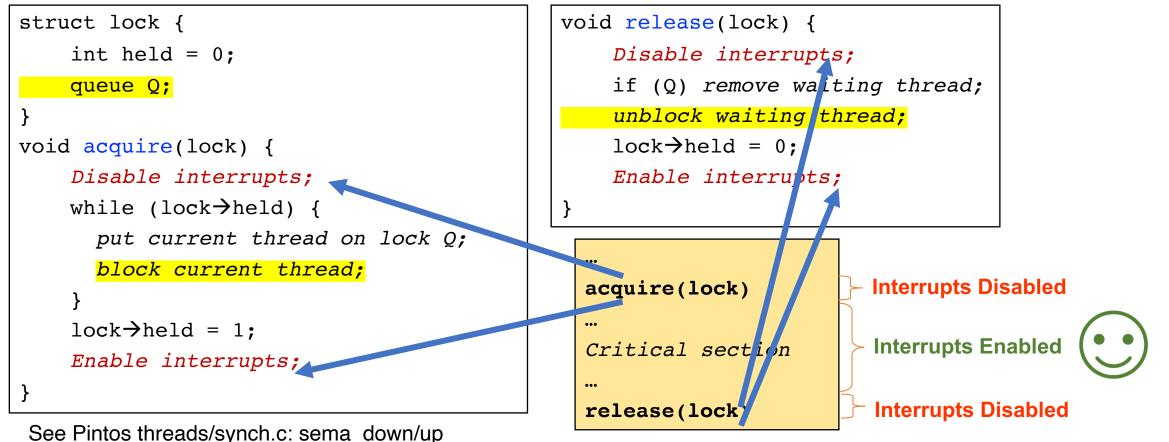
- Wasteful otherwise
- These primitives are "primitive" don't do anything besides mutual exclusion

## Need higher-level synchronization primitives that:

- Block waiters
- Leave interrupts enabled within the critical section
- All synchronization requires atomicity
- So we'll use our "atomic" locks as primitives to implement them

# Implementing Locks (4)

### Block waiters, interrupts enabled in critical sections



## Summary

- Why we need synchronizations
- Critical sections
- Simple algorithms to implement critical sections
- Locks
- Lock implementations



Read Chapters 30, 31