373 Project Overview F11



Picking a Project Idea: Think **BIG** to Start

Thinking Big: Segway Example



Problems

•Scale: To Big...Accommodates adults!


Power: Large Power Source and Actuators

Complex Control

Gyro Stabilized

High Center of Gravity

Simplified 373 Project



Solution

•Scale: Scale Down 1' High

Power: Low Power, Hobby Servo Actuators

•Simple Control

•"Tail" controls variable resistor

Low Center of Gravity

Types Of Projects: Music Air Guitar





Touch key matrix to emulate fret board of guitar. Fabricate with PC board.



Guitar Pick air action is modeled with 3 axis accelerometer.

Music created by sending MIDI codes to MIDI synthesizer.




Types Of Projects: Concept Auto Balancing Teeter Totter



Angle position controlled by propeller speed

Angle is maintained with feedback control.



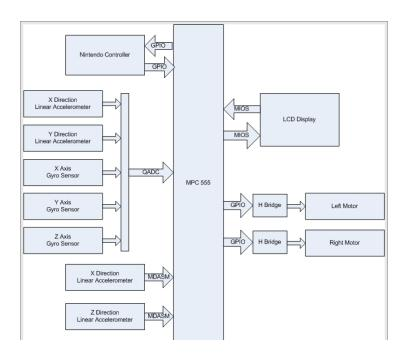
Construction by Knex



Infrared distance sensor to measure height

Types Of Projects: Robotic Knight Ryder

- Featured gyros and accelerometers for inertial guidance (really).
- Spoiler was added to maintain traction and stability at high speeds! (probably cosmetic).





Graphics display indicating heading and position



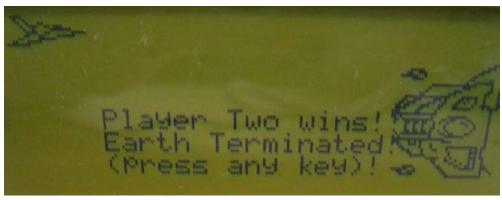
Types Of Projects: Gaming Space Invaders

Intense gaming in the 373 lab!




Classic game controllers: N64 and N8

Graphics display indicating the termination of Earth!



Types Of Projects: Measurement Radar



IR and Ultrasonic Sensor for Ranging

Servo provided angular sweep.



Advertisement

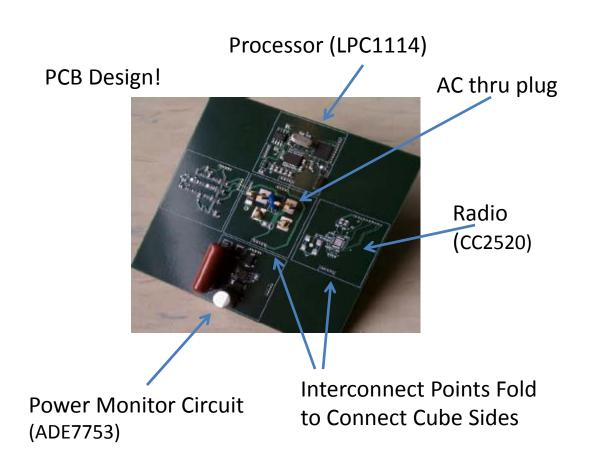


Reflections plotted as function of angle and distance

Types Of Projects: Research Wireless Power Monitoring

Objectives

- Contained in 1 cubic inch
- Wireless transmitting info to central monitor and control
- Low power
- Low cost (in quantity)



Idea Starting Points

- Review Past 373 Projects
 - http://www.eecs.umich.edu/courses/eecs373/Labs/Web/projects.html
 - Search YouTube 373 projects
 - Provides Sense of Scale
 - Use Typical Devices
 - Range of Applications
 - Many of these projects were not portable because of kit restrictions!
- Review Cornel Projects Web Site
 - http://instruct1.cit.cornell.edu/courses/ee476/FinalProjects/
 - Feedback control oriented, but lots of applications
 - More devices to consider
- Research Oriented Projects
 - Prof Dutta will provide a list soon
- YOU!
 - Have a big cup of coffee and dream
 - Pick something you want to do!!
 - Think about all the embedded applications around you
 - Consider variants
 - Consider improvements
 - Research the application (know something about it!)
 - Discuss your ideas with potential partners and friends
 - Discuss your ideas with 373 staff

Forming Groups

- Group sizes: 2-4
- Larger Groups
 - Advantages: Do more complex projects
 - Disadvantages: Challenging group management, unknown relationships
- Smaller Groups
 - Advantages: Group dynamic is simpler, task management, known relationship, etc
 - Disadvantages: Possibly limits project complexity
- Start with existing Lab Partner or form new groups

Project Advising

- Matt Smith
 - Next week
 - Probably Th and Fr, watch for announcement
 - During lab
- Prof Dutta
 - Ask during office hours
- Lab Staff
 - Ask during lab hours

Proposal

- Due: 11/9, Tu in Lecture
- Contents
 - List Group Members
 - Goal Statement: In general terms describe your application?
 - Functional Specification
 - List and Describe High Level Functions
 - High Level Functional Diagram
 - Preliminary Component List
- Proposal Reviews
 - Th and Fr the week proposal is due.
 - Look for announcement for review appointments.

Proposal Example

Goal Statement

For our project we intend to build a sound level meter. Sound level meters are used in applications ranging from environmental noise management to balancing sound systems in concert halls.

Our meter will approximate the Extech Model 407764. We will attempt emulate some the meter's basic functionality, but with out the same precision or reference accuracy.

The meter will have the following basic functions:

- Sound level measurement with A and C frequency weighting
- 2. Time weighting from 1 100 seconds
- 3. Linear and logarithmic display of sounds level
- 4. Manual (4 ranges) and auto ranging
- 5. Data logging for 1 hour
- 6. PC interface to hyper terminal for ASCII file time series file storage of data log.



Functional Description

Sound Measurement

- Microphone: Commercial sound meters use expensive microphones. We will use a simple audio mic that will not have the same sensitivity, but can be frequency compensated.
- Signal Conditioning: An audio amplifier will have to be provided to provide gain to the ADC.
- Signal Conditioning: An anti-aliasing filter will have to be provided to for audio frequencies. We will use an active filter.

Data Acquision

 The ACE will be setup to acquire data with 10 bit resolution and sample frequency of 40khz.

Frequency Measurement

An FFT over the audio range will be performed using SmartFusion FFT core.

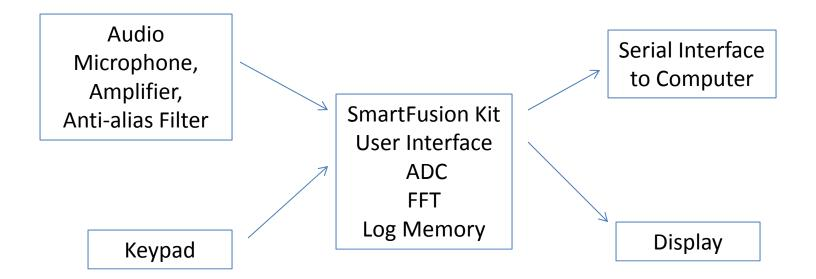
Display

 Display sound level digitally, simply analog meter graphic, measurement modes, etc.

Key Pad

User input: measurement modes, display options, etc

Functional Diagram



- Describe component
 - Simple audio microphone used for basic audio applications. Provides sufficient frequency response and sensitivity. Uni-directional for measurement application.
- Manufacture and Part Number
 - Audio-Technica ATR1100
 - Technical Reference: http://www.audiotechnica.com/cms/wired mics/f2f73c3430649b88/index.html
- Vendor (distributor) and vendor part number
 - zZounds, part number is manufacturer's number
- Vendor link
 - http://www.zzounds.com/item--AUTATR1100
- List Price: \$9.95
- Image: Consider a providing a screen shot. This can be useful during reviews.

Microphone

- Description: Simple audio microphone used for basic audio applications. Provides sufficient frequency response and sensitivity. Uni-directional for measurement application.
- Manufacture: Audio-Technica ATR1100
- http://www.audio-technica.com/cms/wired_mics/f2f73c3430649b88/index.html
- Supplier: zZounds, part number is manufacturer's number
- Supplier Link: http://www.zzounds.com/item--AUTATR1100
- List Price: \$9.95
- Image:



Miscellaneous Analog Components (lab supplies)

- Audio Amplifier: 2, LM741 or equivalent
- Bypass capacitors: 100uf
- Audio Coupling Capacitors: 1 uf
- Resistors: AssortedPotentiometer: 10k

- Display: Character Display with Key Pad interface and serial IO.
 - Description: 20x 4 Character display with character define capability for simple graphics. UART or I2C interface. Keypad input with controller.
 - Manufacture: Max Orbital LK204-25
 - Technical Reference: http://www.matrixorbital.ca/manuals/LK_series/LK204-25/LK204-25.pdf
 - Supplier: Digikey part number 635-1024-ND link
 - Supplier Link
 http://search.digikey.com/scripts/DkSearch/dksus.dll?Detail&name=6
 35-1024-ND
 - List price: \$69.95
 - Image

Keypad

- Description: 4x4 keypad membrane style (connects to display LK204-25)
- Manufacturer: NKK switches FMBN16BE
- Technical Reference:http://www.nkkswitches.com/media/pdf/membrane.pdf
- Supplier: Digikey
- Supplier Link
 http://search.digikey.com/scripts/DkSearch/dksus.dll?Detail&name=3
 60-2297-ND
- List Price: \$25
- Image



Enclosure

- Description: 7.3"x5.8"x3.0" ABS
- Manufacturer: JAMECO VALUEPRO 203-112F-1-R
- Technical Reference:
 http://www.jameco.com/Jameco/Products/ProdDS/141859.pdf
- Supplier: Jameco
- Supplier Link
 http://www.jameco.com/webapp/wcs/stores/servlet/Product_10001_100
 01_141859_-1?CID=PDF
- List Price: \$11.95
- Image

Batteries

- Standard 9 volt battery (lab supplies or optained iocally)
- 9 volt battery connector with connector leads
 - Vendor: Jameco A104-R or equivalent
 - http://www.jameco.com/webapp/wcs/stores/servlet/Product 10001 100
 01 11280 -1?CID=PDF
 - List Price \$0.39



Component Issues

- Check to see if there is stock!
 - Most vendors list available stock
- Check if there are inherent shipping delays
 - Overseas
 - Indirect Shipping
 - Small private supplier (ebay)
- What is the budget?
 - Relative price and long term use will determine affordability
- Consider lower cost alternatives
 - Reduced performance (range, precision, smaller display, smaller actuator, etc)
 - No controller (I2C interface vs analog)

Suppliers

- Digikey: Major electronic supply house
- Jameco: Many components but significantly cheaper then many vendors.
- Sparkfun: Great electronics hobby source
- Acroname: Robot hobby oriented. Lots of components
- Pololu: Electronic hobby oriented. Lots of sensors.
- Servo City: Lots of servos and actuators
- Images Scientific: Unusual sensors http://www.imagesco.com/
- There are lots of alternate suppliers. Search the web!!

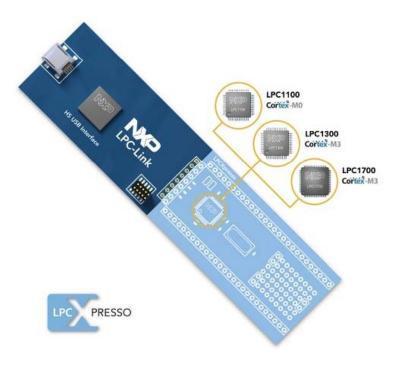
Alternate Kits: Cypress SoC

- CY8CKIT-014 PSoC® 5 FirstTouch™ Starter Kit
- Programmable system-on-chip design methodology and architecture.
- 32-bit ARM Cortex-M3 CPU core
- On board sensors
 - Accelerometer
 - Thermistor
 - Proximity Sensing
 - CapSense® touch-sensing interface,
 - 12-pin wireless module header
 - 28 general purpose I/O pins (GPIOs)
- Several available
- http://www.cypress.com/?rID=43674



Alternate Kits: LPCXpresso

- NXP's low-cost ARM based development platform
- Small foot print
- Break away development kit





Alternate Kits: LPCXpresso

Many kits varying in ARM processor and peripherals. See http://ics.nxp.com/lpcxpresso/

			DAC
⊕,	LPC1768		ARM Cortex-M3 microcontroller with 512KB flash, 64KB SRAM, 10/100 ethernet, USB 2.0 Host/Device/OTG, 2 CAN, I ² S, 12-bit ADC, 10-bit DAC <u>updated</u>
⊕,	LPC1769	Δ	ARM Cortex-M3 microcontroller with 512KB flash, 64KB SRAM, 10/100 ethernet, USB 2.0 Host/Device/OTG, 2 CAN, I ² S, 12-bit ADC, 10-bit DAC; 120MHz operation
₽ €,	LPC1772	Δ	ARM Cortex-M3 microcontroller with 64KB flash, 24KB SRAM, 2KB EEPROM, external memory controller, USB 2.0 Device, 2 CAN, 12-bit ADC, 10-bit DAC, I^2S new
₽ 🔍	LPC1774	Δ	ARM Cortex-M3 microcontroller with 128KB flash, 40KB SRAM, 2KB EEPROM, external memory controller, USB 2.0 Device, 2 CAN, 12-bit ADC, 10-bit DAC, I ² S new
₩ 🔍	LPC1776	Δ	ARM Cortex-M3 microcontroller with 256KB flash, 80KB SRAM, 4KB EEPROM, external memory controller, 10/100 ethernet, USB 2.0 Host/Device/OTG, 2 CAN, 12-bit ADC, 10-bit DAC, SD/MMC, I ² S new
₽ 🔍	LPC1777	Δ	ARM Cortex-M3 microcontroller with 512KB flash, 96KB SRAM, 4KB EEPROM, external memory controller, USB 2.0 Host/Device/OTG, 2 CAN, 12-bit ADC, 10-bit DAC, SD/MMC, I ² S new
₽ 🔍	LPC1778	Δ	ARM Cortex-M3 microcontroller with 512KB flash, 96KB SRAM, 4KB EEPROM, external memory controller, 10/100 ethernet, USB 2.0 Host/Device/OTG, 2 CAN, 12-bit ADC, 10-bit DAC, SD/MMC, I ² S new
₽	LPC1785	Δ	ARM Cortex-M3 microcontroller with 256KB flash, 80KB SRAM, 4KB EEPROM, external memory controller, LCD controller up to true color XGA, USB 2.0 Host/Device/OTG, 2 CAN, 12-bit ADC, 10-bit DAC, I ² S new
₩ 🔍	LPC1786	Δ	ARM Cortex-M3 microcontroller with 256KB flash, 80KB SRAM, 4KB EEPROM, external memory controller, LCD controller up to true color XGA, 10/100 ethernet, USB 2.0 Host/Device/OTG, 2 CAN, 12-bit ADC, 10-bit DAC, SD/MMC, I ² S new
₽ 🔍	LPC1787	Δ	ARM Cortex-M3 microcontroller with 512KB flash, 96KB SRAM, 4KB EEPROM, external memory controller, LCD controller up to true color XGA, USB 2.0 Host/Device/OTG, 2 CAN, 12-bit ADC, 10-bit DAC, SD/MMC, I ² S new
₽ •	LPC1788	Δ	ARM Cortex-M3 microcontroller with 512KB flash, 96KB SRAM, 4KB EEPROM, external memory controller, LCD controller up to true color XGA, 10/100 ethernet, USB 2.0 Host/Device/OTG, 2 CAN, 12-bit ADC, 10-bit DAC, SD/MMC, I ² S new

Alternate Kits: Others

- Should be ARM based
- Must be approved by staff

Device Survey

User Input



Actuators



Sensors



Displays



User Input: Keypad


- 4x4 key pad
- Supplier: ucontroller
- Interface: UART serial interface
 - http://www.ucontroller.com





User Input: Touch Screen

- Provides XY position
- Supplier: Sparkfun LCD-08977
- Interface: 2, Digital GPIO and 2, ADC channels



User Input: Resistive Touch


- Provides position along sensor (like iPOD)
- Supplier: Sparkfun SEN-09074
- Interface: ADC (sensor is variable resistor)
- Available in rotary and linear forms





User Input: Flex Sensors

- Change resistance as function of flex
- Interface: ADC
- Vendor: Spark fun or Images Scientific Instruments





User Input: Game Controllers

- Classic Nintendo 8 and 64

- Lab Stock
- Serial Interface
 - Custom serial interface with GPIO
 - N8 simple synchronous serial
 - N64 full duplex asynch serial



User Input: Joysticks

- Used for pointing
- Sparkfun provides many varieties
- Interface: variable resistance, ADC





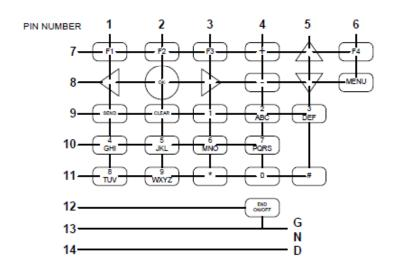


User Input: Other key pads

- Multi-general purpose keypad
- Sparkfun

RECTANGULAR BUTTONS 0.406" X 0.219"

- Require scanning matrix with many GPIO
- May require extra logic to handle matrix scanning




OVERALL KEYPAD DIMENSIONS: 1.848" X 3.721"

SCHEMATIC

User Input: Motion Sensing

- Accelerometers
- Sparkfun ADXL335
- Analog Voltage Interface (ADC)
- 3 axis +/-3G



User Input: Contact

From Sparfun

- Simple Push Buttons сом-00097
 - Interface: Digital IO



- Vibration SEN-09197
 - Interface: Provides voltage (piezo)



- Reflectance Sensor ROB-0945
 - Interface: Digital IO
- Pressure SEN-09375
 - Changes resistance with pressure



Actuators: DC Motors

Basic DC motors

- Hard to control and generally have poor torque at low speeds.
- Ok, for high rotation speeds
- Control with H-bridge and PWM

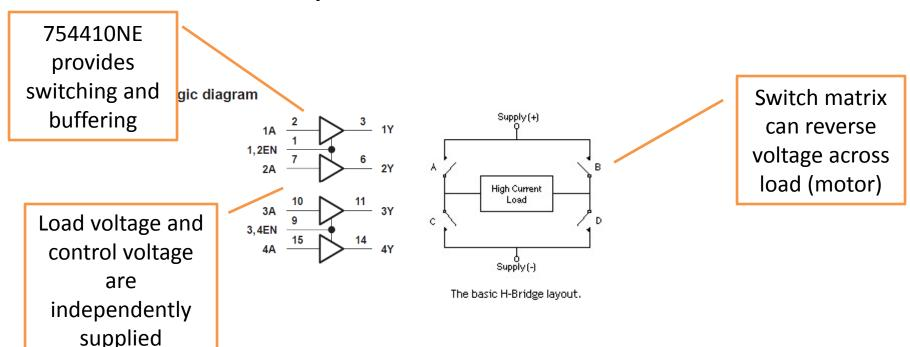


Gear Motors

- Use gear box for low speed control, but not very responsive.
- Control with H-bridge and PWM

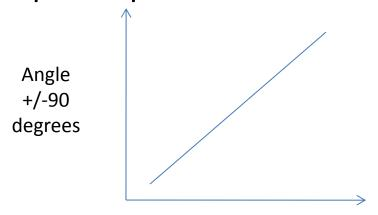
Actuators: Motor Control

- H bridges are common devices to buffer and reverse the direction of a DC motor.
- Common component is the SN754410NE



Actuators: Servos

- Angle adjust to +/- 90 degrees from center
- Available in continuous rotation models
- Interface: PWM via GPIO (easy)
- \$10 \$40

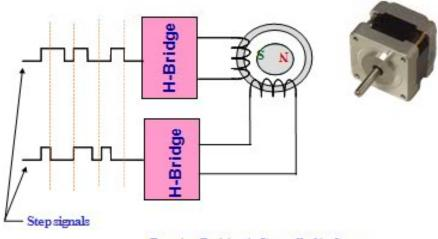


Pulse Width (0.8 - 1.5 ms typically)



Actuators: Stepper Motors

- Good angle control with continuous rotation
- Complex interface compared to servo
- Possible to use controller with current buffer
- \$25 \$50



Rotation Position is Controlled in Steps

Actuators: Linear


- Motor/gear box type
- Available in different torques, response and travel
- Voltage Control (PWM)
- Linear Feedback (potentiometer)
- ~\$100
- http://www.firgelli.com
- http://www.trossenrobotics.com




Actuators: Linear

- Gear racks with motors
- Supplier: Servo City





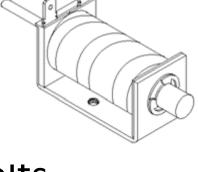
Or, lead screws with motors



Stepper Motor or Servo

Actuators: Linear

- Solenoids
- Short Travel
- Fast
- Power hungry! 0.5amp at 12voits
- Requires buffering and isolation
- Used for pneumatic and fluid valve





Robotic Chassis

- •"Roomba" style
- Great Maneuverability
- DC motor control with H Bridge
- Lots of room for components
- Powered by standard RC batteries





Displays: Character

- NEWHAVEN DISPLAY NHD-0216K3Z-FS(RGB)-FBW
- Serial interface: I2C, SPI or RS232
- 2 lines x 16 characters
- No bit map graphics
- \$24
- Supplier: Jameco



Displays: Character

- Matrix Orbital LK204-25
- 4x20 character display (no bit map graphics)
- 4 sets of eight custom characters
- Serial Interface: UART and I2C
- Keypad inteface
- \$70
- Supplier: Digikey
- Supplier: Jameco




Displays: Graphic

- Matrix Orbital GLK24064-25
- 240 x 64 pixel graphics display
- text display using built-in or user-supplied fonts
- adjustable contrast
- backlighting
- keypad interface
- RS-232 (UART) or I2C communications

Displays: Graphics Display with Embedded Controller

- 4D Systems uLCD 32pt-GFX-DS
- 3.2 inch with touchscreen
- Embedded graphics controller
- Serial Interface
- Sparkfun \$85
- Graphics developed with high level application software.
- http://www.4dsystems.com.au/prod.php?id=114



Displays

- See Sparkfun for many other displays
- Consider your application and
 - 1. Serial Interface for easy interface
 - 2. Size
 - 3. Character vs Graphic
 - 4. Power consumption
 - 5. Cost

Sensors: Environmental

- Temperature: Thermistor
 - Resistance varies with temperature
 - Sparkfun SEN-00250, \$2
- Temperature: LM34DS analog
 - +10 mv/degree F
 - Jameco, \$2.25
- Temperature: TI TMP102
 - SPI type interface
 - Sparkfun, \$6
 - 12-bit, 0.0625°C resolution
 - Accuracy: 0.5°C (-25°C to +85°C)







Sensors: Environmental

- Humidity
- Atmospheric Pressure
- Day Light
- Various Gases
 - Alcohol
 - CO2
 - LPG
 - Methane
- See Sparkfun or search web

Sensors: Motion

- 3 Axis Accelerometers
- MMA7260Q
 - Adjustable gains ±1.5, 2, 4, and 6g
 - Analog voltage output
 - Sparkfun \$20
- BMA180
 - $-\pm 1$ g, 1.5g, 2g, 3g, 4g, 8g and 16g
 - SPI and I2C models
 - Sparkfun \$30





Sensors: Motion

- Gyros: measure angular rate, degrees/sec
- Types
 - 1-3 axis
 - Sensitivity 30 300 degrees/sec
 - Analog and I2C interfaces

Alternate Gyro (not to scale)





Sensors: Distance (Proximity)

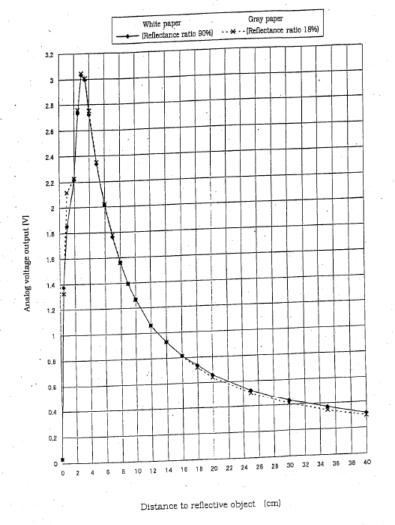
- Infrared Proximity Sensor
- Target must be reflective, but may be small
- Optimized for various sensing distances 3-150
- Analog interface (cm/volt)
- Sparkfun, Acroname





15-150 cm

3-40 cm

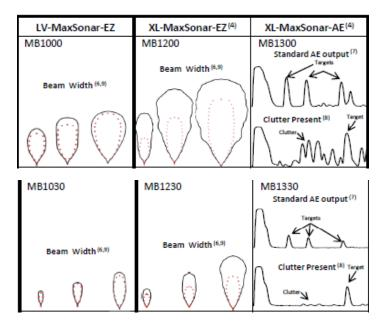


Must work in linear ~ linear region or compensate.

Sensors: Distance (Proximity)

- Ultrasonic Range Finder
- Linear and accurate 0 255 inches
- Interface: RS232 serial, analog or PWM
- Target size and range depends on specific models
- See selection guide
 - http://www.sparkfun.com/datasheets/Sensors/Proximity/Sensor_Selection_Guide.pdf

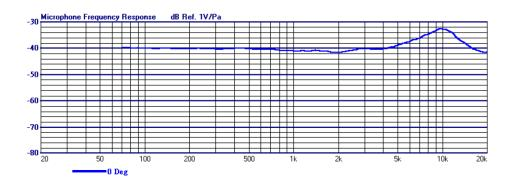
Different beam width trade off target and clutter sensitivity.

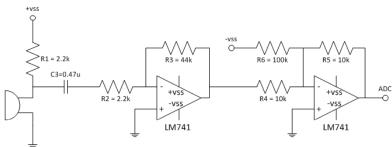




Sensors: Vibration and Sound

- Omni-Directional Electret Condenser Microphone Cartridges
 - inexpensive
 - easy to use
 - good frequency response

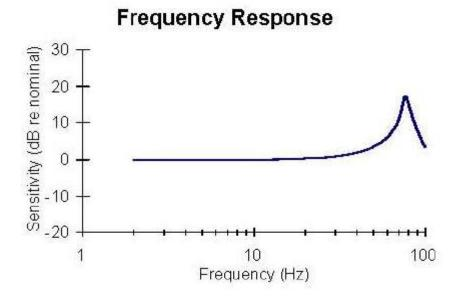




Sensors: Vibration and Sound

- Piezo Vibration Sensor
- Produce voltage in response to flex change
- Available in various sensitivities
- Low Frequency response





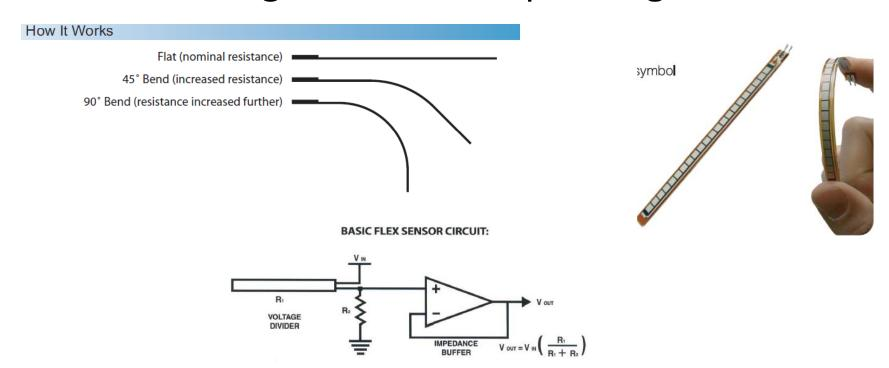


Mass, stiffness and mounting orientation varies for different apps.

- Pressure (ohms proportional pressure)
- Come in variety of geometries



- Flex (resistance proportional to bend)
- Used in original Nintendo power glove



- Air pressure
- Provide 5 volt supply



- Voltage proportional to pressure
- Jameco
- Variety of sensors

Measurable pressure range (kPa)	
0~-24.5	XFPN-03KPGV
0~-100	XFPN-100KPGV
0~25	XFPN-025KPG
0~50	XFPN-050KPG
0~100	XFPN-100KPG
0~200	XFPN-200KPG

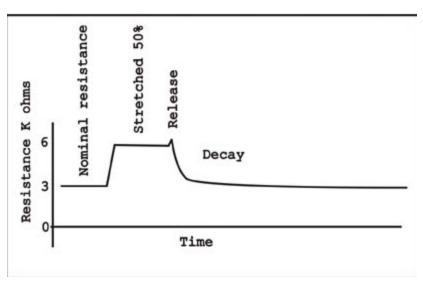
- IESP-12 force sensor
- resistance proportional force applied to the button
- Up to 4 Kg of force High resistance (>500K)
- Low resistance (~500 Ohms) at max loaa
- http://www.solarbotics.com/products/35170/



- Stretch
- Resistance proportional to stretch
- Available in bulk



http://www.imagesco.com



Sensors: General

- Consider your application
 - What range of sensing do I need?
 - What sensitivity?
 - What response?
 - What kind of repeatability?
- Characterize the sensor with standard lab equipment first.
- I.E. for a resistive style force sensor
 - Attach to ohm meter and apply various forces
- I.E. for an accelerometer
 - Provide power
 - Attach to oscilloscope on slow trace and observe response to different orientations in gravity

Project Schedule

- Week 10/23
 - 10/27 Project Overview
 - Finish Lab 5
- Week 10/30
 - Work on project ideas
 - Project Advising (probably Th and Fr afternoon, look for announcement)
- Week 11/6
 - Finish Lab 7
 - Tu 11/8 Proposal Due
 - Proposal reviews (probably Th and Fr afternoon, look for announcement)
 - Potentially start working with stock components (ie characterization of a sensor)
 - If you want to get started with a special order component, let me know early (during advising or in lab sometime)
- Week 11/13
 - Work on projects
 - Receive special order components
 - At a minimum, you should have stock components and should be starting.
 - Project support hours begin
- Week 11/20
 - Work on projects
- Week 11/27
 - Work on projects
- Week 12/4
 - Work on projects
- Week 12/11
 - Tu, 12/13 last day of classes
 - Work on projects
 - Provide poster design for printing early in week. Details will be announced.
 - Staff support will be limited, especially later in the week.
- Week 12/18
 - Project evaluation and exhibit in CSE atrium on final exam day.
 - According to the Office of the Registrar, this is Tu, 11/20 4-6p. The exhibit will probably be early afternoon.

Last, but Not Least Safety Restrictions

- Safety methods must be implemented and approved for the following items:
 - High Speed Spinning Devices: containment
 - Water, Pop, Food: containment, non-toxic fabrication
 - **Projectiles:** containment, soft materials, low velocity
 - Heat: isolated, insulated and non-combustible levels
 - High voltage: consult staff for isolation methods
 - Lasers: shielding or containment
 - Not Sure: ask us

Questions?

