Structure From Motion

EECS 442 – David Fouhey Fall 2019, University of Michigan

http://web.eecs.umich.edu/~fouhey/teaching/EECS442_F19/

Structure-from-Motion Revisited

Johannes L. Schönberger, Jan-Michael Frahm

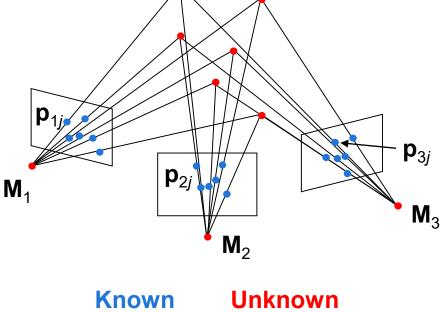
CVPR 2016

Code available at: <u>https://github.com/colmap/colmap</u>

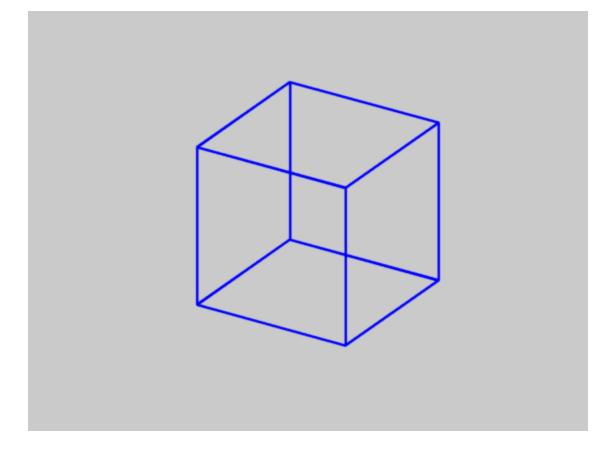
Structure from motion

Have: 2D points \mathbf{p}_{ij} seen in m images Assume: points generated from n fixed 3D points \mathbf{X}_j and cameras M_i or $p_{ij} \equiv M_i X_j$ Want: Cameras M_i , points X_i

(Remember) $M_i \equiv K_i[R_i, t_i]$ $\lambda p_{ij} = M_i X_j, \lambda \neq 0$



Is SFM always uniquely solvable?



Necker cube

Source: N. Snavely

Structure from motion ambiguities Let's first find one easy ambiguity

$$\begin{array}{l} p_{ij} \equiv M_i \ X_j \\ 3x1 \quad 3x4 \ 4x1 \end{array}$$



MOVIECLIPS.com

Zoolander, 2001

Structure from motion ambiguities

Let's first find one easy ambiguity

 $\boldsymbol{p}_{ij} \equiv \boldsymbol{M}_i \boldsymbol{X}_j$

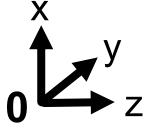
Can pick any arbitrary scaling factor k and adjust the cameras and points

$$\boldsymbol{p}_{ij} \equiv \boldsymbol{M}_i \boldsymbol{k}^{-1} \boldsymbol{k} \boldsymbol{X}_j$$

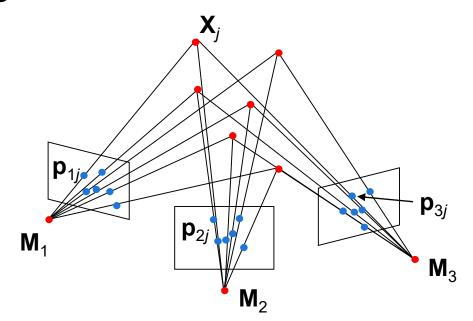
(Can usually be fixed in practice: just need a number, obtainable from heights of known objects or an IMU)

Structure from motion ambiguity

Does this diagram change meaning if I use this coordinate system?



Versus this coordinate system?



Coordinate system irrelevant! So global **R,t** also ambiguous Structure from motion ambiguities

Not just limited to scale. Given:

 $\boldsymbol{p}_{ij} \equiv \boldsymbol{M}_i \boldsymbol{X}_j$

Can insert any global transform H $p_{ij} \equiv M_i X_j = M_i H^{-1} H X_j$

H is a 3D homography / perspective transform / projective transform

Similarity/Affine/Perspective

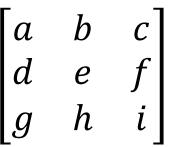




Perspective



Lines





+Parallelism

$$\begin{bmatrix} a & b & c \\ d & e & f \\ 0 & 0 & 1 \end{bmatrix}$$





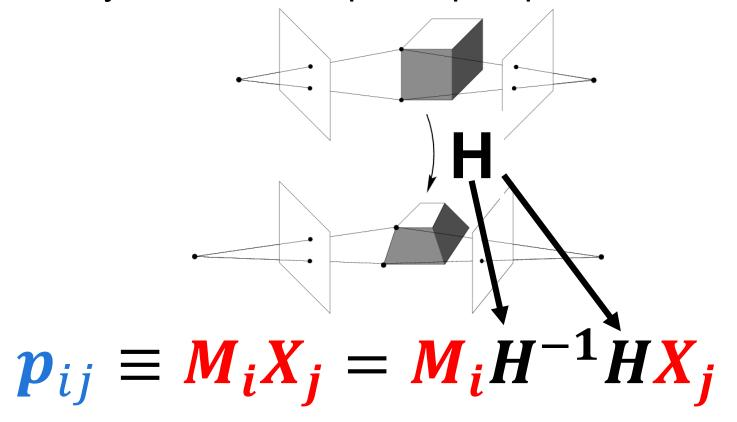
+Angles

[s R	t]
L 0	1

3D: same idea, different dimensions

Projective ambiguity

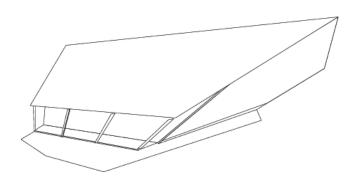
With no constraints on cameras matrices and scene, can only reconstruct up to a perspective ambiguity

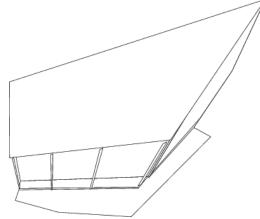


Projective ambiguity





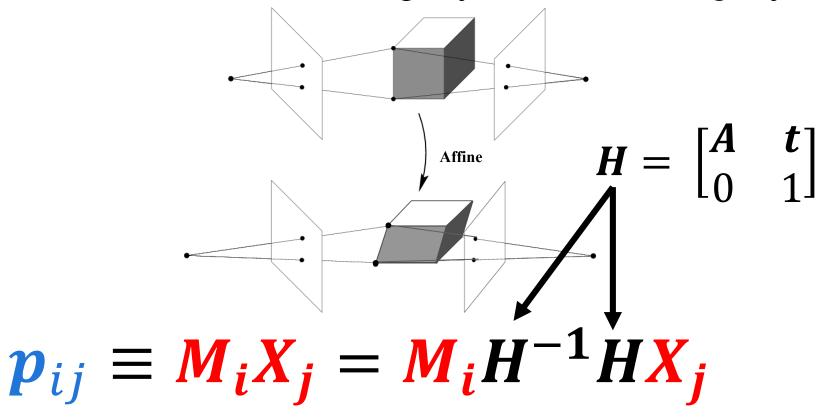




Slide credit: S. Lazebnik

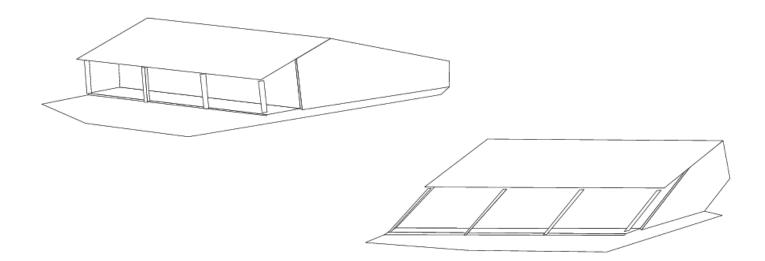
Affine ambiguity

If we have constraints in the form of what lines are parallel, can reduce ambiguity to *affine ambiguity*.



Affine ambiguity

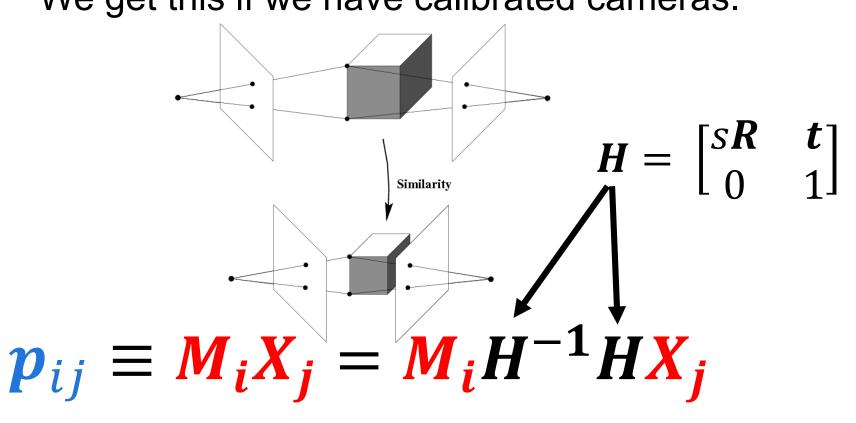




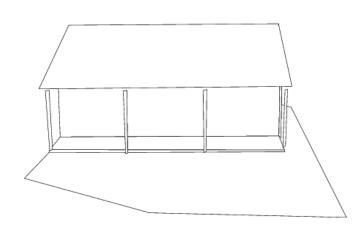
Slide credit: S. Lazebnik

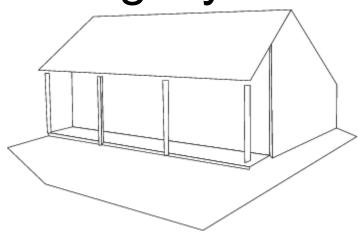
Similarity ambiguity


If we have orthogonality constraints, get up to similarity transform. *Really the best we can do.* We get this if we have calibrated cameras.



Similarity ambiguity








Slide credit: S. Lazebnik

Affine structure from motion

We'll do the math with affine / weak perspective cameras (math is much easier)

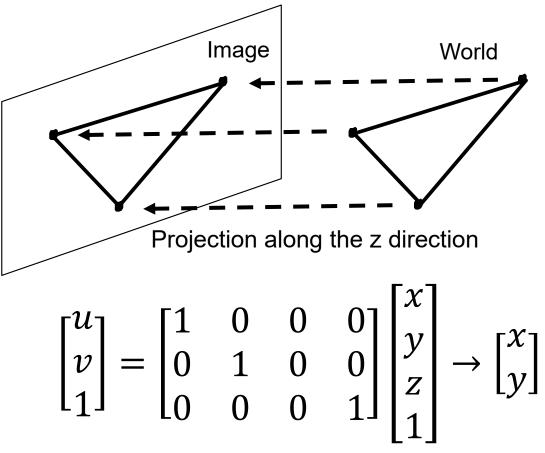






Weak Perspective

Recall: orthographic projection Orthographic camera: things infinitely far away but you have an amazing camera



Field of view and focal length



wide-angle

standard

telephoto

Slide Credit: F. Durand

Affine Camera

$$M = \begin{bmatrix} A_{2D} & t_{2D} \\ 0 & 1 \end{bmatrix} \begin{bmatrix} 1 & 0 & 0 & 0 \\ 0 & 1 & 0 & 0 \\ 0 & 0 & 0 & 1 \end{bmatrix} \begin{bmatrix} A_{3D} & t_{3D} \\ 0 & 1 \end{bmatrix}$$

 3x3 Matrix
 3x4 Ortho.
 4x4 Matrix

 Affine 2D
 Proj
 Affine 3D

Tedious math...

$$\boldsymbol{M} = \begin{bmatrix} a_{11} & a_{12} & a_{13} & b_1 \\ a_{21} & a_{22} & a_{23} & b_2 \\ 0 & 0 & 0 & 1 \end{bmatrix}$$

Affine CameraSo what? Who cares?Examine the projection
$$\begin{bmatrix} u \\ v \\ 1 \end{bmatrix} \equiv \begin{bmatrix} a_{11} & a_{12} & a_{13} & b_1 \\ a_{21} & a_{22} & a_{23} & b_2 \\ 0 & 0 & 0 & 1 \end{bmatrix} \begin{bmatrix} X \\ Y \\ Z \\ 1 \end{bmatrix}$$

Projection becomes linear mapping + translation and doesn't involve homogeneous coordinates!

$$\begin{bmatrix} u \\ v \end{bmatrix} \equiv \begin{bmatrix} a_{11} & a_{12} & a_{13} \\ a_{21} & a_{22} & a_{23} \end{bmatrix} \begin{bmatrix} X \\ Y \\ Z \end{bmatrix} + \begin{bmatrix} b_1 \\ b_2 \end{bmatrix}$$

b is projection of origin. Can anyone see why?

Affine structure from motionGeneral structure
from motion: $p_{ij} \equiv M_i X_j$
 $_{3x1} = M_i X_j$
 $_{3x4} = 4x1$ Assume M is affine
camera: $p_{ij} = A_i X_j + b_i$
 $_{2x1} = 2x3 = 3x1 = 2x1$

mn 2D points, m cameras, n 3D points up to arbitrary 3D affine (12 DOF)

> Need: $2mn \ge 8m + 3n - 12$ $(m = 2): n \ge 4$ (for all m!)

One simplifying trick

 $\boldsymbol{p}_{ij} = \begin{vmatrix} \boldsymbol{A}_i \boldsymbol{X}_j + \boldsymbol{b}_i \end{vmatrix} \quad \text{Subtract off the average 2D point}$ $\widehat{\boldsymbol{p}_{ij}} = \boldsymbol{p}_{ij} - \frac{1}{n} \sum_{k=1}^n \boldsymbol{p}_{ik} = \begin{vmatrix} \boldsymbol{A}_i \boldsymbol{X}_j + \boldsymbol{b}_i \end{vmatrix} - \frac{1}{n} \sum_{k=1}^n \begin{vmatrix} \boldsymbol{A}_i \boldsymbol{X}_k + \boldsymbol{b}_i \end{vmatrix}$

Gather terms involving A_i, push out b_i

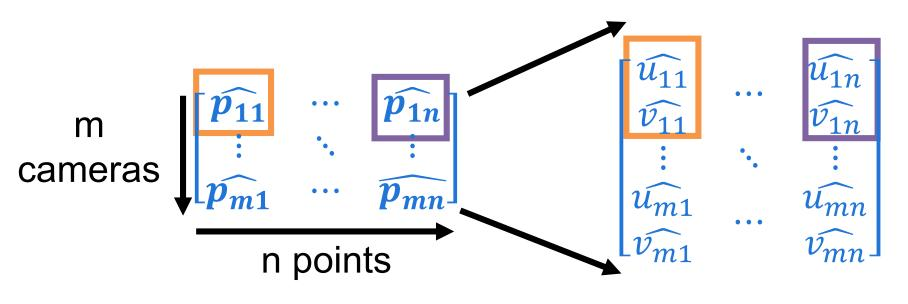
$$\widehat{p_{ij}} = A_i \left(X_j - \frac{1}{n} \sum_{k=1}^n X_k \right) + b_i - \frac{1}{n} \sum_{k=1}^n b_i^{0}$$

Set origin to mean of 3D points
$$\widehat{p_{ij}} = A_i X_j$$

Can do this entirely in terms of A!

Affine structure from motion

First, make data measurement matrix consisting of all the points stacked together

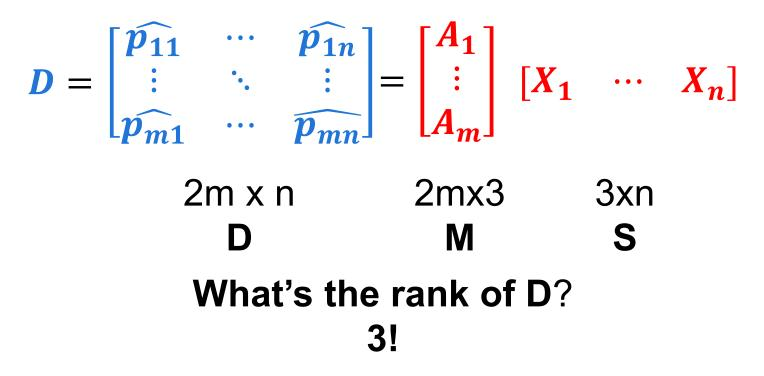


How big is this matrix?

C. Tomasi and T. Kanade. <u>Shape and motion from image streams under orthography:</u> <u>A factorization method.</u> *IJCV*, 9(2):137-154, November 1992.

Affine structure from motion

Then, write all the equations in one in terms of product of cameras and points.



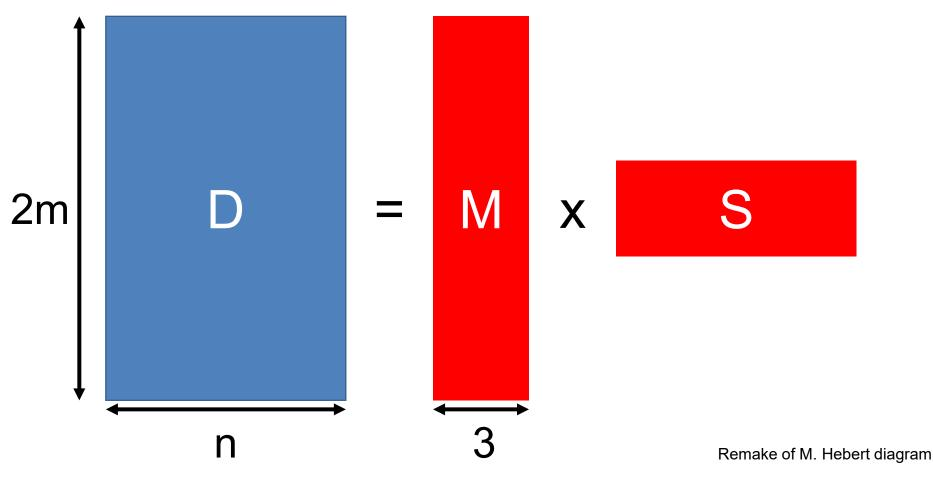
C. Tomasi and T. Kanade. <u>Shape and motion from image streams under orthography:</u> <u>A factorization method.</u> *IJCV*, 9(2):137-154, November 1992.

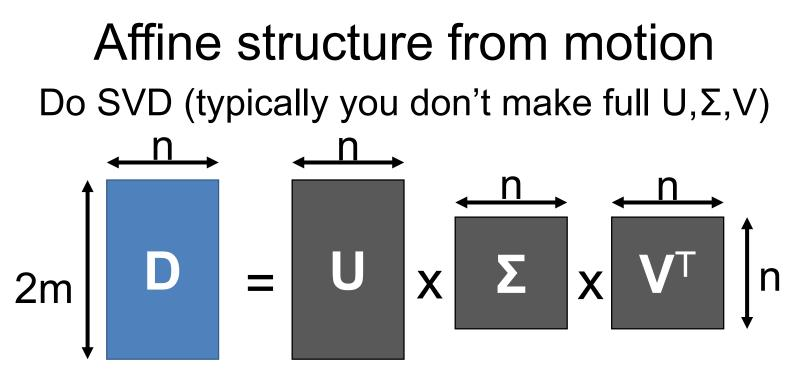
Making Matrices Rank Deficient

Repeat of epipolar geometry class, but important enough to see twice. Given matrix **M**:

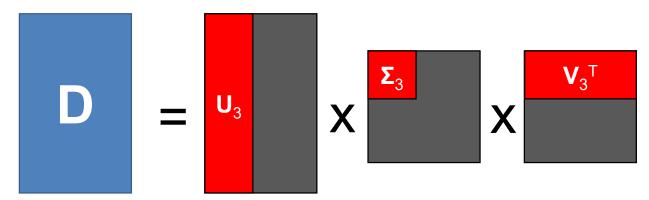
 $M \rightarrow U\Sigma V^{T} \qquad \begin{array}{c} U_{m \times m}, V_{n \times n} & \text{rotation matrices} \\ \Sigma_{m \times n} & \text{diagonal scaling matrix} \\ & & & \\ & &$ squares) subject to rank(\widehat{M}) \leq k

Affine structure from motion We'd like to take the measurements and convert them into **M**, **S**





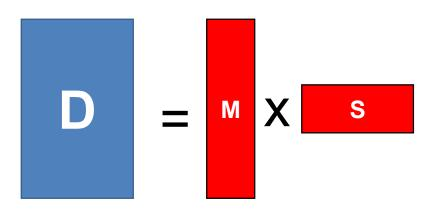
Truncate to top 3 singular values



Affine structure from motion Nearly there apart from this annoying Σ_3 .

$$D = U_3 \times \Sigma_3 \times V_3^{\mathsf{T}}$$

One solution (split Σ_3 in two): $D = U_3 \Sigma_3^{1/2} \Sigma_3^{1/2} V_3^T$



But remember that we can put **HH**⁻¹ in the middle

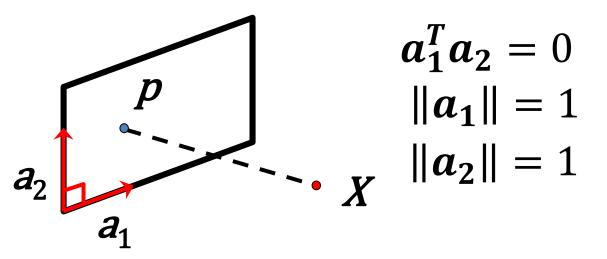
S

M

Remake of M. Hebert diagram


Eliminating the affine ambiguity

Rows **a**_i of **A**_i give axes of camera. Can multiply each projection **A**_i with **C** to make **A**_i**C** that satisfies:



Gives 3 equations per camera, can set **A_iC** to new camera, and **C**⁻¹**S** to new points. In general, a recipe for eliminating ambiguities


Reconstruction results



C. Tomasi and T. Kanade, <u>Shape and motion from image streams under orthography:</u> <u>A factorization method</u>, IJCV 1992

Dealing with missing data

So far, assume we can see all points in all views In reality, measurement matrix typically looks like this:



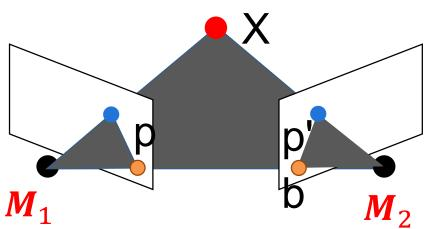
Possible solution: find dense blocks, solve in block, fuse. In general, finding these dense blocks is NP-complete

But cameras aren't affine! Want: m cameras M_i , n 3D points X_j Given: mn 2D points p_{ij} $p_{ij} \equiv M_i X_j = M_i H^{-1} H X_j$

When is this Possible? Want: m cameras M_i, n 3D points X_i Given: mn 2D points p_{ii} $p_{ij} \equiv M_i X_j = M_i H^{-1} H X_j$ 3D point (3) 2D 4x4 homography 3x4 camera point (2) (15) **why?** matrix (11) why? Need $2mn \ge 11m + 3n - 15$ $(m = 2): n \ge 7$ (m = 3): $n \ge 6$ (doesn't get better after) (m=1): n ≤ 4

Two Camera Case

For two cameras, we need 7 points. Hmm. What else (in theory) requires 7 points?



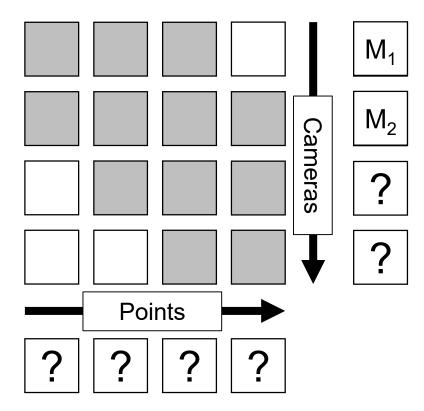
Compute fundamental matrix **F** and epipole **b** s.t. $\mathbf{F}^{\mathsf{T}}\mathbf{b} = 0$. Then:

$$\boldsymbol{M}_{1} = [\boldsymbol{I}, \boldsymbol{0}]$$
$$\boldsymbol{M}_{2} = [-[\boldsymbol{b}_{x}]\boldsymbol{F}, \boldsymbol{b}]$$

Remember: this is up to a projective ambiguity!

Incremental SFM

Key idea: incrementally add cameras, points

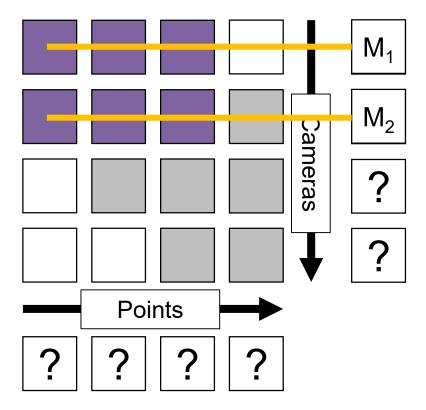


Remake of S. Lazebnik material

Note: numbers of points aren't to scale.

Key idea: incrementally add cameras, points

1. Initialize motion M_i = [R_i , t_i] with fundamental matrix

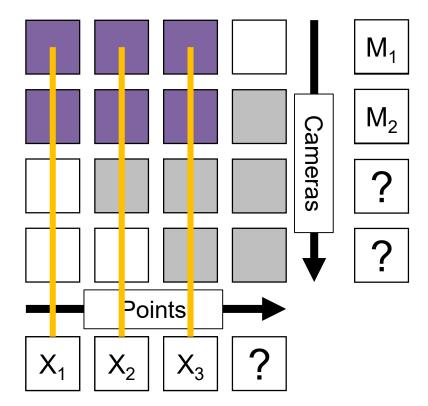


Remake of S. Lazebnik material

Key idea: incrementally add cameras, points

- Initialize motion M_i
 = [R_i,t_i] with fundamental matrix
- 2. Initialize structure X_j with triangulation

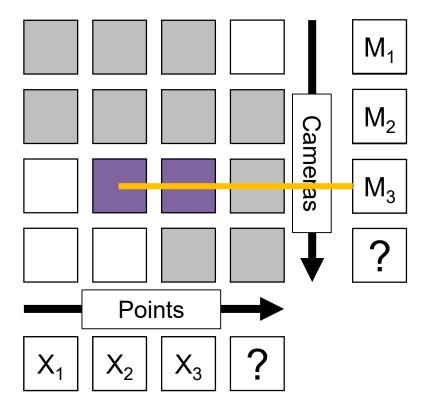
How could we add another camera?



Remake of S. Lazebnik material

Key idea: incrementally add cameras, points

 Solve for camera matrix using visible, known points using calibration

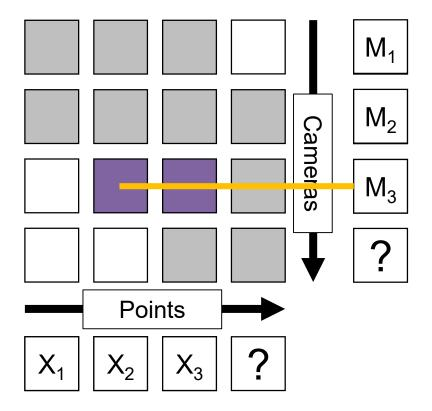


Remake of S. Lazebnik material

Key idea: incrementally add cameras, points

 Solve for camera matrix using visible, known points using calibration

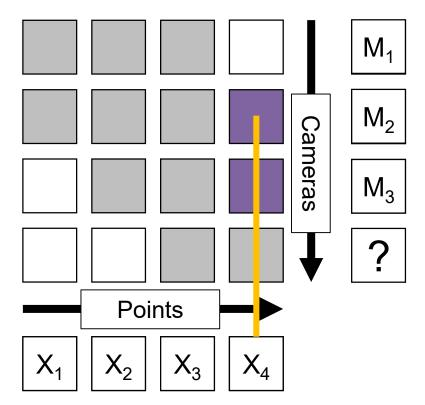
Now we can see the fourth point in two cameras.



Remake of S. Lazebnik material

Key idea: incrementally add cameras, points

- Solve for camera matrix using visible, known points using calibration
- Solve for 3D coordinates of newly visible points using triangulation

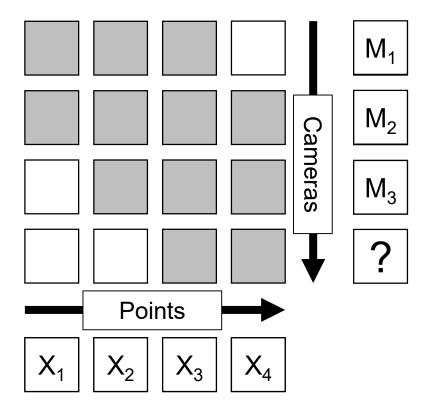


Remake of S. Lazebnik material

Key idea: incrementally add cameras, points

Big problem: don't ever jointly consider all the 3D points and camera.

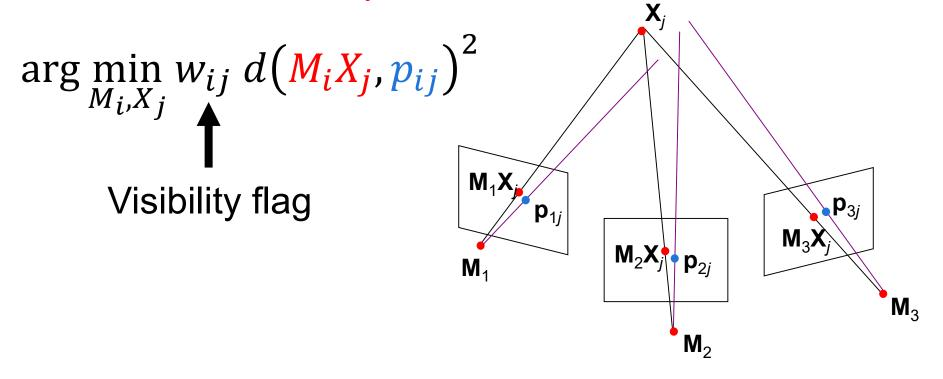
Leads to final step, called bundle adjustment.



Remake of S. Lazebnik material

Bundle Adjustment

Do non-linear minimization over cameras M_i , points X_j to minimize distance between observed points p_{ij} and projections $M_i X_i$ when they're visible.



Devil is in the details

High-level idea: $\arg\min_{M_i,X_j} w_{ij} d(M_iX_j,p_{ij})^2$

In practice:

- Have to initialize reasonably well
- Should minimize over K,R,t directly
- Problem is very sparse: w_{ii} almost always zero
- Need to integrate uncertainty information
- Probably want to use a system written by experts

Representative SFM pipeline



N. Snavely, S. Seitz, and R. Szeliski, <u>Photo tourism: Exploring photo collections in 3D</u>, SIGGRAPH 2006. <u>http://phototour.cs.washington.edu/</u>

Feature detection

Detect SIFT features



Feature detection

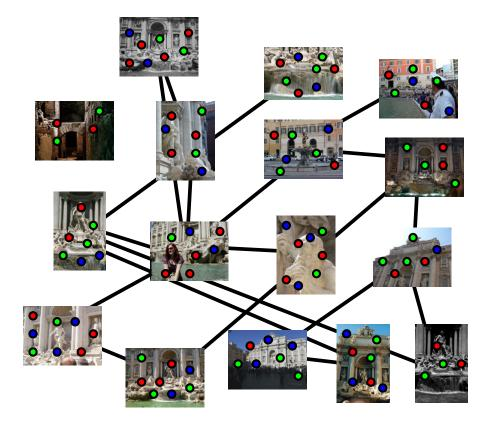
Detect SIFT features



Source: N. Snavely

Feature matching

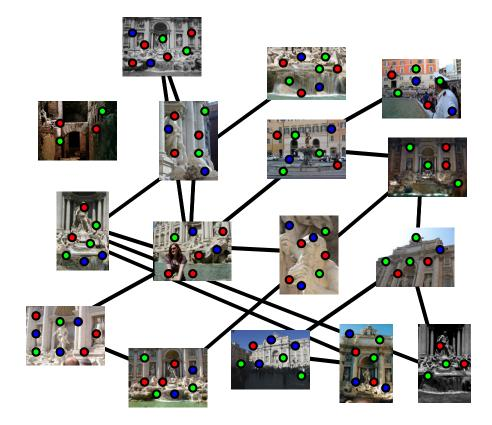
Match features between each pair of images



Source: N. Snavely

Feature matching

Use RANSAC to estimate fundamental matrix between each pair



Feature matching Use RANSAC to estimate fundamental matrix between each pair



Feature matching

Use RANSAC to estimate fundamental matrix between each pair





Image connectivity graph



(graph layout produced using the Graphviz toolkit: http://www.graphviz.org/)

Source: N. Snavely

In practice

- Pick a pair of images with lots of inliers (and preferably, good EXIF data)
 - Initialize intrinsic parameters (focal length, principal point) from EXIF
 - Estimate extrinsic parameters (R and t) Use triangulation to initialize model points
- While remaining images exist
 - Find an image with many feature matches with images in the model
 - Run RANSAC on feature matches to register new image to model
 - Triangulate new points
 - Perform bundle adjustment to re-optimize everything

The devil is in the details

- Degenerate configurations (homographies)
- Eliminating outliers
- Repetition and symmetry





Slide Credit: S. Lazebnik

The devil is in the details

- Degenerate configurations (homographies)
- Eliminating outliers
- Repetition and symmetry
- Multiple connected components