# Exponentially Stabilizing Continuous-Time Controllers for Periodic Orbits of Hybrid Systems: Application to Bipedal Locomotion with Ground Height Variations

The International Journal of Robotics
Research
000(00):—

©The Author(s) 2010
Reprints and permission:
sagepub.co.uk/journalsPermissions.nav
DOI:doi number
http://mms.sagepub.com

# Kaveh Akbari Hamed<sup>1</sup>\*, Brian G. Buss<sup>2</sup>, and Jessy W. Grizzle<sup>2</sup>

<sup>1</sup>Department of Mechanical Engineering, San Diego State University, San Diego, CA, USA
<sup>2</sup>Department of Electrical Engineering and Computer Science, University Michigan, Ann Arbor, MI, USA

#### Abstract

This paper presents a systematic approach for the design of continuous-time controllers to robustly and exponentially stabilize periodic orbits of hybrid dynamical systems arising from bipedal walking. A parameterized family of continuous-time controllers is assumed so that (1) a periodic orbit is induced for the hybrid system, and (2) the orbit is invariant under the choice of controller parameters. Properties of the Poincaré map and its first- and second-order derivatives are used to translate the problem of exponential stabilization of the periodic orbit into a set of Bilinear Matrix Inequalities (BMIs). A BMI optimization problem is then set up to tune the parameters of the continuous-time controller so that the Jacobian of the Poincaré map has its eigenvalues in the unit circle. It is also shown how robustness against uncertainty in the switching condition of the hybrid system can be incorporated into the design problem. The power of this approach is illustrated by finding robust and stabilizing continuous-time feedback laws for walking gaits of two underactuated 3D bipedal robots.

Keywords

Nonlinear Control, Hybrid Systems, Underactuation, Bipedal Walking, Orbital Stability

#### 1. Introduction

This paper addresses the problem of designing continuous-time controllers to robustly and exponentially stabilize periodic orbits of hybrid dynamical systems. Hybrid systems exhibit characteristics of both continuous-time and discrete-time dynamical systems and are used to model a large range of processes (Bainov and Simeonov, 1989; Ye et al., 1998; Haddad et al., 2006; Goebel et al., 2012) including power systems (Hiskens and Pai, 2000a) and mechanical systems subject to impacts (Grizzle et al., 2001; Westervelt et al., 2007; Ames et al., 2009, 2007; Spong and Bullo, 2005; Manchester et al., 2011; Gregg et al., 2012; Gregg and Spong, 2008; Holm et al., 2007; Dai and Tedrake, 2012; Tedrake et al., 2004;

<sup>\*</sup>Corresponding author; e-mail: kakbarihamed@mail.sdsu.edu

Akbari Hamed et al., 2012; Chevallereau et al., 2009; Sreenath et al., 2013; Grizzle et al., 2014; Hurmuzlu and Marghitu, 1994; Martin and Schmiedeler, 2014). Our motivation is to design robust stabilizing continuous-time controllers for 3D bipedal robots with high degrees of underactuation, but the results we present apply to non-hybrid as well as hybrid systems (Arnold, 1996; Haddad and Chellaboina, 2008; Parker and Chua, 1989).

The most basic tool to investigate the stability of hybrid periodic orbits is the method of Poincaré sections (Arnold, 1996; Parker and Chua, 1989; Haddad and Chellaboina, 2008; Haddad et al., 2006; Grizzle et al., 2001). In this approach, the evolution of the system on the Poincaré section, a hypersurface transversal to the periodic orbit, is described by a discrete-time system referred to as the Poincaré return map. In general, there is no closed-form expression for the Poincaré map, and this complicates the design of continuous-time controllers. Hence, stabilization of periodic orbits for hybrid systems is often achieved with multi-level feedback control architectures, in which continuous-time feedback laws are employed at the lower levels of the control scheme to create the periodic orbit. As the lower-level controllers may not ensure exponential stability of the orbit, a set of adjustable parameters is introduced to the continuous-time controllers. These parameters are then updated by higher-level event-based controllers when state trajectories cross the Poincaré section (Grizzle (2006); Chevallereau et al. (2009); Gregg et al. (2012); Ramezani et al. (2013); Akbari Hamed and Grizzle (2014); Sreenath et al. (2013); Raibert (1986); Buehler et al. (1994); Carver et al. (2009); Ankarali and Saranli (2011); Remy (2011); Seipel and Holmes (2007); Seyfarth et al. (2003)). The event-based controllers are designed to render the Jacobian of the Poincaré map around the fixed point a Hurwitz matrix. This control strategy has a long history in robotics, biomechanics, control, and applied math.

One drawback of achieving stability via event-based controllers is the potentially large delay between the occurrence of a disturbance and the event-based control effort. Alternative approaches attempt to achieve stability at the first level. Chevallereau et al. (2009) made use of a nonlinear optimization problem to minimize the spectral radius of the Jacobian of the Poincaré map for simultaneous design of periodic orbits and continuous-time controllers. Diehl et al. (2009) introduced a smoothed version of the spectral radius and a nonlinear optimization problem to generate maximally stable periodic orbits. This approach was employed to design parameters and optimal control inputs of a fully actuated bipedal robot with 2 degrees of freedom (DOF). Both methods require recomputation of the Jacobian matrix at each iteration of the optimization. For mechanical systems with many degrees of freedom and underactuation (such as the 3D bipedal robot ATRIAS (Ramezani et al., 2013), which has 13 DOF and 6 actuators), the cost of numerically computing the Poincaré map and its Jacobian makes these methods impractical. Other approaches make use of the moving Poincaré section analysis and transverse linearization techniques to design model-based and time (phase) varying LQR controllers for asymptotic stability of periodic orbits (Shiriaev et al., 2010; Manchester et al., 2011). These approaches have not been extensively evaluated on legged robots. Chevallereau et al. (2009) also made use of "physical intuition" in designing stabilizing continuous-time controllers based on the virtual constraints approach (Grizzle et al., 2001; Westervelt et al., 2007; Freidovich et al., 2009; Ames, 2014; Gregg et al., 2014; Maggiore and Consolini, 2013; Shiriaev et al., 2004) for walking of a 3D bipedal robot. However, for ATRIAS, another 3D bipedal robot with series elastic actuators, the same physical intuition did not work (Ramezani et al., 2013). This underlines the unreliability of non systematic approaches for designing stabilizing controllers.

The contribution of this paper is to present a systematic method based on sensitivity analysis and bilinear matrix inequalities (BMIs) to design continuous-time controllers that provide robust exponential stability of a given periodic orbit without relying on event-based controllers. A condition requiring that a sum of matrices be positive definite is called a matrix inequality. When the sum of matrices has an affine parameterization, such as

$$LMI(x) := A_0 + \sum_{i=1}^{n} A_i x_i > 0,$$

it is called a Linear Matrix Inequality (LMI). When the sum is expressed as

$$BMI(x,y) := A_0 + \sum_{i=1}^n A_i x_i + \sum_{j=1}^m B_j y_j + \sum_{i=1}^n \sum_{j=1}^m C_{ij} x_i y_j > 0,$$

it is called a BMI. Many problems in control, such as control structure selection, robust controller analysis and design, can be written in terms of LMIs and BMIs (VanAntwerp and Braatz, 2000; Toker and Ozbay, 1995). Our approach assumes that a family of parameterized continuous-time controllers has been designed so that (1) the periodic orbit is an integral curve of the closed-loop system and (2) the orbit is invariant under the choice of parameters in the controllers. By investigating the properties of the Poincaré map and its first- and second-order derivatives, a sensitivity analysis is presented. On the basis of the sensitivity analysis, the problems of robust and exponential stability are translated into a set of BMIs. A BMI optimization problem is then set up to tune the parameters of the continuous-time controllers. Finally, this approach is illustrated to design continuous-time controllers for two underactuated 3D bipedal robots with 8 and 13 DOF, respectively.

Hobbelen and Wisse (2007) introduced the gait sensitivity norm for the study of disturbance rejection in limit-cycle walkers. They calculated the Jacobian matrices on the Poincaré section based on typical perturbation analysis. In particular, for all initial conditions and disturbances, the approach runs the full-state model to calculate the Jacobian matrices. Their approach was demonstrated on a 2 DOF bipedal robot. The current paper provides additional results. First, a more systematic numerical approach is given to calculate the relevant Jacobian matrices. In particular, we relate the sensitivity matrices on the Poincaré section to the nonlinear model using the variational equation (Parker and Chua, 1989, Appendix D). Second, we present a closed-form expression to calculate the sensitivity with respect to the ground height changes. Finally, in regards to feedback design, a systematic approach based on BMIs is presented to reduce the sensitivity of a bipedal robot to step-down or step-up disturbances.

Some of the results in this paper (namely, those illustrating exponential stabilization of periodic orbits for the 8 DOF bipedal robot) were already presented without mathematical proof in (Akbari Hamed et al., 2014). This paper extends the analysis to a broader class of systems and illustrates how to simultaneously optimize the continuous-time controller for robustness and exponential stability. In particular, motivated by the problem of stable walking on uneven ground, the sensitivity analysis is extended to model robustness of the orbit against uncertainty in the switching condition of the hybrid system. Furthermore, the approach is extended to hybrid systems with multiple continuous-time phases. Proofs of the key theorems are provided. Finally, the paper extends the earlier results for full-state stability as well as stability modulo yaw for 3D bipedal robots.

This paper is organized as follows. Section 2 presents the formal definitions related to hybrid systems and the Poincaré map. Required conditions on the periodic orbit and family of parameterized continuous-time controllers are presented to set up the sensitivity analysis. Two families of continuous-time controllers satisfying the required conditions are presented. Section 3 presents the BMI conditions to formulate an optimization problem to guarantee exponential stability. Section 4 extends the sensitivity analysis to form the modified BMI optimization problem for robust stability. Section 5 presents effective numerical approaches for the sensitivity analysis. Section 6 extends the analytical results to the hybrid models of bipedal walking and illustrates the method to design robust and stabilizing continuous-time controllers for two underactuated bipedal robots. Section 7 contains concluding remarks.

# 2. Sensitivity Analysis for Stabilization of Hybrid Periodic Orbits

The objective of this section is to present the sensitivity analysis for exponential stabilization of periodic orbits for hybrid systems arising from bipedal walking. The results of this section will be utilized in Sections 3 and 4 to set up the BMI

optimization problems. We consider a hybrid system with one continuous-time phase as follows

$$\Sigma : \begin{cases} \dot{x} = f(x) + g(x) u, & x^{-} \notin \mathcal{S} \\ x^{+} = \Delta(x^{-}), & x^{-} \in \mathcal{S}, \end{cases}$$
(1)

in which  $x \in \mathcal{X}$  and  $\mathcal{X} \subset \mathbb{R}^{n+1}$  denote the vector of state variables and n+1-dimensional state manifold, respectively. The continuous-time control input is represented by  $u \in \mathcal{U}$ , where  $\mathcal{U} \subset \mathbb{R}^m$  is an open set of admissible control values. In addition,  $f: \mathcal{X} \to T\mathcal{X}$  and columns of g are smooth (i.e.,  $\mathcal{C}^{\infty}$ ) vector fields, in which  $T\mathcal{X}$  represents the tangent bundle of the state manifold  $\mathcal{X}$ . The switching hypersurface  $\mathcal{S}$  is the n-dimensional manifold

$$S := \left\{ x \in \mathcal{X} \,|\, s(x) = 0 \right\},\tag{2}$$

on which the state solutions undergo a sudden jump according to the re-initialization rule  $x^+ = \Delta(x^-)$ . Here,  $s: \mathcal{X} \to \mathbb{R}$  is a real-valued and  $\mathcal{C}^\infty$  switching function which satisfies  $\frac{\partial s}{\partial x}(x) \neq 0$  for all  $x \in \mathcal{S}$ . Moreover,  $\Delta: \mathcal{X} \to \mathcal{X}$  denotes the  $\mathcal{C}^\infty$  reset map.  $x^-(t) := \lim_{\tau \nearrow t} x(\tau)$  and  $x^+(t) := \lim_{\tau \searrow t} x(\tau)$  represent the left and right limits of the state trajectory x(t), respectively. As in (Grizzle et al., 2001), the solution of the hybrid system (1) is assumed to be right continuous. In particular, it is constructed by piecing together the flow of  $\dot{x} = f(x) + g(x)u$  such that the discrete transition takes place when this flow intersects the switching hypersurface  $\mathcal{S}$ . The new initial condition for  $\dot{x} = f(x) + g(x)u$  is then determined by the reset map  $x^+ = \Delta(x^-)$ .

#### 2.1. Closed-Loop Hybrid Model

In this subsection, we assume that the continuous-time controller can be expressed as the following *parameterized* feedback law

$$u = \Gamma(x, \xi),\tag{3}$$

in which  $\xi := (\xi_1, \dots, \xi_p)^{\top} \in \Xi$  and  $\Xi \subset \mathbb{R}^p$  represent the finite-dimensional parameter vector and set of admissible parameters, respectively, for some positive integer p. Moreover,  $\Gamma : \mathcal{X} \times \Xi \to \mathcal{U}$  is a  $\mathcal{C}^{\infty}$  map and " $\top$ " denotes the matrix transpose. By employing the continuous-time feedback law (3), the closed-loop hybrid model is parameterized as follows

$$\Sigma_{\xi}^{\text{cl}}: \begin{cases} \dot{x} = f^{\text{cl}}(x,\xi), & x^{-} \notin \mathcal{S} \\ x^{+} = \Delta(x^{-},\xi), & x^{-} \in \mathcal{S}, \end{cases}$$

$$\tag{4}$$

where the superscript "cl" stands for the closed-loop dynamics and  $f^{\rm cl}(x,\xi) := f(x) + g(x) \Gamma(x,\xi)$  is the closed-loop vector field. For later purposes, the unique solution of the closed-loop ordinary differential equation (ODE)  $\dot{x} = f^{\rm cl}(x,\xi)$  with the initial condition  $x(0) = x_0$  is represented by  $\varphi(t,x_0,\xi)$ , where  $t \geq 0$  belongs to the maximal interval of existence. Next, the *time-to-reset function*  $T: \mathcal{X} \times \Xi \to \mathbb{R}_{\geq 0}$  is defined as the first time at which the solution  $\varphi(t,x_0,\xi)$  intersects the switching manifold  $\mathcal{S}$ , i.e.,

$$T(x_0, \xi) := \inf \{ t > 0 \, | \, \varphi(t, x_0, \xi) \in \mathcal{S} \}.$$
 (5)

**Remark 1** (Parameterized Reset Map). In the closed-loop hybrid model of (4), the reset map is also parameterized by  $\xi$ . Our motivation for this is to extend the sensitivity approach for hybrid systems with multiple continuous-time phases of bipedal walking in Section 6. In particular, hybrid systems with multiple continuous-time phases can be expressed as hybrid systems with one continuous-time phase as in (4), in which the reset map  $\Delta$  represents the composition of the flows for the remaining continuous-time and discrete-time phases. Consequently,  $\Delta$  includes the parameters of the controllers employed during other phases (see Section 6 for more details).

#### 2.2. Periodic Orbit Assumptions

Throughout this paper, we shall assume that the following assumptions are satisfied.

**Assumption 1** (Invariant Periodic Orbit). There exists a *period-one orbit*  $\mathcal{O}$  for the parameterized closed-loop hybrid model (4) which is *invariant* under the choice of the parameter vector  $\xi$ . This assumption can be expressed precisely as follows:

1. There exists a *nominal* initial condition  $x_0^* \in \mathcal{X} \setminus \mathcal{S}$  such that the solution of the ODE  $\dot{x} = f^{\text{cl}}(x, \xi)$  with  $x(0) = x_0^*$  is independent of  $\xi$ , i.e.,  $\frac{\partial \varphi}{\partial \xi}(t, x_0^*, \xi) = 0$  for all  $t \geq 0$  and all  $\xi \in \Xi$ , where "\" represents the set difference. For later purposes, this *invariant* and *nominal solution* is denoted by

$$\varphi^*(t) := \varphi(t, x_0^*, \xi), \quad t \ge 0. \tag{6}$$

2. The time-to-reset function, evaluated at the nominal initial condition  $x = x_0^*$ , is bounded, that is,

$$T(x_0^*, \xi) = T^* < \infty, \quad \forall \xi \in \Xi,$$

where  $T^*$  is the elapsed time for the nominal solution to hit the switching hypersurface S.

3. The reset map  $\Delta$  satisfies the *reset invariance* condition

$$\Delta(x_f^*, \xi) = x_0^*, \quad \forall \xi \in \Xi, \tag{7}$$

i.e., 
$$\frac{\partial \Delta}{\partial \xi}(x_f^*,\xi)=0$$
 for all  $\xi\in\Xi,$  where

$$x_f^* := \varphi^*(T^*) \in \mathcal{S} \tag{8}$$

is the intersection of the nominal solution with the switching hypersurface S.

The invariant periodic orbit  $\mathcal{O}$  is then given by <sup>1</sup>

$$\mathcal{O} := \{ x = \varphi^*(t) \, | \, 0 < t < T^* \} \tag{9}$$

for which  $T^*$  is the *fundamental period*. Assumption 1 states that  $\mathcal{O}$  is a periodic orbit of the parameterized closed-loop hybrid model (4) for all  $\xi \in \Xi$ . The role of this assumption, versus a weaker assumption on the fixed point alone, will be clarified later in the paper; see Remark 5 and Appendix C.

**Assumption 2** (Transversality Condition). The period-one orbit  $\mathcal{O}$  in (9) is *transversal* to the switching manifold  $\mathcal{S}$  in the sense that

$$\frac{\partial s}{\partial x}(x_f^*) f^{\text{cl}}(x_f^*, \xi) \neq 0. \tag{10}$$

From Assumption 2, it can be concluded that the periodic orbit  $\mathcal{O}$  is *not* tangent to the switching manifold  $\mathcal{S}$  at the point  $x=x_f^*$ . In the next subsection, we will present two examples of continuous-time feedback laws satisfying Assumption 1.

# 2.3. Two Families of Parameterized and Continuous-Time Feedback Laws Satisfying the Invariance Assumption

This subsection presents two families of parameterized and continuous-time feedback laws satisfying the invariance condition in Assumption 1 for a given periodic orbit  $\mathcal{O}$ . If the hybrid system includes just one continuous-time phase,

<sup>&</sup>lt;sup>1</sup> Here, we assume that the solutions of the hybrid system (4) are right continuous.

the reset map  $\Delta$  in (4) is not parameterized by  $\xi$  and Item 3 of Assumption 1 is immediately satisfied. For the case of multiple continuous-time phases, Section 6 will present conditions under which Item 3 is met. Here, we check Item 1 for the examples and we assume that Item 3 is satisfied<sup>2</sup>. For this goal, we first present the following lemma.

**Lemma 1** (Invariant Solution of the ODE). Consider the solution of the ODE  $\dot{x} = f^{cl}(x,\xi)$  with  $x(0) = x_0$ . Then,  $\frac{\partial \varphi}{\partial \xi}(t,x_0,\xi) = 0$  for all  $t \geq 0$  if and only if

$$\left.\frac{\partial f^{cl}}{\partial \xi}(x,\xi)\right|_{x=\varphi(t,x_0,\xi)}=0, \quad \forall t\geq 0.$$

Proof. See Appendix A.

From Lemma 1, one can immediately conclude that Item 1 of Assumption 1 is equivalent to

$$\frac{\partial f^{\text{cl}}}{\partial \xi}(x,\xi)\Big|_{x\in\overline{\mathcal{O}}} = \frac{\partial}{\partial \xi} \left( f(x) + g(x) \Gamma(x,\xi) \right) \Big|_{x\in\overline{\mathcal{O}}}$$

$$= g(x) \frac{\partial \Gamma}{\partial \xi}(x,\xi)\Big|_{x\in\overline{\mathcal{O}}}$$

$$= 0,$$
(11)

where

$$\overline{\mathcal{O}} := \{ x = \varphi^*(t) \mid 0 \le t \le T^* \} = \mathcal{O} \cup \{ x_f^* \}$$

denotes the set closure of  $\mathcal{O}$ . Next to present the families of controllers, we assume that there is a  $\mathcal{C}^{\infty}$  feedback law  $\Gamma^*(x)$ , referred to as the *feedforward term*, which generates the nominal trajectory  $\varphi^*(t)$  in the sense that  $\varphi^*(t)$  is the unique solution of  $\dot{x} = f(x) + g(x) \Gamma^*(x)$ . Suppose further that the following assumption is satisfied.

**Assumption 3** (Phasing Variable). Corresponding to the periodic orbit  $\mathcal{O}$ , there exists a real-valued and  $\mathcal{C}^{\infty}$  function  $\theta: \mathcal{X} \to \mathbb{R}$ , referred to as the *phasing variable*, which is strictly monotonic (i.e., strictly increasing or decreasing) on the orbit  $\overline{\mathcal{O}}$ , that is,

$$\dot{\theta}(x) = \frac{\partial \theta}{\partial x}(x) f^{\text{cl}}(x,\xi) \neq 0, \quad \forall x \in \overline{\mathcal{O}}.$$

Under Assumption 3, the desired evolution of the state variables on the orbit  $\overline{\mathcal{O}}$  can be expressed in terms of the phasing variable  $\theta$  rather than the time variable t. The phasing variable replaces time, which is a key to obtaining time-invariant controllers that realize exponential orbital stability of  $\mathcal{O}$ . In particular, let  $\Theta(t)$  represent the time evolution of the phasing variable on  $\overline{\mathcal{O}}$ . Then, one can define the *desired evolution of the state variables* on  $\overline{\mathcal{O}}$  in terms of  $\theta$  as follows<sup>3</sup>

$$x_{\mathbf{d}}(\theta) := \varphi^*(t) \Big|_{t=\Theta^{-1}(\theta)},\tag{12}$$

in which  $t = \Theta^{-1}(\theta)$  denotes the inverse of the strictly monotonic function  $\theta = \Theta(t)$ . Reference (Burden et al., 2015, Section IV-D) shows that Assumption 3 follows directly from Assumptions 1 and 2 on the periodic orbit.

**Example 1** (Feedforward and Linear State Feedback Law). The first family of parameterized continuous-time controllers can be expressed as

$$\Gamma(x,\xi) := \Gamma^*(x) - K \left( x - x_{\mathsf{d}}(\theta) \right), \tag{13}$$

where  $K \in \mathbb{R}^{m \times (n+1)}$  represents a *controller gain matrix* to be determined. Here, one can assume that the parameter vector  $\xi$  includes the elements of the gain matrix K, i.e.,  $\xi := \text{vec}(K) \in \mathbb{R}^p$ , in which vec(.) is the *vectorization operator* 

<sup>&</sup>lt;sup>2</sup> Since the orbit is given here, Item 2 is satisfied in the sense that the fundamental period of the orbit is bounded.

<sup>&</sup>lt;sup>3</sup> This can also be expressed as  $x_d(\theta) = x_d(\Theta(t)) = \varphi^*(t)$ .

acting on matrices and  $p:=m\,(n+1)$ . It can be easily shown that  $\frac{\partial\Gamma}{\partial\xi}(x,\xi)=0$  for all  $x\in\overline{\mathcal{O}}$  and  $\xi\in\Xi$ . Hence, from (11), the feedback law (13) preserves the orbit  $\mathcal{O}$  for all  $\xi\in\Xi$ .

**Example 2** (Input-Output Linearizing Feedback Law). For the second family of continuous-time controllers, a parameterized output function  $y(x, \xi)$  with the property  $\dim(y) = \dim(u) = m$  is defined as follows

$$y(x,\xi) := H \left( x - x_{\mathsf{d}}(\theta) \right), \tag{14}$$

in which  $H \in \mathbb{R}^{m \times (n+1)}$  is the *output matrix* to be determined and parameterized by  $\xi$  as  $\xi := \operatorname{vec}(H) \in \mathbb{R}^p$ , and  $p := m \, (n+1)$ . The output function  $y(x,\xi)$  in (14) vanishes on the orbit  $\overline{\mathcal{O}}$  and we assume that  $\Xi$  is defined as an open subset of  $\mathbb{R}^p$  such that  $y(x,\xi)$  has uniform vector relative degree r with respect to u on an open neighborhood of  $\overline{\mathcal{O}}$  for all  $\xi \in \Xi$ . The input-output linearizing controller takes the form

$$\Gamma(x,\xi) := -\left(L_g L_f^{r-1} y(x,\xi)\right)^{-1} L_f^r y(x,\xi)$$

$$-\left(L_g L_f^{r-1} y(x,\xi)\right)^{-1} \sum_{i=0}^{r-1} k_i L_f^i y(x,\xi)$$
(15)

where  $k_i$ ,  $i = 0, 1, \dots, r-1$  are constant scalars such that the polynomial  $\lambda^r + k_{r-1} \lambda^{r-1} + \dots + k_0 = 0$  is Hurwitz. Employing the feedback law (15) results in the following output dynamics

$$y^{(r)} + k_{r-1}y^{(r-1)} + \dots + k_0 y = 0, \tag{16}$$

for which the origin  $(y,\dot{y},\cdots,y^{(r-1)})=(0,0,\cdots,0)$  is exponentially stable. Next, we show that  $\frac{\partial\Gamma}{\partial\xi}(x,\xi)=0$  for all  $x\in\overline{\mathcal{O}}$  and  $\xi\in\Xi$ . To do this, we define the *parameterized zero dynamics manifold* corresponding to the output  $y(x,\xi)$  as follows

$$\mathcal{Z}(\xi) := \{ x \in \mathcal{X} \mid y(x,\xi) = L_f y(x,\xi) \\ = \dots = L_f^{r-1} y(x,\xi) = 0 \}$$

on which the output function  $y(x,\xi)$  is identically zero. From the assumption of a vector relative degree, the decoupling matrix  $L_g L_f^{r-1} y(x,\xi)$  has full rank and is square on an open neighborhood of  $\overline{\mathcal{O}}$ , and the control driving  $y(x,\xi)$  to zero is unique on each zero dynamics manifold (Isidori, 1995, pp. 226). Furthermore, the orbit  $\overline{\mathcal{O}}$  is common to all of the various zero dynamics manifolds. Hence, the control restricted to the orbit is independent of  $\xi$ . One can define a feedforward term as  $-(L_g L_f^{r-1} y(x,\xi))^{-1} L_f^r y(x,\xi)$  which is the first term in (15). This term can also be obtained by restricting the feedback law (15) to the zero dynamics manifold  $\mathcal{Z}(\xi)$ . In this example, the feedforawrd term is a function of  $\xi$ . However according to the explanation provided above, this feedforward term, when restricted to the orbit  $\mathcal{O}$ , is independent of  $\xi$ .

# 2.4. Poincaré Return Map and Sensitivity Analysis

The objective of this subsection is to present the Poincaré return map and sensitivity analysis for exponential stabilization of the periodic orbit  $\mathcal{O}$  for the closed-loop hybrid model (4). Here, the Poincaré section is taken as the switching manifold

 $\mathcal S$  and the Poincaré return map is defined as  $P:\mathcal X\times\Xi\to\mathcal X$  by  $^4$ 

$$P(x,\xi) := \varphi\left(T(\Delta(x,\xi),\xi), \Delta(x,\xi),\xi\right) \tag{17}$$

which results in the following discrete-time system (see Fig. 1)

$$x[k+1] = P(x[k], \xi), \quad k = 0, 1, \cdots$$
 (18)

The discrete-time system (18) maps the evolution of the hybrid system's state from a point on S back to S. According to Assumption 1 and construction procedure (17),  $x_f^*$  is a *fixed point* of the Poincaré map P for all  $\xi \in \Xi$ , i.e.,

$$P(x_f^*, \xi) = x_f^*, \quad \forall \xi \in \Xi. \tag{19}$$

One immediate consequence of the invariant fixed point in (19) is that

$$\frac{\partial P}{\partial \xi}(x_f^*, \xi) = 0, \quad \forall \xi \in \Xi,$$

and hence, an event-based control action cannot be employed to modify the stability property of the periodic orbit  $\mathcal{O}$  (Grizzle, 2006), (Westervelt et al., 2007, Chap. 4)<sup>5</sup>. Linearization of the discrete-time system (18) around the fixed point  $x_f^*$  then results in

$$\delta x[k+1] = \frac{\partial P}{\partial x}(x_f^*, \xi) \, \delta x[k], \quad k = 0, 1, \cdots,$$
(20)

in which  $\delta x[k] := x[k] - x_f^*$ . In order to exponentially stabilize the periodic orbit  $\mathcal{O}$ , we would like to tune the constant parameter vector  $\xi$  such that the Jacobian matrix  $\frac{\partial P}{\partial x}(x_f^*,\xi)$ , when restricted to the *tangent space*  $\mathrm{T}_{x_f^*}\mathcal{S}$ , becomes Hurwitz in the sense that all of its eigenvalues lie inside the unit circle. However, in general there is no closed-form expression for the Poincaré map  $P(x,\xi)$  nor for its Jacobian  $\frac{\partial P}{\partial x}(x_f^*,\xi)$ . Therefore the Poincaré map is usually obtained by numerical integration of the closed-loop hybrid model (4), while the Jacobian matrix  $\frac{\partial P}{\partial x}(x_f^*,\xi)$  is obtained by numerical differentiation. The situation is more critical in mechanical systems with high degrees of freedom and high degrees of underactuation. For these systems, the numerical calculations are time consuming. In particular, employing nonlinear optimization algorithms to tune the parameter vector  $\xi$  would require extensive recomputation of the high dimensional Jacobian matrix at each iteration. To resolve this problem, we turn our attention to the *sensitivity analysis*. For this purpose, let  $\xi^* \in \Xi$  represent a *nominal parameter vector*. By computing the Taylor series expansion of  $\frac{\partial P}{\partial x}(x_f^*,\xi)$  around  $\xi^*$  for sufficiently small  $\|\xi - \xi^*\|$ , (20) becomes

$$\delta x[k+1] = \left(\frac{\partial P}{\partial x}(x_f^*, \xi^*) + \sum_{i=1}^p \frac{\partial^2 P}{\partial \xi_i \partial x}(x_f^*, \xi^*) \, \Delta \xi_i\right) \, \delta x[k],\tag{21}$$

where  $\Delta \xi := (\Delta \xi_1, \cdots, \Delta \xi_p)^\top := \xi - \xi^*$  and  $\frac{\partial^2 P}{\partial \xi_i \partial x}(x_f^*, \xi^*), i = 1, \cdots, p$  are *sensitivity matrices*. The objective is to tune  $\Delta \xi$  such that the origin  $\delta x = 0$  becomes exponentially stable for (21). Section 3 will translate the stabilization problem into a BMI optimization problem. The robust stability problem will be addressed in Section 4. In addition, effective numerical approaches to calculate the sensitivity matrices will be presented in Section 5.

<sup>&</sup>lt;sup>4</sup> Here, the Poincaré map is considered as a partial mapping from  $\mathcal{X}$  to  $\mathcal{X}$  to simplify the computation of the sensitivity matrices in Section 5. However for the purpose of stabilization, Section 3 will provide a set of coordinates for the tangent space  $T_{x_f^*}\mathcal{S}$  to better represent the Jacobian matrix  $D_x P(x_f^*, \xi) : T_{x_f^*}\mathcal{S} \to T_{x_f^*}\mathcal{S}$ .

 $<sup>\</sup>begin{array}{l} \mathbf{D}_x P(x_f^*,\xi): \mathbf{T}_{x_f^*} \mathcal{S} \to \mathbf{T}_{x_f^*} \mathcal{S}. \\ ^5 \text{ The event-based controller design approach of (Westervelt et al., 2007, Chap. 4) assumes controllability (or at least stabilizability) of the pair <math>(\frac{\partial P}{\partial x}(x_f^*,\xi), \frac{\partial P}{\partial \xi}(x_f^*,\xi)). \text{ Since } \frac{\partial P}{\partial \xi}(x_f^*,\xi) = 0, \text{ this approach cannot be employed here.} \end{array}$ 

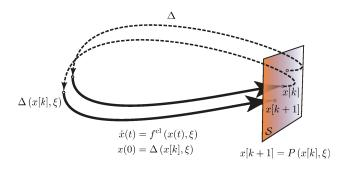


Fig. 1. Illustration of the Poincaré return map  $x[k+1] = P(x[k], \xi)$  for the parameterized closed-loop hybrid model (4). The bold and dashed curves correspond to the continuous-time and discrete-time dynamics  $\dot{x} = f^{\text{cl}}(x, \xi)$  and  $x^+ = \Delta(x^-, \xi)$ , respectively.

#### 3. Translation of the Stabilization Problem into a Set of BMIs

The objective of this section is to translate the problem of exponential stabilization of the origin  $\delta x=0$  for the linearized discrete-time system (21) into a set of BMIs. To this end, we first present a set of coordinates for the tangent space  $T_{x_f^*}\mathcal{S}$ . In (20) and (21), the Poincaré map is considered from  $\mathcal{X}$  to  $\mathcal{X}$ . In order to study the exponential stability behavior of the periodic orbit  $\mathcal{O}$ , we need to pre and post multiply the Jacobian matrix  $\frac{\partial P}{\partial x}(x_f^*,\xi)$  by *constant* projection and lift matrices, respectively, to obtain a linear operator from the n-dimensional tangent space  $T_{x_f^*}\mathcal{S}$  to  $T_{x_f^*}\mathcal{S}$ . In particular, let  $\pi_{\text{proj}} \in \mathbb{R}^{n \times (n+1)}$  and  $\pi_{\text{lift}} \in \mathbb{R}^{(n+1) \times n}$  denote *projection* and *lift matrices*, respectively. Next, assume that  $\delta x \in \mathbb{R}^{n+1}$  is a small perturbation such that  $\frac{\partial s}{\partial x}(x_f^*)$   $\delta x=0$  (this is to make sure that  $\delta x$  belongs to the tangent space  $T_{x_f^*}\mathcal{S}$ , see (2)) and let  $\delta z \in \mathbb{R}^n$  be the corresponding coordinates for  $T_{x_f^*}\mathcal{S}$ , i.e.,

$$\delta z = \pi_{\text{proj}} \, \delta x$$
$$\delta x = \pi_{\text{lift}} \, \delta z.$$

Then, from (21), the evolution of  $\delta z[k], k = 0, 1, \cdots$  can be expressed as

$$\delta z[k+1] = \left(A_0 + \sum_{i=1}^p A_i \,\Delta \xi_i\right) \,\delta z[k], \quad k = 0, 1, \cdots, \tag{22}$$

where

$$A_{0} := \pi_{\text{proj}} \frac{\partial P}{\partial x} (x_{f}^{*}, \xi^{*}) \, \pi_{\text{lift}} \in \mathbb{R}^{n \times n}$$

$$A_{i} := \pi_{\text{proj}} \frac{\partial^{2} P}{\partial \xi_{i} \partial x} (x_{f}^{*}, \xi^{*}) \, \pi_{\text{lift}} \in \mathbb{R}^{n \times n}, \quad i = 1, \dots, p.$$
(23)

Remark 2 (Properties of the Projection and Lift Matrices). The projection and lift matrices have the following properties

(i) 
$$\pi_{\text{proj}} \pi_{\text{lift}} = I_{n \times n}$$
  
(ii)  $\frac{\partial s}{\partial x}(x_f^*) \pi_{\text{lift}} = 0.$ 

Next, we present the following theorem to translate the tuning of the constant perturbation vector  $\Delta \xi$  for exponential stabilization of  $\delta z = 0$  into a set of BMIs.

**Theorem 1** (BMIs for Stabilizations of the Origin). *The following statements are correct.* 

1. There exists an  $n \times np$  matrix B such that

$$A_0 + \sum_{i=1}^p A_i \, \Delta \xi_i = A_0 + B \left( I_{n \times n} \otimes \Delta \xi \right),$$

in which "⊗" denotes the Kronecker product.

2. The origin  $\delta z = 0$  is exponentially stable for (22) if there exist  $W = W^{\top} \in \mathbb{R}^{n \times n}$ ,  $\Delta \xi \in \mathbb{R}^p$ , and a scalar  $\mu \geq 0$  such that the following BMI is satisfied

$$\begin{bmatrix} W & A_0 W + B (I_{n \times n} \otimes \Delta \xi) W \\ \star & (1 - \mu) W \end{bmatrix} > 0,$$
(24)

in which " $\star$ " denotes the transpose of the block (1,2).

*Proof.* For Part 1, we claim there exists a matrix  $B \in \mathbb{R}^{n \times np}$  such that for all  $\Delta \xi \in \mathbb{R}^p$ ,

$$\sum_{i=1}^{p} A_i \, \Delta \xi_i = B \, \left( I_{n \times n} \otimes \Delta \xi \right). \tag{25}$$

To show this, let us partition the B matrix as

$$B = \begin{bmatrix} B_1 & B_2 & \cdots & B_n \end{bmatrix},$$

where  $B_j \in \mathbb{R}^{n \times p}$  for  $j = 1, \dots, n$ . From the definition of the Kronecker product,

$$B (I_{n \times n} \otimes \Delta \xi) = \begin{bmatrix} B_1 & \cdots & B_n \end{bmatrix} \begin{bmatrix} \Delta \xi & \cdots & 0 \\ 0 & \cdots & 0 \\ \vdots & \ddots & \vdots \\ 0 & \cdots & \Delta \xi \end{bmatrix}.$$

Hence, the j-th column of  $B(I_{n\times n}\otimes\Delta\xi)$  is  $B_j\Delta\xi$  for  $j=1,\cdots,n$ . To satisfy (25), one can conclude that

$$B_j \Delta \xi = \sum_{i=1}^p A_i(:,j) \Delta \xi_i, \tag{26}$$

where  $A_i(:,j)$  represents the j-th column of  $A_i$ . Next, differentiating both sides of (26) with respect to  $\Delta \xi$  together with  $\frac{\partial \Delta \xi_i}{\partial \Delta \xi} = e_i^\top, i = 1, \cdots, p$  yields

$$B_j = \sum_{i=1}^p A_i(:,j) e_i^{\top}, \quad j = 1, \dots, n$$
 (27)

which completes the proof of Part 1.

For Part 2, from (24), it can be concluded that W>0 and  $(1-\mu)\,W>0$  which together with  $\mu\geq 0$  result in  $\mu\in[0,1)$ . Let us consider the Lyapunov function  $V[k]:=V(\delta z[k]):=\delta z[k]^\top\,W^{-1}\,\delta z[k]$ . Next, using Schur's complement Lemma (VanAntwerp and Braatz, 2000, Section 4.4),

$$W \left( A_0 + B \left( I_{n \times n} \otimes \Delta \xi \right) \right)^\top W^{-1} \left( A_0 + B \left( I_{n \times n} \otimes \Delta \xi \right) \right) W - W < -\mu W.$$
 (28)

Pre and post multiplying (28) with  $W^{-1}$  yields  $\Delta V[k] := V[k+1] - V[k] < -\mu V[k]$ , and hence,

$$\|\delta z[k]\|_{2} < \sqrt{\frac{\lambda_{\max}(W^{-1})}{\lambda_{\min}(W^{-1})} (1-\mu)^{k}} \|\delta z[0]\|_{2}$$
(29)

for  $k=1,2,\cdots$ , in which  $\lambda_{\min}(.)$  and  $\lambda_{\max}(.)$  denote the minimum and maximum eigenvalues, respectively.

In order to have a good approximation based on the Taylor series expansion in (21), we are interested in solutions of (24) with minimum 2-norm of  $\Delta \xi$ . Moreover, according to the upper bound for the discrete-time solutions in (29), reducing  $(1 - \mu)$  will increase the rate of convergence. Hence, to tune the constant perturbation  $\Delta \xi$ , we set up the following BMI optimization problem

$$\min_{W,\Delta\xi,\mu,\gamma} - w\,\mu + \gamma \tag{30}$$
s.t.
$$\begin{bmatrix} W & A_0 W + B \left( I_{n \times n} \otimes \Delta\xi \right) W \\ \star & \left( 1 - \mu \right) W \end{bmatrix} > 0$$

$$\|\Delta\xi\|_2^2 < \gamma$$

$$\mu \ge 0,$$

in which w>0 is a positive weighting factor as a tradeoff between improving the convergence rate and minimizing the 2-norm of  $\Delta \xi$ . In addition, using Schur's complement Lemma,  $\|\Delta \xi\|_2^2 < \gamma$  can also be expressed as the following LMI

$$\begin{bmatrix} I_{p \times p} & \Delta \xi \\ \Delta \xi^\top & \gamma \end{bmatrix} > 0.$$

Finally, the optimization problem (30) becomes

$$\min_{W,\Delta\xi,\mu,\gamma} - w\,\mu + \gamma$$
s.t.
$$\begin{bmatrix} W & A_0 W + B (I_{n\times n} \otimes \Delta\xi) W \\ \star & (1-\mu) W \end{bmatrix} > 0$$

$$\begin{bmatrix} I_{p\times p} & \Delta\xi \\ \star & \gamma \end{bmatrix} > 0$$

$$\mu > 0.$$
(31)

For later purposes, we remark that  $\gamma$  and  $\sqrt{1-\mu}$  represent an upper bound for  $\|\Delta\xi\|_2^2$  and an upper bound for the spectral radius of  $A_0 + B(I_{n \times n} \otimes \Delta\xi)$ , respectively.

Remark 3. Many problems in control theory can be reduced to finding a set of scalars  $\eta_i$  for  $i=1,\cdots,p$  such that an affine combination of a given set of matrices as  $A_0+\sum_{i=1}^pA_i\eta_i$  becomes Hurwitz. One example is finding a static output feedback gain K such that A-BKC becomes stable. These problems are non-convex. Although there are some analytical conditions for the case p=1 (Soh, 1990; Gounaridis-Minaidis and Kalouptsidis, 1986), to the best of the authors' knowledge, no general analytical solutions exist. Anderson et al. (1975) showed that the static output feedback design problem can be attacked using the Tarski-Seidenberg decision methods. However, the computational burden can become very large for even simple problems (Anderson et al., 1975, Conclusions). In this paper, we make use of the proposed BMI optimization formulation in Theorem 1 to exponentially stabilize periodic orbits for hybrid systems. This framework will be extended in Section 4 to handle the robust stabilization problem during walking on uneven ground. Furthermore, the proposed BMI optimization can be solved with existing software packages, e.g., (TOMLAB, 2015). In

particular, Sections 6.3 and 6.6 will show that the robust stabilization problem of periodic walking of an underactuated 3D bipedal robot with p = 78 parameters can be solved in this BMI framework using available software packages.

# 4. Robust Stabilization of the Periodic Orbit as a BMI Optimization Problem

The objective of this section is to address the robust stabilization of the periodic orbit  $\mathcal{O}$  against uncertainty in the switching condition of (2) as a BMI optimization problem. Our motivation for this problem comes from stable bipedal walking over uneven ground (Manchester et al., 2011; Dai and Tedrake, 2012; Hobbelen and Wisse, 2007; Saglam and Byl, 2013). To make this precise, we assume a general form of the switching manifold in (2) and denote it by  $\mathcal{S}_d$ , parameterized by a scalar d, as follows

$$S_d := \{ x \in \mathcal{X} \mid s(x) = d \}, \tag{32}$$

in which  $d \in \mathcal{D}$  and  $\mathcal{D} := [-d_{\max}, d_{\max}] \subset \mathbb{R}$  denotes a closed neighborhood of the origin for some positive  $d_{\max}$ . One can assume that d represents the height of the ground during stepping down or stepping up in bipedal walking. In the new notation,  $S_0 = \mathcal{S}$ , where  $\mathcal{S}$  was already defined in (2) as the nominal switching manifold. In what follows, we shall consider d as a disturbance. Corresponding to the switching manifold  $S_d$ , the extended time-to-reset function  $T_e : \mathcal{X} \times \Xi \times \mathcal{D} \to \mathbb{R}_{\geq 0}$  is defined as the first time at which the solution  $\varphi(t, x_0, \xi)$  intersects  $S_d$ , i.e.,

$$T_e(x_0, \xi, d) := \inf\{t > 0 \mid \varphi(t, x_0, \xi) \in \mathcal{S}_d\}.$$
 (33)

One immediate result of (33) is that  $T_e(x_0, \xi, 0) = T(x_0, \xi)$ , in which  $T(x_0, \xi)$  is the nominal time-to-reset function given in (5). For models of bipedal walking on rough ground, the instantaneous impact map on the manifold  $S_d$ , extracted based on rigid body contacts (Hurmuzlu and Marghitu, 1994), does *not* depend explicitly on the ground height d and hence, it can be given by  $\Delta(x, \xi)$ . Now we are in a position to present the *extended Poincaré map*  $P_e: \mathcal{X} \times \Xi \times \mathcal{D} \to \mathcal{X}$  as follows

$$P_e(x,\xi,d) := \varphi\left(T_e\left(\Delta(x,\xi),\xi,d\right),\Delta(x,\xi),\xi\right),\tag{34}$$

which results in the extended discrete-time system

$$x[k+1] = P_e(x[k], \xi, d[k]), \quad k = 0, 1, \cdots,$$
 (35)

in which  $d[k] \in \mathcal{D}$  represents the disturbance input.

Remark 4 (Geometric Description of  $P_e$ ). For a fixed  $d \in \mathcal{D}$ , consider the switching manifold  $\mathcal{S}_d$  in (32). We claim that it can be used as a Poincaré section for (34). To see this, note that by definition of the extended time-to-reset function in (33), for any  $x \in \mathcal{X}$  for which it exists, the extended Poincaré map  $P_e(x, \xi, d)$  is the flow of the closed-loop hybrid system, evaluated on  $\mathcal{S}_d$ . Hence,  $P_e(., \xi, d)$  maps the state space  $\mathcal{X}$  (and more specifically  $\mathcal{S}_d$ ) to  $\mathcal{S}_d$ , whereas the nominal Poincaré map  $P(., \xi)$  in (17) maps  $\mathcal{S}_0$  to  $\mathcal{S}_0$ . Furthermore, the extended map  $P_e(., \xi, 0)$  is equal to  $P(., \xi)$ , that is

$$P_e(.,\xi,0) = P(.,\xi), \quad \forall \xi \in \Xi. \tag{36}$$

Under Assumptions 1,  $x_f^*$  is an invariant fixed point of  $P_e$  for d=0 and all  $\xi \in \Xi$ , i.e.,

$$P_e(x_f^*, \xi, 0) = x_f^*, \quad \forall \xi \in \Xi. \tag{37}$$

Consistent with our perspective that d represents a disturbance, we will study the robustness of the nominal fixed point  $x_f^*$  of the undisturbed system (i.e.,  $d[k] = 0 \,\forall k$ ). According to the invariance condition in (37), linearization of (35) around  $(x_f^*, \xi, 0)$  results in 7

$$\delta x[k+1] = \frac{\partial P_e}{\partial x}(x_f^*, \xi, 0) \,\delta x[k] + \frac{\partial P_e}{\partial d}(x_f^*, \xi, 0) \,d[k]. \tag{38}$$

In this latter equation,  $\delta x[k] := x[k] - x_f^*$  belongs to the n+1-dimensional tangent space  $\mathrm{T}_{x_f^*}\mathcal{X} = \mathbb{R}^{n+1}$ . Using the Taylor series expansion of  $\frac{\partial P_e}{\partial x}(x_f^*,\xi,0)$  and  $\frac{\partial P_e}{\partial d}(x_f^*,\xi,0)$  around  $\xi^*$ , (38) becomes

$$\delta x[k+1] = \left(\frac{\partial P_e}{\partial x}(x_f^*, \xi^*, 0) + \sum_{i=1}^p \frac{\partial^2 P_e}{\partial \xi_i \partial x}(x_f^*, \xi^*, 0) \Delta \xi_i\right) \delta x[k] + \left(\frac{\partial P_e}{\partial d}(x_f^*, \xi^*, 0) + \sum_{i=1}^p \frac{\partial^2 P_e}{\partial \xi_i \partial d}(x_f^*, \xi^*, 0) \Delta \xi_i\right) d[k].$$
(39)

Effective numerical approaches to calculate the *extended sensitivity matrices*  $\frac{\partial^2 P_e}{\partial \xi_i \partial x}(x_f^*, \xi^*, 0), i = 1, \cdots, p$  will be presented in Section 5. Section 5 will also present the relation among the sensitivity matrices and extended ones. In addition, we will show that the *disturbance sensitivity matrix*  $\frac{\partial P_e}{\partial d}(x_f^*, \xi, 0)$  in (38) is *independent* of  $\xi$  and hence,  $\frac{\partial^2 P_e}{\partial \xi_i \partial d}(x_f^*, \xi^*, 0) = 0$ . Consequently, using an analysis similar to Part 1 of Theorem 1, (39) can be rewritten as follows

$$\delta x[k+1] = \left( A_{0,e} + B_e \left( I_{(n+1)\times(n+1)} \otimes \Delta \xi \right) \right) \delta x[k] + C_e d[k], \tag{40}$$

in which the subscript "e" stands for the extended map and

$$A_{0,e} := \frac{\partial P_e}{\partial x} (x_f^*, \xi^*, 0) \qquad \in \mathbb{R}^{(n+1)\times(n+1)}$$

$$\tag{41}$$

$$A_{i,e} := \frac{\partial^2 P_e}{\partial \xi_i \partial x} (x_f^*, \xi^*, 0) \qquad \in \mathbb{R}^{(n+1)\times(n+1)}, \ i = 1, \cdots, p$$

$$\tag{42}$$

$$C_e := \frac{\partial P_e}{\partial d}(x_f^*, \xi^*, 0) \qquad \in \mathbb{R}^{(n+1)\times 1}$$
(43)

$$B_e := \begin{bmatrix} B_{1,e} & \cdots & B_{n+1,e} \end{bmatrix} \in \mathbb{R}^{(n+1)\times(n+1)p}$$

$$(44)$$

$$B_{j,e} := \sum_{i=1}^{p} A_{i,e}(:,j) e_i^{\top}, \qquad j = 1, \dots, n+1.$$
(45)

Now we turn our attention to the robustness problem. For this purpose, we assume that  $d[0] \neq 0$  is an unknown disturbance and d[k] = 0 for  $k = 1, 2, \cdots$ . The initial condition is also assumed to coincide with the fixed point, i.e.,  $x[0] = x_f^* \in \mathcal{S}_0$ . Then, from the discrete-time system (35),  $x[1] \in \mathcal{S}_{d[0]}$  and  $x[k] \in \mathcal{S}_0$  for  $k = 2, 3, \cdots$ . Figure 2 shows a geometric description of the problem for bipedal walking. In particular, x[2] can be considered as an initial condition for the *nominal* return map P in (18). Next, the objective is to tune the constant perturbation vector  $\Delta \xi$  to minimize the 2-norm of the deviation  $\delta x[2] = x[2] - x_f^*$  for all possible disturbances  $d[0] \in \mathcal{D}$ , that is,

$$\min_{\Delta \xi} \max_{d[0] \in \mathcal{D}} \|F \, \delta x[2]\|_2,\tag{46}$$

<sup>&</sup>lt;sup>6</sup> Alternatively, one could study the behavior of (35) under a constant disturbance (i.e.,  $d[k] = d \forall k$ ), assuming that a corresponding fixed point were known.

<sup>&</sup>lt;sup>7</sup> We note that from (37),  $\frac{\partial P_e}{\partial \xi}(x_f^*, \xi, 0) = 0$  for all  $\xi \in \Xi$ .

where  $F \in \mathbb{R}^{l \times (n+1)}$  is a given constant matrix.<sup>8</sup> From the problem statement,  $\delta x[0] = 0$  and (40) result in  $\delta x[1] = C_e d[0]$ , and hence,

$$\max_{d[0] \in \mathcal{D}} ||F \, \delta x[2]||_2$$

$$= d_{\max} ||F \left( A_{0,e} + B_e \left( I_{(n+1)\times(n+1)} \otimes \Delta \xi \right) \right) C_e ||_2.$$

Next, using Schur's complement Lemma, the optimization problem (46) is equivalent to the following LMI optimization

in which  $\eta$  is an upper bound for the *worse case* cost function  $\max_{d[0] \in \mathcal{D}} \|F \delta x[2]\|_2$ . Finally, one can combine the stabilization (see (31)) and robustness optimization problems to end up with the following BMI problem

$$\min_{W,\Delta\xi,\mu,\gamma,\eta} -w_1 \mu + w_2 \eta + \gamma$$
s.t.
$$\begin{bmatrix} W & A_0 W + B (I_{n \times n} \otimes \Delta \xi) W \\ \star & (1 - \mu) W \end{bmatrix} > 0$$

$$\begin{bmatrix} I_{l \times l} & F (A_{0,e} + B_e (I_{(n+1) \times (n+1)} \otimes \Delta \xi)) C_e \\ \star & \eta/d_{\max}^2 \end{bmatrix} > 0$$

$$\begin{bmatrix} I_{p \times p} & \Delta \xi \\ \star & \gamma \end{bmatrix} > 0$$

$$\mu > 0$$
(47)

where  $w_1$  and  $w_2$  are positive weighting factors corresponding to the convergence rate and robustness, respectively.

**Remark 5.** In the above development, we have assumed the periodic orbit is independent of the parameter vector  $\xi$ , from which it follows that the fixed point  $x_f^*$  is independent of  $\xi$ . One might ask if the same results could be obtained if the orbit were allowed to change and the invariance assumption relaxed to the fixed point being independent of  $\xi$ ? Appendix C will study the effects of the invariance assumption on the results.

#### 5. Numerical Computation of Sensitivity Matrices

The objective of this section is to investigate the properties of the first- and second-order derivatives of the nominal and extended Poincaré maps to present effective numerical approaches to calculate the sensitivity matrices used during translating the stability and robustness problems into a set of BMIs in Sections 3 and 4.

**Sensitivity Matrices for Stability Analysis:** We first present the following theorem to numerically calculate the first-and second-order Jacobian matrices in (21) for the stability analysis.

<sup>&</sup>lt;sup>8</sup> Griffin and Grizzle (2015) considered robustness to uncertainty in the impact condition during motion planning by designing the orbit so as to minimize a function of the deviation from the periodic orbit after a single step disturbance.

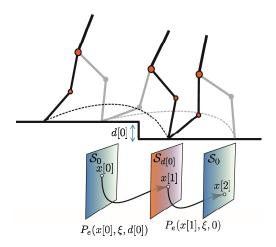


Fig. 2. Geometric description of the robustness problem for bipedal walking. Here,  $x[0] = x_f^* \in \mathcal{S}_0$  and  $d[0] \in \mathcal{D}$  is assumed to be a nonzero and unknown disturbance. Furthermore, d[k] = 0 for all  $k = 1, 2, \cdots$ . In this case,  $x[1] = P_e(x[0], \xi, d[0]) \in \mathcal{S}_{d[0]}$  and  $x[2] = P_e(x[1], \xi, 0) \in \mathcal{S}_0$ . The evolution of x[k] for  $k = 3, 4, \cdots$  can then be described by the Poincaré return map in (18). The objective is to find  $\Delta \xi$  to minimize  $\|F \delta x[2]\|_2$  for all possible  $d[0] \in \mathcal{D}$ .

**Theorem 2** (Calculation of the Sensitivity Matrices). Consider a parameterized closed-loop hybrid system as (4) satisfying Assumptions 1 and 2. Let

$$\Phi(t, x_0, \xi) := \frac{\partial \varphi}{\partial x_0}(t, x_0, \xi) \in \mathbb{R}^{(n+1) \times (n+1)}$$

represent the trajectory sensitivity matrix for the closed-loop ODE  $\dot{x} = f^{cl}(x, \xi)$  and define the final value of the trajectory sensitivity matrix on the orbit  $\overline{\mathcal{O}}$  as follows

$$\Phi_f^*(\xi) := \Phi(T^*, x_0^*, \xi).$$

Then the Jacobian matrix of the Poincaré map, i.e.,  $\frac{\partial P}{\partial x}(x_f^*,\xi)$ , depends on  $\xi$  only through  $\Phi_f^*(\xi)$  and  $\Upsilon(x_f^*,\xi):=\frac{\partial \Delta}{\partial x}(x_f^*,\xi)$ ; i.e.,

$$\frac{\partial P}{\partial x}(x_f^*, \xi) = \Pi(x_f^*, \xi^*) \, \Phi_f^*(\xi) \, \Upsilon(x_f^*, \xi), \quad \forall \xi \in \Xi, \tag{48}$$

in which

$$\Pi(x_f^*, \xi^*) := I_{(n+1)\times(n+1)} - \frac{f^{cl}(x_f^*, \xi^*) \frac{\partial s}{\partial x}(x_f^*)}{\frac{\partial s}{\partial x}(x_f^*) f^{cl}(x_f^*, \xi^*)}$$

is a projection matrix independent of  $\xi$ . Furthermore, the sensitivity matrices are given by

$$\frac{\partial^2 P}{\partial \xi_i \partial x}(x_f^*, \xi^*) = \Pi(x_f^*, \xi^*) \left\{ \frac{\partial \Phi_f^*}{\partial \xi_i}(\xi^*) \Upsilon(x_f^*, \xi^*) + \Phi_f^*(\xi^*) \frac{\partial \Upsilon}{\partial \xi_i}(x_f^*, \xi^*) \right\},\tag{49}$$

for  $i = 1, \dots, p$ .

Theorem 2 simplifies the calculation of the sensitivity matrices  $\frac{\partial^2 P}{\partial \xi_i \partial x}(x_f^*, \xi^*), i = 1, \cdots, p$  by relating them to the final value of the trajectory sensitivity matrix on  $\overline{\mathcal{O}}$ , i.e.,  $\Phi_f^*(\xi^*)$ , and its derivatives  $\frac{\partial \Phi_f^*}{\partial \xi_i}(\xi^*)$ . In addition,  $\Phi_f^*(\xi)$ 

can be obtained by numerical integration of a linear time-varying (LTV) matrix differential equation, referred to as the *variational equation* (Parker and Chua, 1989, Appendix D), as follows

$$\dot{\Phi}(t, x_0^*, \xi) = \frac{\partial f^{\text{cl}}}{\partial x} (\varphi^*(t), \xi) \, \Phi(t, x_0^*, \xi), \quad 0 \le t \le T^*$$

$$\Phi(0, x_0^*, \xi) = I_{(n+1) \times (n+1)}.$$

Finally, one can employ numerical differentiation approaches, like the *two point symmetric difference* method, to calculate  $\frac{\partial \Phi_f^*}{\partial \mathcal{E}_i}(\xi^*)$ . In particular, for  $i=1,\cdots,p$ ,

$$\frac{\partial \Phi_f^*}{\partial \xi_i}(\xi^*) = \frac{1}{2\delta} \left( \Phi_f^*(\xi^* + \delta e_i) - \Phi_f^*(\xi^* - \delta e_i) \right),$$

where  $\{e_1, \dots, e_p\}$  is the standard basis for  $\mathbb{R}^p$  and  $\delta > 0$  is a small perturbation value.

Theorem 2 also relates the sensitivity matrices  $\frac{\partial^2 P}{\partial \xi_i \partial x}(x_f^*, \xi^*)$ ,  $i=1,\cdots,p$  to the sensitivity of the reset map Jacobian, i.e.,  $\frac{\partial \Upsilon}{\partial \xi_i}(x_f^*, \xi^*)$  (see (49)). For hybrid systems with one continuous-time phase, the reset map  $\Delta$  is independent of  $\xi$ , and hence, one can simplify (48) and (49) as follows

$$\frac{\partial P}{\partial x}(x_f^*, \xi) = \Pi(x_f^*, \xi^*) \, \Phi_f^*(\xi) \, \Upsilon(x_f^*) \tag{50}$$

$$\frac{\partial^2 P}{\partial \xi_i \partial x}(x_f^*, \xi^*) = \Pi(x_f^*, \xi^*) \frac{\partial \Phi_f^*}{\partial \xi_i}(\xi^*) \Upsilon(x_f^*), \tag{51}$$

where  $\Upsilon(x_f^*) := \frac{\partial \Delta}{\partial x}(x_f^*)$ . The calculation of  $\frac{\partial \Upsilon}{\partial \xi_i}(x_f^*, \xi^*)$  in (49) for hybrid systems with multiple continuous-time phases for bipedal walking will be addressed in Section 6 and Appendix E.

**Remark 6.** The result of (48) is different from what have already been extracted in (Wendel and Ames, 2012; Hiskens and Pai, 2000b; Aizerman and Gantmacher, 1958). To make this notion more precise, Theorem 2 states that under the invariance assumption of the periodic orbit, the "saltation" matrix  $\Pi(x_f^*, \xi^*)$  is *independent* of the controller parameters  $\xi$ . In particular it depends *only* on the orbit  $\mathcal{O}$ . This simplifies the calculation of the sensitivity matrices as given in (49) by only relating them to the variational equation of the continuous-time arc as well as the impact map. Appendix C.2 investigates the effects of a weaker set of invariance assumption on the results of Theorem 2.

**Extended Sensitivity Matrices for Robustness Analysis:** The following theorem presents a numerical approach to calculate the extended sensitivity matrices as well as the disturbance sensitivity matrix in (39).

**Theorem 3** (Calculation of the Extended Sensitivity Matrices). Suppose that Assumptions 1 and 2 are satisfied. Then,

$$\frac{\partial P_e}{\partial x}(x_f^*, \xi, 0) = \frac{\partial P}{\partial x}(x_f^*, \xi) \tag{52}$$

for all  $\xi \in \Xi$  which yields the following relation for the extended sensitivity matrices

$$\frac{\partial^2 P_e}{\partial \xi_i \partial x} \left( x_f^*, \xi, 0 \right) = \frac{\partial^2 P}{\partial \xi_i \partial x} \left( x_f^*, \xi \right). \tag{53}$$

Furthermore, the disturbance sensitivity matrix can be expressed as

$$\frac{\partial P_e}{\partial d}(x_f^*, \xi, 0) = \frac{f^{cl}(x_f^*, \xi^*)}{\frac{\partial s}{\partial x}(x_f^*) f^{cl}(x_f^*, \xi^*)}$$

$$(54)$$

In particular, the disturbance sensitivity matrix  $\frac{\partial P_e}{\partial d}(x_f^*, \xi, 0)$  is independent of  $\xi$ , i.e.,

$$\frac{\partial P_e}{\partial d}(x_f^*, \xi, 0) = \frac{\partial P_e}{\partial d}(x_f^*, \xi^*, 0). \tag{55}$$

*Proof.* See Appendix D. □

**Remark 7.** Theorem 3 first presents a closed-form expression for the Jacobian of the extended Poincaré map with respect to the disturbance d. Second, it shows that under the invariance assumption, this Jacobian is *invariant* under the change of controller parameters  $\xi$ . Appendix C.3 investigates the effects of a weaker set of invariance assumption on the results of Theorem 3.

Finally, from Theorem 3, (23), and (42), one can conclude the following relations among the sequences  $\{A_i\}$  and  $\{A_{i,e}\}$ 

$$A_0 = \pi_{\mathrm{proj}} A_{0,e} \, \pi_{\mathrm{lift}}$$
  
 $A_i = \pi_{\mathrm{proj}} A_{i,e} \, \pi_{\mathrm{lift}}, \quad i = 1, \cdots, p.$ 

**Remark 8.** The second-order derivatives of the Poincaré map in (39) can in principle be computed numerically using finite differences as shown below, though accuracy depends highly on the choice of the variations,

$$\begin{split} \frac{\partial^2 P_e^k}{\partial \xi_i \partial x_j} \left( j, i, . \right) &= \frac{1}{4 \delta \xi_i \delta x_j} \bigg( P_e^k \left( j + 1, i + 1, . \right) - P_e^k \left( j - 1, i + 1, . \right) \\ &- P_e^k \left( j + 1, i - 1, . \right) + P_e^k \left( j - 1, i - 1, . \right) \bigg) \\ \frac{\partial^2 P_e^k}{\partial \xi_i \partial d} \left( ., i, l \right) &= \frac{1}{4 \delta \xi_i \delta d} \bigg( \ P_e^k \left( ., i + 1, l + 1 \right) - P_e^k \left( ., i + 1, l - 1 \right) \\ &- P_e^k \left( ., i - 1, l + 1 \right) + P_e^k \left( ., i - 1, l - 1 \right) \bigg). \end{split}$$

Here (j,i,l) denotes the grid number in the space  $\mathcal{X} \times \Xi \times \mathcal{D}$  and  $P_e^k$  represents the k-th element of the map  $P_e$ . Furthermore,  $\delta \xi_i$ ,  $\delta x_j$  and  $\delta d$  are the perturbations for the numerical differentiation. Theorems 2 and 3 presented systematic approaches to calculate these Jacobian matrices based on the variational equation of the continuous-time arc and the Jacobian of the impact map. In particular, Theorem 3 showed that under the invariance assumption  $\frac{\partial^2 P_e}{\partial \xi_i \partial d}(x_f^*, \xi, 0) = 0$  which simplifies the computation of the disturbance sensitivity matrices.

# 6. Application to Underactuated 3D Bipedal Robots

The objective of this section is to illustrate the sensitivity analysis and BMI optimization to systematically design robust and stabilizing continuous-time feedback laws for periodic 3D bipedal walking. Models of bipedal walking are hybrid with continuous-time phases to describe the evolution of the mechanical system according to the Euler-Lagrange equations and discrete-time phases to represent the instantaneous impacts between the swing leg end and the ground (Hurmuzlu and Marghitu, 1994). The state vector for these systems is taken as  $x := (q^T, \dot{q}^T)^T$ , in which  $q \in \mathcal{Q}$  denotes the *generalized coordinates vector* and  $\mathcal{Q}$  represents the *configuration space*. The state manifold is the tangent bundle

 $\mathcal{X} := T\mathcal{Q}$ . A hybrid model of walking that includes two continuous-time phases can be expressed as

$$\Sigma_{\mathbf{R}} : \begin{cases} \dot{x} = f_{\mathbf{R}}(x) + g_{\mathbf{R}}(x) u, & x^{-} \notin \mathcal{S}_{\mathbf{R} \to \mathbf{L}} \\ x^{+} = \Delta_{\mathbf{R} \to \mathbf{L}}(x^{-}), & x^{-} \in \mathcal{S}_{\mathbf{R} \to \mathbf{L}} \end{cases}$$

$$\Sigma_{\mathbf{L}} : \begin{cases} \dot{x} = f_{\mathbf{L}}(x) + g_{\mathbf{L}}(x) u, & x^{-} \notin \mathcal{S}_{\mathbf{L} \to \mathbf{R}} \\ x^{+} = \Delta_{\mathbf{L} \to \mathbf{R}}(x^{-}), & x^{-} \in \mathcal{S}_{\mathbf{L} \to \mathbf{R}}, \end{cases}$$
(56)

in which the subscripts "R" and "L" represent the right and left stance phases, respectively. In particular, the evolution of the robot during the stance phase  $i \in \{R,L\}$  is given by  $\dot{x} = f_i(x) + g_i(x)u$ . The right-to-left and left-to-right impact manifolds are denoted by  $\mathcal{S}_{R \to L}$  and  $\mathcal{S}_{L \to R}$  as follows

$$S_{R \to L} := \{ x \in \mathcal{X} \mid s_{R \to L}(x) = 0 \}$$
  
$$S_{L \to R} := \{ x \in \mathcal{X} \mid s_{L \to R}(x) = 0 \},$$

on which the right-to-left and left-to-right impacts occur, respectively. The smooth functions  $s_{R\to L}(x)$  and  $s_{L\to R}(x)$  represent the height of the swing leg end with respect to the ground. The right-to-left and left-to-right impacts are then given by  $x^+ = \Delta_{R\to L}(x^-)$  and  $x^+ = \Delta_{L\to R}(x^-)$ , in which  $\Delta_{R\to L}: \mathcal{X}\to \mathcal{X}$  and  $\Delta_{L\to R}: \mathcal{X}\to \mathcal{X}$  are smooth impact maps (Hurmuzlu and Marghitu, 1994). Furthermore, during the continuous-time phase  $i\in\{R,L\}$ , the control input u takes the form

$$u = \Gamma_i(x, \xi^i),$$

where  $\Gamma_i: \mathcal{X} \times \Xi^i \to \mathcal{U}$  is a  $\mathcal{C}^{\infty}$  state feedback law and  $\xi^i \in \Xi^i$  denotes the parameter vector of phase i. The closed-loop vector field is also given by  $\dot{x} = f_i^{\text{cl}}(x, \xi^i) := f_i(x) + g_i(x) \Gamma_i(x, \xi^i)$ , whose unique solution with the initial condition  $x(0) = x_0$  is represented by  $\varphi_i(t, x_0, \xi^i)$ . The time-to-reset function during phase  $i \in \{\text{R,L}\}$  is  $T_i: \mathcal{X} \times \Xi^i \to \mathbb{R}_{\geq 0}$  where

$$T_i(x_0, \xi^i) := \inf \left\{ t > 0 \mid \varphi_i(t, x_0, \xi^i) \in \mathcal{S}_{i \to j} \right\},\,$$

and  $j \neq i \in \{R,L\}$ . The one-phase map  $P_{i \to j} : S_{i \to j} \times \Xi^j \to S_{j \to i}, i \neq j \in \{R,L\}$ , is defined as

$$P_{i\to j}(x,\xi^j) := \varphi_j \left( T_j \left( \Delta_{i\to j}(x),\xi^j \right), \Delta_{i\to j}(x),\xi^j \right).$$

Using (Westervelt et al., 2007, Theorem 4.3), one can present an equivalent hybrid model with one continuous-time phase as in (4) for the 3D walking model of (56). The equivalent system is given by

$$\Sigma_{\xi}^{\text{cl}}: \begin{cases} \dot{x} = f_{\text{R}}^{\text{cl}}(x, \xi^{\text{R}}) & x^{-} \notin \mathcal{S}_{\text{R} \to \text{L}} \\ x^{+} = \Delta(x^{-}, \xi^{\text{L}}), & x^{-} \in \mathcal{S}_{\text{R} \to \text{L}}, \end{cases}$$

$$(57)$$

in which

$$\Delta(x, \xi^{L}) := \Delta_{L \to R} \circ P_{R \to L}(x, \xi^{L}) \tag{58}$$

is the composition of the left stance phase flow and the left-to-right impact map, "o" denotes the function composition, and

$$\xi := \begin{bmatrix} \xi^{R} \\ \xi^{L} \end{bmatrix} \in \Xi := \Xi^{R} \times \Xi^{L}$$
 (59)

is the *full* parameter vector to be determined. In this kind of equivalence, the Poincaré map  $P(x, \xi^R, \xi^L)$  for the closed-loop hybrid model with two continuous-time phases is indeed the Poincaré map for the hybrid model with one continuous-time phase in (57). Appendix E investigates Item 3 of Assumption 1 for the closed-loop system (57) and presents a numerical

calculation approach for the sensitivity of the reset map Jacobian  $\frac{\partial \Upsilon}{\partial \xi_i}(x_f^*, \xi^*), i = 1, \dots, p$  in the sensitivity matrices (49).

# 6.1. Reduced-Order Sensitivity Analysis based on Left-Right Symmetry

For models of bipedal robots with left-right symmetry, the number of sensitivity matrices in the sensitivity analysis as well as the number of decision variables in the BMI optimization can be reduced significantly. The objective of this subsection is to present a systematic basis for this reduced-order sensitivity analysis.

**Definition 1** (Left-Right Symmetry). The hybrid model of bipedal walking in (56) is said to have the *left-right symmetry* if the following conditions are satisfied.

- 1.  $\dim(\xi^{\mathbf{R}}) = \dim(\xi^{\mathbf{L}}) = p_{\mathbf{R}}$ .
- 2. There are state symmetry matrix  $S_x \in \mathbb{R}^{(n+1)\times(n+1)}$  and parameter symmetry matrix  $S_\xi \in \mathbb{R}^{p_{\mathbb{R}}\times p_{\mathbb{R}}}$  such that  $S_x S_x = I_{(n+1)\times(n+1)}, S_\xi S_\xi = I_{p_{\mathbb{R}}\times p_{\mathbb{R}}}$ , and

$$\begin{split} f_{\mathrm{L}}(x) &= S_x \, f_{\mathrm{R}}(S_x \, x) \\ g_{\mathrm{L}}(x) \, \Gamma_{\mathrm{L}}(x, \xi^{\mathrm{L}}) &= S_x \, g_{\mathrm{R}}(S_x \, x) \, \Gamma_{\mathrm{R}}(S_x \, x, S_\xi \, \xi^{\mathrm{L}}) \\ s_{\mathrm{L} \rightarrow \mathrm{R}}(x) &= s_{\mathrm{R} \rightarrow \mathrm{L}}(S_x \, x) \\ \Delta_{\mathrm{L} \rightarrow \mathrm{R}}(x) &= S_x \, \Delta_{\mathrm{R} \rightarrow \mathrm{L}}(S_x \, x) \end{split}$$

for all  $x \in \mathcal{X}$  and all  $\xi^{L} \in \Xi^{L}$ .

Corresponding to the hybrid model (56), a hybrid model with one continuous-time phase was already presented in (57) whose reset map was parameterized by  $\xi$ . However, according to the symmetry (Akbari Hamed and Grizzle, 2014, Theorem 4), an alternative and equivalent hybrid model with one continuous-time phase can now be presented whose reset map is *independent* of  $\xi$ . This simplifies the sensitivity analysis as well as the BMI optimization. To make this clear, we present the following theorem.

**Theorem 4** (Half Map). Assume that the hybrid model of walking has left-right symmetry. Let  $\mathcal{O} = \mathcal{O}_R \cup \mathcal{O}_L$  be a symmetric periodic orbit for the hybrid model (56) in the sense that  $\mathcal{O}_L = S_x \mathcal{O}_R$ . Suppose further that  $\xi^R$  and  $\xi^L$  are chosen according to the symmetry relation

$$\xi^L = S_\xi \, \xi^R. \tag{60}$$

Then, the following statements are correct.

1. The Poincaré return map  $P: \mathcal{S}_{R \to L} \times \Xi^R \times \Xi^L \to \mathcal{S}_{R \to L}$  for the closed-loop hybrid model with two continuous-time phases can be factored as

$$P(x, \xi^{R}, \xi^{L}) = P_{half} \left( P_{half} \left( x, \xi^{R} \right), \xi^{R} \right),$$

in which  $P_{half}$  is the half map given by

$$P_{half}\left(x,\xi^{R}\right) := P_{L\to R}\left(S_{x}\,x,\xi^{R}\right). \tag{61}$$

2. The half map is the Poincaré return map for the following hybrid system with one continuous-time phase

$$\Sigma_{\xi}^{cl}: \begin{cases} \dot{x} = f_R^{cl}(x, \xi^R) & x^- \notin \mathcal{S}_{R \to L} \\ x^+ = \Delta(x^-), & x^- \in \mathcal{S}_{R \to L}, \end{cases}$$

$$(62)$$

in which  $\xi := \xi^R$  and  $\Delta(x) := \Delta_{L \to R}(S_x x)$  is independent of  $\xi$ .

*Proof.* The proof is immediate from the construction procedure (61) and (Akbari Hamed and Grizzle, 2014, Theorem 4).

Remark 9 (Reduced-Order Sensitivity Analysis). From Theorem 4,

$$\frac{\partial P}{\partial x}\left(x_f^*, \xi^{R}, \xi^{L}\right) = \left(\frac{\partial P_{\text{half}}}{\partial x}\left(x_f^*, \xi^{R}\right)\right)^2 \tag{63}$$

and hence, the periodic orbit  $\mathcal{O}$  is exponentially stable for the hybrid model with two continuous-time phases if and only if  $\mathcal{O}_R$  is exponentially stable for (62). Consequently, one can apply the sensitivity analysis to the Jacobian matrix  $\frac{\partial P_{\text{half}}}{\partial x}(x_f^*, \xi^R)$  with fewer parameters rather than  $\frac{\partial P}{\partial x}(x_f^*, \xi^R, \xi^L)$ . Finally,  $\xi^L$  can be obtained according to the symmetry relation (60).

Remark 10. The results of Theorem 4 are different from the symmetry study presented in (Altendorfer et al., 2004). Theorem 4 considers the symmetry between "two" continuous-time phases, namely the right and left stance phases, whereas (Altendorfer et al., 2004) investigated the "time reversal symmetry" within a continuous-time phase, similar to what is found in the SLIP model. This kind of symmetry does not exist in the 3D walking models of this paper. Instead, the first part of Theorem 4 presents an equivalent hybrid system based on the left-right symmetry for the 3D walking model whose impact map is *independent* from  $\xi$ . This reduces the number of optimization variables in (31) and (47). Furthermore, the invariance of the impact map with respect to  $\xi$  reduces the complexity in computation of the sensitivity matrices as given in (51).

#### 6.2. Virtual Constraints

This subsection applies the analytical results of the paper to the *virtual constraints approach*. Virtual constraints are kinematic relations among the generalized coordinates enforced asymptotically by continuous-time feedback control (Grizzle et al., 2001; Westervelt et al., 2007, 2003; Freidovich et al., 2009; Ames, 2014; Lack et al., 2014; Ames et al., 2014; Akbari Hamed and Grizzle, 2014; Gregg and Sensinger, 2014; Gregg et al., 2014; Chevallereau et al., 2003, 2009; Sreenath et al., 2011, 2013; Morris and Grizzle, 2009; Maggiore and Consolini, 2013; Shiriaev et al., 2004). It has been shown that for mechanical systems with more than one degree of underactuation, the choice of virtual constraints affects the stability of the periodic orbit (Chevallereau et al., 2009). Chevallereau et al. (2009) showed that controlling the actuated coordinates for a five-link underactuated 3D bipedal robot cannot stabilize a periodic walking gait. Next, based on *physical intuition*, a different choice of virtual constraints was proposed to stabilize the same orbit. However, for ATRIAS (Buss et al., 2014; ATRIAS, 2013), a related robot with additional degrees of freedom due to series elastic actuators, the same intuition did not lead to a stable periodic orbit (Ramezani et al., 2013). This underlines the importance of having a *systematic* method for choosing these constraints. This subsection relates the problem of choosing virtual constraints to the BMI optimization. This will be illustrated on the dynamical models of the five-link 3D bipedal robot of (Chevallereau et al., 2009) and of ATRIAS.

During phase  $i \in \{R,L\}$  of the hybrid model of walking (56), the virtual constraints are defined as the m-dimensional output function

$$y_i(q,\xi^i) := H^i\left(q - q_d^i\left(\theta_i(q)\right)\right),\tag{64}$$

in which  $m=\dim(u)$  is the control input dimension,  $H^i$  is a constant output matrix to be determined,  $\xi^i:=\mathrm{vec}(H^i)$ , and  $q^i_{\mathrm{d}}(\theta_i)$  represents the desired evolution of the generalized coordinates vector q on the orbit  $\overline{\mathcal{O}}_i$  in terms of  $\theta_i$ . Moreover,  $\theta_i(q)$  denotes the phasing variable during phase i as a function of the configuration variables q (see Assumption 3). We note that in (64),  $H^i$  q denotes the set of *controlled variables*, whereas  $H^i$   $q^i_{\mathrm{d}}(\theta_i)$  represents the desired evolution of the controlled variables on the orbit. If the output function (64) has uniform vector relative degree r=2 on the periodic orbit, the continuous-time controller  $\Gamma_i(x,\xi^i)$  is then taken as the input-output linearizing feedback law of Example 2.

Remark 11 (Symmetry in Virtual Constraints). For mechanical models of bipedal robots, the state symmetry matrix can be expressed as  $S_x = \text{block diag}\{S_q, S_q\}$ , where  $S_q$  is the position symmetry matrix. Suppose further that  $S_y$  is an output symmetry matrix with the property  $S_y S_y = I_{m \times m}$ . If the output functions and phasing variables during the right and left stance phases are chosen such that

$$y_{L}(q, \xi^{L}) = S_{y} y_{R}(S_{q} q, S_{\xi} \xi^{L})$$
  
$$\theta_{L}(q) = \theta_{R}(S_{q} q)$$

for all  $q \in \mathcal{Q}$  and  $\xi^{L} \in \Xi^{L}$ , then one can conclude that

$$H^{L} = S_y H^{R} S_q,$$

or equivalently, the symmetry relation (60) is satisfied  $S_{\xi} = S_q^{\top} \otimes S_y$ . In addition, it can be shown that all conditions of Definition 1 are satisfied 10. Hence, we can apply the reduced-order sensitivity analysis and BMI optimization of Remark 9 to tune  $H^{\mathbb{R}}$  (the output matrix during the right stance phase).

# 6.3. PENBMI Solver

In order to solve the stability and robustness BMI optimization problems in (31) and (47), we make use of the solver PENBMI<sup>11</sup> (TOMLAB, 2015) integrated with the MATLAB environment through the YALMIP<sup>12</sup> (Lofberg, 2004). BMIs are NP-hard problems (VanAntwerp and Braatz, 2000; Toker and Ozbay, 1995) however, PENBMI is a general-purpose solver for BMI optimization problems which guarantees the convergence to a critical point satisfying the first-order Karush-Kuhn-Tucker optimality conditions (Henrion et al., 2005). It is a local optimizer and its behavior (speed of convergence) depends on the initial guess. For the numerical analyses of this paper, we do not provide an initial guess for the solver to initiate the algorithm and hence, YALMIP selects that starting value for the optimization. The optimization procedure for the five-link robot with 8 DOF (see Section 6.4) and ATRIAS with 13 DOF (see Section 6.6) on a computer with dual 6-core, 2.4 GHz Intel Xeon processors took approximately 20 seconds and 15 minutes, respectively.

#### 6.4. Five-Link Walker

This subsection applies the results of the paper to design robust and stabilizing virtual constraints for a walking gait of an underactuated 3D bipedal robot with 8 degrees of freedom and 2 degrees of underactuation. The robot model was previously presented in (Chevallereau et al., 2009). The robot consists of a torso and two identical legs with revolute knees and point feet. Each hip has two degrees of freedom (see Fig. 3). It is assumed that there is no yaw motion about the stance leg end. Furthermore, the roll (i.e.,  $q_1$ ) and pitch (i.e.,  $q_2$ ) angles at the leg end are unactuated, whereas all of the internal joints are independently actuated. The structure and configuration variables of the robot during the right stance phase are shown in Fig. 3. Here, the phasing variable is defined as the angle of the virtual leg connecting the stance leg end to the stance hip in the sagittal plane. A periodic orbit  $\mathcal{O}$  is then designed using the motion planning algorithm of (Chevallereau et al., 2009). The virtual constraints controller of (Chevallereau et al., 2009) can stabilize the orbit. However, it cannot handle rough ground walking. To resolve this problem, the set of nominal controlled variables is taken to be simply the actuated coordinates

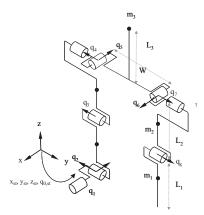
$$H^{R*} q := (q_3, q_4, q_5, q_6, q_7, q_8)^{\top},$$
 (65)

<sup>&</sup>lt;sup>9</sup> We make use of the vectorization operator property as  $\text{vec}(H^L) = \text{vec}(S_y H^R S_q) = (S_q^\top \otimes S_y) \text{vec}(H^R)$ .

<sup>10</sup>The proof is similar to the one of (Akbari Hamed and Grizzle, 2014, Theorem 7).

<sup>1</sup> http://www.penopt.com/penbmi.html

<sup>12</sup>http://users.isy.liu.se/johanl/yalmip/



**Fig. 3.** A five-link 3D bipedal robot during the right stance phase with point feet and the associated configuration variables (Chevallereau et al., 2009).

in which  $H^{R*} \in \mathbb{R}^{6 \times 8}$  is the nominal value of the  $H^R$  matrix. By employing this nominal output function, the dominant eigenvalues of the  $15 \times 15$  Jacobian matrix of the half map become  $\{-3.3475, 0.8558, -0.2064\}$ , and hence,  $\mathcal{O}$  is unstable. Next, we let  $\xi = \text{vec}(H^R) \in \mathbb{R}^{48}$  and employ the reduced-order sensitivity analysis as given in Remark 9. The 2-norm of the extended sensitivity matrices  $A_{i,e}$  versus the elements of the  $H^R$  matrix is depicted in Fig. 4. From this figure, the most important sensitivity matrices around the nominal output function correspond to the first column of the  $H^R$  matrix, which is related to the roll angle  $q_1$ . According to this observation, we reduce the dimension of the BMI optimization problem (47) by letting  $\Delta \xi$  parameterizes only the first column of the  $H^R$  matrix, i.e.,  $H^R = H^{R*} + \left[\Delta \xi - 0_{6 \times 1} - \cdots - 0_{6 \times 1}\right]$ . For robust stability, let  $v_{\rm cm} := (v_{\rm cm}^x, v_{\rm cm}^y)^\top \in \mathbb{R}^2$  denote the horizontal components of the robot's center of mass (COM) velocity expressed in the world frame. Next, the F matrix in (46) is taken as

$$F = \frac{\partial v_{\rm cm}}{\partial x}(x_f^*)$$

to minimize the deviation in the COM velocity just before impact during uneven ground walking. Solving the optimization problem (47) with the weighting factors  $w_1 = 30$  and  $w_2 = 40$ , and the maximum ground height variation  $d_{\text{max}} = 0.01$  (m) results in the following controlled variables

$$H^{R} q = \begin{bmatrix} q_{3} + 0.4173 q_{1} \\ q_{4} + 0.5094 q_{1} \\ q_{5} + 0.8000 q_{1} \\ q_{6} - 0.8000 q_{1} \\ q_{7} + 0.2130 q_{1} \\ q_{8} + 0.0966 q_{1} \end{bmatrix} .$$
 (66)

Corresponding to this  $H^R$  matrix, the dominant eigenvalues of the Jacobian of the half Poincaré map, calculated based on the Taylor series expansion (21), are  $\{-0.9329, 0.9341, 0.3463\}$ . Next, the dominant eigenvalues of the real Jacobian of the half Poincaré map become  $\{-0.9319, 0.8269, 0.5869\}$ . Figure 5 depicts the phase portraits of the roll and pitch angles during 80 consecutive steps on flat ground. Here, the simulation of the closed-loop system is started off the orbit with an error of 6 (deg/s) on each component of the generalized velocity vector  $\dot{q}$ . Convergence to a stable limit cycle is clear.

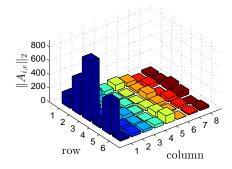
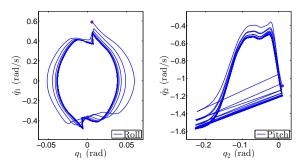


Fig. 4. Plot of the 2-norm of the extended sensitivity matrices versus the components of the  $6 \times 8$   $H^R$  matrix around the nominal output function. Here, i = row + 6(column - 1).



**Fig. 5.** Phase portraits of the closed-loop hybrid system for the roll and pitch coordinates during 80 consecutive steps of walking corresponding to the optimal solutions of (47). The circles represent the initial condition of the simulator.

The results of the sensitivity analysis shown in Fig. 4 and the optimized virtual constraints (66) have an important interpretation. The nominal output function

$$y(q, \xi^*) = H^* \left( q - q_{\mathsf{d}}(\theta_{\mathsf{pitch}}(q)) \right)$$
  
=:  $h_0(q) - h_d(\theta_{\mathsf{pitch}}(q)),$  (67)

coordinates the links based only upon a phasing variable  $\theta_{\text{pitch}}(q) = \theta(q)$  defined in the sagittal plane. Thus it ignores deviations from the periodic orbit in the roll direction. However, the optimized output function can be expressed as 13

$$y(q,\xi) = (H^* + \Delta H) (q - q_{d}(\theta_{pitch}(q)))$$

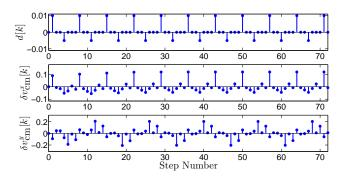
$$= H^* q - H^* q_{d}(\theta_{pitch}(q)) + \Delta H_1 (q_1 - q_{1d}(\theta_{pitch}(q)))$$

$$=: h_0(q) - h_d(\theta_{pitch}(q)) - \bar{h}_d(\theta_{roll}(q)),$$
(68)

where  $\bar{h}_d(\theta_{\text{roll}}(q)) := -\Delta H_1(q_1 - q_{1d}(\theta_{\text{pitch}}(q)))$  and  $q_{1d}(\theta_{\text{pitch}}(q))$  denotes the desired evolution of the roll angle on the orbit. Furthermore,  $\Delta H_1$  is the first column (nonzero column) of the perturbation matrix  $\Delta H$ . Thus the modified output responds to roll angle errors by adjusting the desired evolutions of the controlled variables. This new output enhances stability of the periodic orbit by coupling pitch and roll in a way that would be difficult to discover through intuition.

To evaluate the robustness of the closed-loop system for uneven ground walking, a randomly generated ground height profile d[k] with  $d[k] \in [-d_{\max}, d_{\max}]$  is considered, in which  $d_{\max} = 0.01$  (m). It is further assumed that d[k] is periodic with the period of 7 steps, i.e., d[k+7] = d[k] for all  $k = 0, 1, \cdots$ . Figure 6 presents the ground height profile

<sup>&</sup>lt;sup>13</sup>Note that the term  $\bar{h}_q(\theta_{\text{roll}}(q))$  vanishes on the orbit. Furthermore, the pseudo-phasing variable  $\theta_{\text{roll}}(q)$  need not satisfy Assumption 3.



**Fig. 6.** Plot of a randomly generated ground height profile d[k] (m) and the corresponding x and y components of the deviation in the five-link robot's COM velocity (i.e.,  $\delta v_{\rm cm}[k]$ ) (m/s) for the optimal solution of (47) versus the step number k.

d[k] and corresponding x and y components of the COM velocity deviation  $\delta v_{\rm cm}[k]$  for the robust optimal solution versus the step number k. The animation of this simulation can be found at (Grizzle, 2015).

# 6.5. Exponential Stability Modulo Yaw

The five-link walker of Subsection 6.4 does not have yaw motion about the stance leg end. For bipedal robots with yaw motion, there are two kinds of stability during walking on a flat ground: *full-state stability* and *stability modulo yaw*. If the closed-loop hybrid system is equivariant under rotations about the z-axis of the world frame, then the Jacobian of the Poincaré map always has an eigenvalue at 1.0, and thus the full-state model cannot have an exponentially stable periodic orbit. Stability modulo yaw refers to stability in  $\mathcal{X} \setminus \mathbb{S}^1$ , where  $\mathbb{S}^1 := [0, 2\pi)$  denotes the unit circle (Shih et al., 2012; Spong and Bullo, 2005).

This subsection extends the sensitivity analysis developed in Subsection 2.4 for exponential stability *modulo yaw* in 3D bipedal walking. To achieve this goal, without loss of generality, we assume that the first component of the state vector x represents the *yaw position* of the robot with respect to the world frame and we denote this component by  $x_{\text{yaw}}$ . From the *equivariance property* of (Shih et al., 2012), if the feedback laws  $\Gamma_i(x, \xi^i)$ ,  $i \in \{\text{R,L}\}$  do not depend on the yaw position (i.e.,  $x_{\text{yaw}}$ ), then the first column of the Jacobian matrix  $\frac{\partial P}{\partial x}(x_f^*, \xi^R, \xi^L)$  becomes  $(1, 0, \dots, 0)^T$ . In particular, there is an eigenvalue "1" corresponding to the yaw position. Hence, for exponential stability modulo yaw, we apply the sensitivity analysis to

$$\frac{\partial \check{P}}{\partial x}(x_f^*, \xi^{\mathrm{R}}, \xi^{\mathrm{L}}),$$

in which  $\frac{\partial \check{P}}{\partial x}(x_f^*, \xi^{\rm R}, \xi^{\rm L})$  represents the  $(n-1) \times (n-1)$  matrix obtained by removing the first row and column of  $\frac{\partial P}{\partial x}(x_f^*, \xi^{\rm R}, \xi^{\rm L})$ . This approach can also be applied to the half map developed in Theorem 4. For this goal, we assume that on the orbit  $\mathcal{O}$ , the symmetry condition for the yaw position can be given as

$$x_{\text{yaw}}(t+T^*) = -x_{\text{yaw}}(t), \quad \forall t \ge 0.$$

Then, the (1,1) element of the state symmetry matrix  $S_x$  is -1, and hence, the first column of  $\frac{\partial P_{\text{half}}}{\partial x}(x_f^*, \xi^{\mathbf{R}})$  would be  $(-1,0,\cdots,0)^{\top}$ . Similarly, for exponential stability modulo yaw, one can apply the sensitivity analysis to the  $(n-1)\times (n-1)$  matrix

$$\frac{\partial \check{P}_{\text{half}}}{\partial x}(x_f^*, \xi^{\text{R}})$$

obtained by removing the first row and column of  $\frac{\partial P_{\mathrm{half}}}{\partial x}(x_f^*,\xi^{\mathrm{R}}).$ 

**Remark 12** (Equivariance Property for Virtual Constraints). In the virtual constraints approach, it can be shown that if (i) the columns corresponding to the yaw position in the output matrices  $H^i$  are zero and (ii) the phasing variables

 $\theta_i(q)$  do not depend on the yaw position, then the input-output linearizing feedback law (15) is independent of yaw and hence, the equivariance property of (Shih et al., 2012, Proposition 1) is satisfied.

#### 6.6. ATRIAS

ATRIAS 2.1 is a human scale 3D bipedal robot with *point feet* and *series-compliant actuators*, designed for energy efficient and robust walking (Ramezani et al., 2013; ATRIAS, 2013; Grimes and Hurst, 2012) (see Fig. 7). The robot consists of a torso and two identical legs. During the single support phase, the mechanical model of the robot has 13 DOF and 6 actuators. Hence, the system is highly underactuated with 7 degrees of underactuation.

The orientation of the torso with respect to a world frame can be described by three Euler angles  $q_{zT}$ ,  $q_{yT}$  and  $q_{xT}$ , referred to as the yaw, roll and pitch. In the sagittal plane, the angles of the shin and thigh links with respect to the torso are denoted by  $q_{1R}$  and  $q_{2R}$  for the right leg (again see Fig. 7) and by  $q_{1L}$  and  $q_{2L}$  for the left leg. To control these angles, two DC motors in series with harmonic drives are located at each of the hips. The angles of the outputs of harmonic drives with respect to the torso are represented by  $q_{gr1R}$  and  $q_{gr2R}$  (spring coordinates) for the right leg and  $q_{gr1L}$  and  $q_{gr2L}$  for the left leg (see the bottom representation in Fig. 7 for the ATRIAS leg actuation system). In addition,  $u_{1R}$ ,  $u_{2R}$ ,  $u_{1L}$  and  $u_{2L}$  denote the torques generated by the corresponding DC motors. The hips are driven by two DC motors, located in the torso. In the frontal plane, the angles of the right and left hips with respect to the torso are represented by  $q_{3R}$  and  $q_{3L}$ , respectively (again see Fig. 7). The generated torques by the hip motors are denoted by  $u_{3R}$  and  $u_{3L}$ . Finally, the generalized coordinate vector of ATRIAS can be expressed as

$$q := (q_{zT}, q_{yT}, q_{xT}, q_{1R}, q_{2R}, q_{1L}, q_{2L}, q_{gr1R}, q_{gr2R}, q_{3R}, q_{gr1L}, q_{gr2L}, q_{3L})^{\top},$$
(69)

in which the first seven components of q are unactuated, whereas the remaining six components are actuated. The control input u is taken as the following 6-dimensional vector

$$u := (u_{1R}, u_{2R}, u_{3R}, u_{1L}, u_{2L}, u_{3L})^{\top}.$$

Furthermore, the phasing variable is defined as the angle of the virtual leg in the sagittal plane.

In what follows,  $\mathcal{O} = \mathcal{O}_R \cup \mathcal{O}_L$  is a periodic orbit for walking at 1.1 (m/s) designed using the motion planning algorithm of (Ramezani et al., 2013).

Stability Modulo Yaw To stabilize the periodic orbit  $\mathcal{O}$  module yaw, the nominal controlled variables are taken as

$$H^{R*} q = \begin{bmatrix} \frac{1}{2} (q_{gr1R} + q_{gr2R}) \\ \frac{1}{2} (q_{gr1L} + q_{gr2L}) \\ q_{gr2R} - q_{gr1R} \\ q_{gr2L} - q_{gr1L} \\ q_{3R} \\ \frac{\partial}{\partial q} (x_{sw} - x_{COM}) (x_f^*) q \end{bmatrix},$$
(70)

where the first and second components are the stance and swing leg angles, respectively. The leg angle is defined in the sagittal plane as the angle between the torso and the virtual line connecting the hip to the leg end. The third and fourth components of the controlled variables in (70) are the stance and swing knee angles, respectively. We note that since the legs are actuated through springs, the leg and knee angles have been defined at the outputs of the harmonic drives. These components can stabilize periodic orbits for planar walking of ATRIAS (Ramezani et al., 2013). The fifth component is then defined as the stance hip angle in the frontal plane. Finally, the sixth component of the controlled

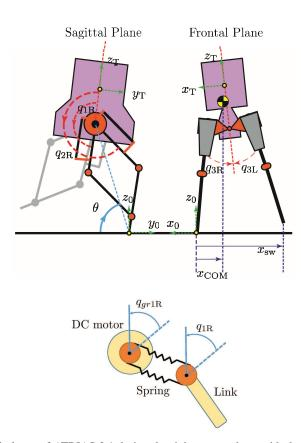


Fig. 7. (Top): Sagittal and frontal planes of ATRIAS 2.1 during the right stance phase with the associated configuration variables. The Euler angles  $q_{zT}$  (yaw),  $q_{yT}$  (roll) and  $q_{xT}$  (pitch) describe the rotation of the torso frame  $0_T x_T y_T z_T$  with respect to the world frame  $0_0 x_0 y_0 z_0$ . (Bottom): A conceptual representation of the series elastic actuators employed in the sagittal dynamics of ATRIAS as well as spring coordinates.

variables in (70) is taken as the horizontal distance between the swing leg end and the robot COM in the frontal plane. In our notation,  $x_{\rm sw}(q)$  and  $x_{\rm COM}(q)$  represent the horizontal coordinates of the swing leg end and COM in the frontal plane, respectively (see Fig. 7). However, to be compatible with the virtual constraints structure in (64), we study linear controlled variables in (70) (i.e., linear in q). Hence, one can linearize the distance function  $x_{\rm sw}(q) - x_{\rm COM}(q)$  around a point on the nominal orbit to get linear controlled variables. Without loss of generality, we do the linearization at the end of the nominal gait on the fixed point  $x_f^*$ . The idea of controlling the distance between the COM and swing leg end in the frontal plane originated in (Chevallereau et al., 2009). For the five-link robot of Subsection 6.4, the distance function can stabilize the gait, whereas for the ATRIAS structure, it cannot. In particular, the dominant eigenvalues of the  $25 \times 25$  Jacobian of the half Poincaré map are  $\{-1.0000, -1.3011, 0.8363, -0.1602\}$ . We remark that  $x_{\rm sw}(q)$  and  $x_{\rm COM}(q)$  are defined in the frontal plane which is rotating around the z-axis of the world frame by the yaw angle. As a consequence, the distance function  $x_{\rm sw}(q) - x_{\rm COM}(q)$  and its linearization are yaw invariant. This implies the equivariance property of the closed-loop system as stated in Remark 12, and therefore the eigenvalue -1 corresponds to the yaw coordinate.

Figure 8 represents the 2-norm of the extended sensitivity matrices versus the elements of the  $H^{\rm R}$  matrix. From this figure, the most important sensitivity matrices relate to columns 1-7 and 13. However, the first column corresponds to the yaw position and we do not consider it for stability modulo yaw. Based on these observations, we let  $\Delta \xi$  parameterize only the columns 2-7 and 13. Next, the optimization problem (47) with  $w_1=1$ ,  $w_2=1$  and  $d_{\rm max}=0.01$  (m) is

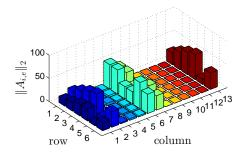


Fig. 8. Plot of the 2-norm of the extended sensitivity matrices versus the components of the  $6 \times 13$   $H^{R}$  matrix around the nominal output function (70). Here, i = row + 6(column - 1).

solved for exponential and robust stability. The optimal controlled variables, i.e.,  $H^{\rm R}\,q$ , are then given by  $^{14}$ 

$$\begin{bmatrix} \frac{1}{2}(q_{gr1R} + q_{gr2R}) \\ \frac{1}{2}(q_{gr1L} + q_{gr2L}) \\ q_{gr2R} - q_{gr1R} \\ q_{gr2L} - q_{gr1L} \\ q_{3R} \\ \frac{\partial}{\partial q}(x_{sw} - x_{COM})(x_f^*) q \end{bmatrix} + \begin{bmatrix} -0.1193 q_{yT} - 0.1277 q_{3L} \\ +0.0786 q_{yT} + 0.0842 q_{3L} \\ -0.0313 q_{yT} - 0.0334 q_{3L} \\ +0.0400 q_{yT} + 0.0428 q_{3L} \\ +0.0038 q_{yT} + 0.0041 q_{3L} \\ -0.2731 q_{yT} - 0.2923 q_{3L} \end{bmatrix}.$$
 (71)

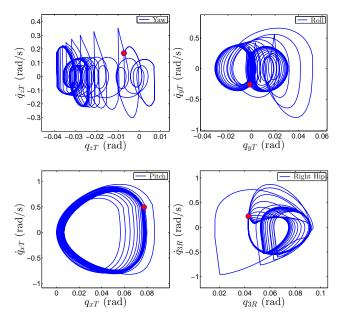
Corresponding to these controlled variables, the dominant eigenvalues of the  $25 \times 25$  Jacobian of the half Poincaré map, calculated based on the Taylor series expansion (21), are  $\{-1.0000, -0.9033, 0.8087, 0.5410, -0.1128\}$ . For comparison, the dominant eigenvalues of the real Jacobian of the half Poincaré map become  $\{-1.0000, -0.8183, 0.8686 \pm 0.1011i, -0.1104\}$ . The controlled variables (71) can also be interpreted as defining a modified output of the form (68).

Figure 9 depicts the phase portraits of the closed-loop system during 50 consecutive steps of walking. Here, the simulation starts at the end of the left stance phase on the periodic orbit (see the circles in the plots). During the fourth step, an external horizontal force with a magnitude of 100(N) is applied to the COM of the robot for 50% of the step. Convergence to the periodic orbit is clear. The orbit  $\mathcal{O}$  has been designed to walk along the y-axis of the world frame which corresponds to the yaw angle  $q_{zT}$  being zero. However, since the orbit is exponentially stable modulo yaw, the horizontal disturbance changes the direction of walking by shifting the phase portrait in the yaw coordinates.

To evaluate the robustness of the closed-loop system, we simulated walking over a randomly generated periodic sequence of ground height disturbance  $d[k] \in [-d_{\text{max}}, d_{\text{max}}]$  with period 20. The maximum disturbance size  $d_{\text{max}} = 0.03$  (m) corresponds to 3.75% of robot's leg length. Figure 10 presents the evolutions of the disturbance d[k] and corresponding x and y components of the COM velocity deviation  $\delta v_{\text{cm}}[k]$  for the optimal solution. An animation of this simulation can be found at (Grizzle, 2015).

Yaw Stability Next, our objective is to design the controlled variables for full exponential stability including yaw. For this goal, the sensitivity analysis is done around the improved output function (71). Since the orbit is already stabilized modulo yaw, we only let  $\Delta \xi$  parameterizes the first column of the  $H^R$  matrix which corresponds to the yaw coordinate. Next, the optimization problem (47) is solved with  $w_1 = 1$  and  $w_2 = 0$ . The optimal perturbation in the controlled

<sup>&</sup>lt;sup>1</sup>For this optimal solution, the elements of  $\Delta \xi$  corresponding to columns 3-7 are very small and are not reported here.



**Fig. 9.** Phase portraits of the closed-loop hybrid system for the Euler angles and right hip during 50 consecutive steps corresponding to the optimal solutions of (47) for stability modulo yaw. The circles represent the initial condition of the simulator.

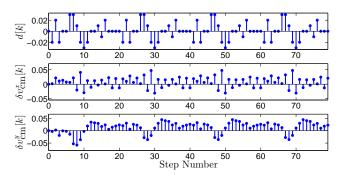
variables is then given by

$$\begin{aligned} 0.0263\,q_{z\mathrm{T}} \\ 0.0230\,q_{z\mathrm{T}} \\ -0.0112\,q_{z\mathrm{T}} \\ -0.0186\,q_{z\mathrm{T}} \\ -0.0729\,q_{z\mathrm{T}} \\ 0.1065\,q_{z\mathrm{T}} \end{aligned}$$

for which the dominant eigenvalues of the estimated and real Jacobian matrices become  $\{-0.8836 \pm 0.0529i, 0.8694 \pm 0.1051i, -0.1109\}$  and  $\{-0.8854, -0.8854, 0.8757, 0.8757, -0.1109\}$ , respectively. Figure 11 illustrates the phase portraits of the closed-loop system corresponding to the optimal solution during 80 consecutive steps of walking. During the fourth step, an external horizontal force with a magnitude of 70(N) is applied to the side of the robot to its COM over 50% of the step. Finally, Fig. 12 depicts the trajectory of the COM and the foot step locations in the xy-plane of the world frame. Convergence to the periodic orbit even in the yaw position is clear. The controller stabilizing yaw does not reject as large an external horizontal disturbance as the controller achieving stability modulo yaw ( $70 N \times 100 N$ ). The robot's hip joints have only 2 DOFs, with rotations in the sagittal and frontal planes, but lack internal/external rotations in the transverse plane. It may be that turning is an effective strategy to accommodate lateral disturbances in a robot with this morphology. In any case, lateral disturbance rejection was not part of the design objective.

Other Nominal Output Functions To demonstrate the power of the sensitivity and BMI approach, we study the stabilization of other nominal output functions. We start with nominal controlled variables as in (70) in which the sixth component is replaced by

$$\frac{\partial}{\partial q} \left( \frac{1}{2} x_{\text{sw}} - x_{\text{COM}} \right) (x_f^*) q \tag{72}$$



**Fig. 10.** Plot of a randomly generated ground height profile d[k] (m) and the corresponding x and y components of the deviation in ATRIAS's COM velocity (i.e.,  $\delta v_{\rm cm}[k]$ ) (m/s) for the optimal solution of (47) versus the step number k.

where  $\frac{1}{2}x_{\rm sw}(q)-x_{\rm COM}(q)$  represents the distance between the COM and the point midway between the the leg ends in the frontal plane<sup>15</sup>. In (72), the distance function has been linearized around the orbit  $\mathcal{O}_{\rm R}$  just before the impact. The dominant eigenvalues of the Jacobian of the half Poincaré map are  $\{-1.0000, 1.0499, -0.8455, 0.8430, -0.1130\}$  and hence, zeroing the output function cannot stabilize the orbit  $\mathcal{O}$ . The optimization problem (31) is then solved for exponential stability modulo yaw. The dominant eigenvalues of the Jacobian of the half Poincaré map based on the linear approximation of (21) are  $\{-1.0000, -0.8702, 0.8359 \pm 0.0851i, -0.1329\}$ . Next, the dominant eigenvalues of the real Jacobian of the half Poincaré map corresponding to this perturbation become  $\{-1.0000, -0.8623, 0.8630 \pm 0.0713i, -0.1465\}$ .

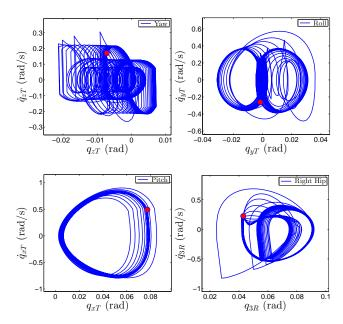
If the sixth component of the nominal controlled variables in (70) is defined as the swing hip angle  $q_{3L}$ , the periodic orbit  $\mathcal{O}$  is extremely unstable and the dominant eigenvalues of the Jacobian of the half Poincaré map are  $\{-1.0000, -2.4587, 0.8414, -0.4228\}$ . Next, for exponential stability modulo yaw, the optimization problem (31) is solved. The optimal perturbation values are then plugged in the output functions. However, the values are not small enough to have a good approximation based on the Taylor series expansion and as a consequence, the orbit  $\mathcal{O}$  is not stable. In particular, the dominant eigenvalues of the real Jacobian of the half Poincaré map become  $\{-1.0000, -1.2608, 0.8087, -0.2036\}$ . Next, the sensitivity analysis is performed again around the resultant perturbed output function. The optimal solution of (31) is then calculated. Finally, the dominant eigenvalues of the Jacobian of the half Poincaré map, based on Taylor series expansion (21), are  $\{-1.0000, -0.8561, 0.8418 \pm 0.1030i, -0.1084\}$ , while the actual eigenvalues of the half Poincaré map's Jacobian are  $\{-1.0000, -0.8764, 0.7773 \pm 0.1056i, -0.1308\}$ , establishing exponential stability modulo yaw.

#### 7. Conclusion

This paper introduced a method for designing continuous-time controllers to robustly and exponentially stabilize periodic orbits for hybrid systems. In contrast with previous methods that rely on recomputing the Jacobian of the Poincaré map at each step of a nonlinear optimization, the proposed method employs a sensitivity analysis to approximate the Jacobian by an affine function of the control parameters. The resulting optimization problem involves LMI and BMI constraints and can be solved effectively with existing software packages. The power of this approach was illustrated in the design of robust and stabilizing virtual constraints for two underactuated 3D bipedal robots with 8 and 13 DOF. The approach can handle both full-state stability and stability modulo yaw.

The algorithm presented in this paper can be extended to more general forms of robust stabilization problems, including  $\mathcal{H}_{\infty}$  robustness against uncertainties rising from external forces acting on the robot. In future research, we will investigate these forms of uncertainties. We will also investigate the results for stable and 3D underactuated running by

<sup>&</sup>lt;sup>15</sup>The expression (72) assumes that the stance leg end is on the origin of the world frame.



**Fig. 11.** Phase portraits of the closed-loop hybrid system for the Euler angles and right hip during 80 consecutive steps corresponding to the optimal solutions of (47) for full stability. The circles represent the initial condition of the simulator.

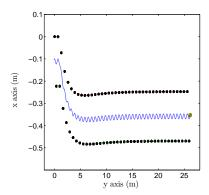


Fig. 12. Trajectory of the COM and feet trace during 80 consecutive steps of walking with yaw stability.

ATRIAS with 32 states and 6 actuators. Furthermore, the BMI optimization of this paper can be extended to improve stability of bipedal walking by designing proper phasing variables.

One potential limitation of the proposed algorithm is the assumption of invariant periodic orbits for the closed-loop hybrid system. An interesting research direction would be replacing the assumption of invariant orbits with a set of weaker assumptions. Another direction could can be extending the algorithm for robust stabilization of a-periodic orbits of hybrid systems.

#### A. Proof of Lemma 1

Let us define the sensitivity of the solution with respect to the parameter vector as  $\Psi(t,x_0,\xi):=\frac{\partial \varphi}{\partial \xi}(t,x_0,\xi)\in\mathbb{R}^{(n+1)\times p}$ . From the definition of the solution  $\varphi(t,x_0,\xi)$ ,

$$\varphi(t, x_0, \xi) = x_0 + \int_0^t f^{\text{cl}}(\varphi(\tau, x_0, \xi), \xi) d\tau.$$
(73)

Differentiating both sides of (73) with respect  $\xi$  and next with respect to the time yields the following matrix differential equation

$$\dot{\Psi}(t, x_0, \xi) = \frac{\partial f^{\text{cl}}}{\partial x}(x, \xi) \Big|_{x = \varphi(t, x_0, \xi)} \Psi(t, x_0, \xi) 
+ \frac{\partial f^{\text{cl}}}{\partial \xi}(x, \xi) \Big|_{x = \varphi(t, x_0, \xi)} 
\Psi(0, x_0, \xi) = 0.$$
(74)

Since  $f^{\rm cl}$  is  $\mathcal{C}^{\infty}$ , the solutions of (74) are unique over the maximal interval of existence. Consequently,  $\Psi(t,x_0,\xi)\equiv 0$  if and only if  $\frac{\partial f^{\rm cl}}{\partial \xi}(x,\xi)=0$  for all  $x=\varphi(t,x_0,\xi)$ .

#### B. Proof of Theorem 2

According to Items 2 and 3 of Assumption 1,  $T(x_0^*, \xi) = T^*$  and  $\Delta(x_f^*, \xi) = x_0^*$  for all  $\xi \in \Xi$ . This fact together with (17) implies that the Jacobian of the Poincaré return map can be expressed as  $^{16}$ 

$$D_{1} P(x_{f}^{*}, \xi) = D_{1} \varphi(T^{*}, x_{0}^{*}, \xi) D_{1} T(x_{0}^{*}, \xi) D_{1} \Delta(x_{f}^{*}, \xi) + D_{2} \varphi(T^{*}, x_{0}^{*}, \xi) D_{1} \Delta(x_{f}^{*}, \xi).$$
(75)

Furthermore,

$$D_{1} \varphi(T^{*}, x_{0}^{*}, \xi) = \dot{\varphi}(T^{*}, x_{0}^{*}, \xi)$$

$$= f^{\text{cl}} (\varphi(T^{*}, x_{0}^{*}, \xi), \xi)$$

$$= f^{\text{cl}}(x_{f}^{*}, \xi)$$

$$= f^{\text{cl}}(x_{f}^{*}, \xi^{*}),$$
(76)

in which we have made use of the invariance condition (see (11)) in the last equality.  $D_2 \varphi(T^*, x_0^*, \xi)$  can also be expressed as

$$D_{2} \varphi(T^{*}, x_{0}^{*}, \xi) = \frac{\partial \varphi}{\partial x_{0}} (T^{*}, x_{0}^{*}, \xi)$$

$$= \Phi(T^{*}, x_{0}^{*}, \xi)$$

$$= \Phi_{f}^{*}(\xi).$$
(77)

From the switching and invariance conditions (see Item 2 of Assumption 1),

$$s(\varphi(T^*, x_0^*, \xi)) = 0, \quad \forall \xi \in \Xi$$

which together with the Implicit Function Theorem implies that

$$s(\varphi(T(x,\xi),x,\xi)) = 0 \tag{78}$$

$$D_j \rho(x_1, \dots, x_v) := \frac{\partial \rho}{\partial x_j}(x_1, \dots, x_v), \quad j = 1, \dots, v.$$

<sup>&</sup>lt;sup>1</sup>Following common convention for the partial derivatives of a  $C^1$  function  $\rho(x_1, \dots, x_v)$ ,

for all x in an open neighborhood of  $x_0^*$  and all  $\xi \in \Xi$ . Differentiating (78) with respect to x around  $(x_0^*, \xi)$  results in

$$\begin{aligned} \mathbf{D} \, s(x_f^*) \, \mathbf{D}_1 \, \varphi(T^*, x_0^*, \xi) \, \mathbf{D}_1 \, T(x_0^*, \xi) \\ &+ \mathbf{D} \, s(x_f^*) \, \mathbf{D}_2 \, \varphi(T^*, x_0^*, \xi) = 0 \end{aligned}$$

which in combination with (76), (77) and the transversality assumption results in

$$D_1 T(x_0^*, \xi) = -\frac{\frac{\partial s}{\partial x}(x_f^*) \Phi_f^*(\xi)}{\frac{\partial s}{\partial x}(x_f^*) f^{cl}(x_f^*, \xi^*)}.$$
 (79)

In particular, the Jacobian of the time-to-reset function depends on  $\xi$  only through  $\Phi_f^*(\xi)$ . Replacing (79) in (75) yields (48), from which (49) follows immediately.

#### C. Effects of the Invariance Assumption on Sensitivity Analysis and BMI optimization

#### C.1. Invariance Assumption

We remark that if the invariant periodic orbit assumption is violated, by changing the controller parameters  $\xi$ , the orbit  $\mathcal{O}$  may change and it may be no longer periodic. Thus, one would need to add extra equality constraints on  $\xi$  for the optimization problems (31) and (47) to satisfy the "periodicity assumption". In addition, some inequality constraints on  $\xi$  are required to check for the "feasibility" of the new generated orbit (e.g., feasibility of positions, velocities, torques and ground reaction forces in case of bipedal walking). In general, these constraints cannot be expressed in the format of BMIs and LMIs as given in the optimization problems (31) and (47). In Subsections C.2 and C.3, we shall assume that the periodicity and feasibility assumption are somehow satisfied and we focus on a weaker set of invariance assumption.

#### C.2. Effects of the Invariance Assumption on Theorem 2 and Computation of the Sensitivity Matrices

Let us assume that the invariance condition of the whole orbit  $\mathcal{O}$  in Assumption 1 is reduced to a weaker assumption. In the new assumption, the initial and final points  $x_0^*$  and  $x_f^*$  of the continuous-time arc are assumed to be invariant (i.e., fixed) under the choice of the parameters vector  $\xi^{17}$ . However, the solution of the ODE  $\dot{x} = f^{\text{cl}}(x, \xi)$ ,  $x(0) = x_0^*$  can change between these two fixed boundaries when  $\xi$  varies  $\xi^{18}$ . Analogous to the proof of Theorem 2, it can be shown that the saltation matrix is no longer independent of  $\xi$  and can be given by

$$\Pi(x_f^*, \xi) := I_{(n+1)\times(n+1)} - \frac{f^{\operatorname{cl}}(x_f^*, \xi) \frac{\partial s}{\partial x}(x_f^*)}{\frac{\partial s}{\partial x}(x_f^*) f^{\operatorname{cl}}(x_f^*, \xi)}.$$

Thus, the factorization of the sensitivity matrices as given in (49) is *not* valid. In addition, at the variational equation level, one would need to integrate a more complex and "augmented" system as follows

$$\begin{bmatrix} \dot{\Phi}(t,x_0^*,\xi) \\ \dot{\varphi}(t,x_0^*,\xi) \end{bmatrix} = \begin{bmatrix} \frac{\partial f^{\text{cl}}}{\partial x} \left( \varphi(t,x_0^*,\xi),\xi \right) \; \Phi(t,x_0^*,\xi) \\ f^{\text{cl}} \left( \varphi(t,x_0^*,\xi),\xi \right) \end{bmatrix}, \quad 0 \leq t \leq T(x_0^*,\xi)$$
 
$$\begin{bmatrix} \Phi(0,x_0^*,\xi) \\ \varphi(0,x_0^*,\xi) \end{bmatrix} = \begin{bmatrix} I_{(n+1)\times(n+1)} \\ x_0^* \end{bmatrix},$$

since the solution  $\varphi(t, x_0^*, \xi)$  is not known a priori. This complicates the computation of the sensitivity matrices.

<sup>&</sup>lt;sup>17</sup>This assures the periodicity assumption.

<sup>&</sup>lt;sup>1</sup>If  $\xi$  is close enough to a feasible nominal parameter  $\xi^*$ , one can assume that the resultant orbit is feasible.

# C.3. Effects of the Invariance Assumption on Theorem 3 and Robust Stabilization Problem

If the invariance condition is reduced to a weaker assumption as stated in Subsection C.2, one would have a  $\xi$ -dependent Jacobian matrix in Theorem 3 given by

$$\frac{\partial P_e}{\partial d}(x_f^*, \xi, 0) = \frac{f^{\rm cl}(x_f^*, \xi)}{\frac{\partial s}{\partial x}(x_f^*) f^{\rm cl}(x_f^*, \xi)}.$$

In this case, we cannot have a constant  $C_e$  matrix in (40). In particular,  $C_e$  depends on  $\xi$  and as a result, the robust stabilization problem of (47) is no longer in the format of BMIs.

# D. Proof of Theorem 3

The proof of (52) is immediate from (36). To extract (54), from Assumption 1,  $T_e(x_0^*, \xi, 0) = T^*$  for all  $\xi \in \Xi$ . Furthermore, the Implicit Function Theorem is applied to

$$s\left(\varphi\left(T_e(x,\xi,d),x,\xi\right)\right) = d\tag{80}$$

from which, it can be concluded that

$$D s(x_f^*) D_1 \varphi(T^*, x_0^*, \xi) D_3 T_e(x_0^*, \xi, 0) - 1 = 0.$$

This latter equation together with (76) results in

$$D_3 T_e(x_0^*, \xi, 0) = \frac{1}{\frac{\partial s}{\partial x}(x_f^*) f^{cl}(x_f^*, \xi^*)}.$$
(81)

Finally,  $P_e$  depends on d only through the extended time-to-reset function  $T_e$  (see (34)), and hence,

$$D_3 P_e(x_f^*, \xi, 0) = D_1 \varphi(T^*, x_0^*, \xi) D_3 T_e(x_0^*, \xi, 0).$$

This together with (81) and (76) completes the proof.

# E. Numerical Calculation of the Sensitivity of the Reset Map Jacobian

The objective of this appendix is to investigate Item 3 of Assumption 1 for the hybrid model of 3D walking in (56). This section also provides a systematic approach to numerically calculate the sensitivity of the reset map Jacobian, i.e.,  $\frac{\partial \Upsilon}{\partial \xi_i}(x_f^*, \xi^*)$ , where  $\Upsilon(x_f^*, \xi) := \frac{\partial \Delta}{\partial x}(x_f^*, \xi)$  was already defined in Theorem 2.

**Theorem 5** (Sensitivity of the Reset Map Jacobian). Let  $\mathcal{O} = \mathcal{O}_R \cup \mathcal{O}_L$  be a transversal periodic orbit for the closed-loop hybrid model of 3D walking. Then the following statements are correct.

1. Items 1 and 3 of Assumption 1 are satisfied if

$$\frac{\partial f_i^{cl}}{\partial \xi^i}(x,\xi^i)\Big|_{x\in\overline{\mathcal{O}}_i} = 0, \quad i \in \{R,L\}.$$

2. Let  $\{x_{f,R}^*\} := \overline{\mathcal{O}}_R \cap \mathcal{S}_{R \to L}$ ,  $\{x_{f,L}^*\} := \overline{\mathcal{O}}_L \cap \mathcal{S}_{L \to R}$ , and  $x_f^* := x_{f,R}^*$ . Suppose further that  $\xi^*$  denotes the nominal full parameter vector. Then,  $\frac{\partial \Upsilon}{\partial \xi_i}(x_f^*, \xi^*)$ ,  $i = 1, \dots, p$  in (49) can be expressed as

$$\frac{\partial \Upsilon}{\partial \xi_i}(x_f^*, \xi^*) = \frac{\partial \Delta_{L \to R}}{\partial x}(x_{f,L}^*) \frac{\partial^2 P_{R \to L}}{\partial \xi_i \partial x}(x_{f,R}^*, \xi^*),$$

in which

$$\begin{split} \frac{\partial^2 P_{R \to L}}{\partial \xi_i \partial x}(x_{f,R}^*, \xi^*) &= \Pi_L(x_{f,L}^*, \xi^*) \, \frac{\partial \Phi_{f,L}^*}{\partial \xi_i}(\xi^*) \, \frac{\partial \Delta_{R \to L}}{\partial x}(x_{f,R}^*) \\ \Pi_L(x_{f,L}^*, \xi^*) &:= & I_{(n+1) \times (n+1)} - \frac{f_L^{cl}(x_{f,L}^*, \xi^*) \, \frac{\partial s_{L \to R}}{\partial x}(x_{f,L}^*)}{\frac{\partial s_{L \to R}}{\partial x}(x_{f,L}^*) \, f_L^{cl}(x_{f,L}^*, \xi^*)} \end{split}$$

and  $\Phi_{f,L}^*(\xi)$  denotes the final value of the trajectory sensitivity matrix  $\Phi_L(t,x_0,\xi) := \frac{\partial \varphi_L}{\partial x_0}(t,x_0,\xi)$  on the orbit  $\overline{\mathcal{O}}_L$ .

*Proof.* According to (11),  $\frac{\partial f_{\mathbf{c}}^{\mathrm{cl}}}{\partial \xi^{\mathbf{R}}}(x, \xi^{\mathbf{R}}) = 0$  for all  $x \in \overline{\mathcal{O}}_{\mathbf{R}}$  follows Item 1 of Assumption 1. In an analogous manner,  $\frac{\partial f_{\mathbf{c}}^{\mathrm{cl}}}{\partial \xi^{\mathbf{L}}}(x, \xi^{\mathbf{L}}) = 0$  for all  $x \in \overline{\mathcal{O}}_{\mathbf{L}}$  results in  $\frac{\partial \varphi_{\mathbf{L}}}{\partial \xi^{\mathbf{L}}}(t, \Delta_{\mathbf{R} \to \mathbf{L}}(x_{f,\mathbf{R}}^*), \xi^{\mathbf{L}}) = 0$  for all  $t \geq 0$ , and hence,

$$P_{\mathbf{R}\to\mathbf{L}}(x_{f,\mathbf{R}}^*,\xi^{\mathbf{L}}) = x_{f,\mathbf{L}}^*, \quad \forall \xi^{\mathbf{L}} \in \Xi^{\mathbf{L}}.$$

This together with (58) completes the proof of Item 3 of Assumption 1. The proof of Part 2 is similar to the one presented in Theorem 2.

#### Acknowledgments

B. G. Buss was supported by NSF Graduate Student Research Fellowship under Grant No. DGE 1256260. K. Akbari Hamed and J. W. Grizzle were supported by NSF Grants ECCS-1343720 and ECCS-1231171.

#### References

- Aizerman, M. A. and Gantmacher, F. R. (1958). Determination of stability by linear approximation of a periodic solution of a system of differential equations with discontinuous right–hand sides. *The Quarterly Journal of Mechanics and Applied Mathematics*, 11(4):385–398.
- Akbari Hamed, K., Buss, B., and Grizzle, J. (2014). Continuous-time controllers for stabilizing periodic orbits of hybrid systems: Application to an underactuated 3D bipedal robot. In *Decision and Control (CDC)*, 2014 IEEE 53rd Annual Conference on, pages 1507–1513.
- Akbari Hamed, K. and Grizzle, J. (2014). Event-based stabilization of periodic orbits for underactuated 3-D bipedal robots with left-right symmetry. *Robotics, IEEE Transactions on*, 30(2):365–381.
- Akbari Hamed, K., Sadati, N., Gruver, W., and Dumont, G. (2012). Stabilization of periodic orbits for planar walking with non-instantaneous double-support phase. *Systems, Man and Cybernetics, Part A: Systems and Humans, IEEE Transactions on*, 42(3):685–706.
- Altendorfer, R., Koditschek, D. E., and Holmes, P. (2004). Stability analysis of legged locomotion models by symmetry-factored return maps. *The International Journal of Robotics Research*, 23(10-11):979–999.
- Ames, A. (2014). Human-inspired control of bipedal walking robots. Automatic Control, IEEE Transactions on, 59(5):1115-1130.
- Ames, A., Galloway, K., Sreenath, K., and Grizzle, J. (2014). Rapidly exponentially stabilizing control Lyapunov functions and hybrid zero dynamics. Automatic Control, IEEE Transactions on, 59(4):876–891.
- Ames, A., Gregg, R., and Spong, M. (2007). A geometric approach to three-dimensional hipped bipedal robotic walking. In *Decision and Control*, 46th IEEE Conference on, pages 5123–5130.
- Ames, A. D., Sinnet, R. W., and Wendel, E. D. (2009). Three-dimensional kneed bipedal walking: A hybrid geometric approach. In Majumdar, R. and Tabuada, P., editors, *Hybrid Systems: Computation and Control*, volume 5469 of *Lecture Notes in Computer Science*, pages 16–30. Springer Berlin Heidelberg.
- Anderson, B., Bose, N., and Jury, E. (1975). Output feedback stabilization and related problems-solution via decision methods. *Automatic Control, IEEE Transactions on*, 20(1):53–66.

- Ankarali, M. M. and Saranli, U. (2011). Control of underactuated planar pronking through an embedded spring-mass hopper template. *Autonomous Robots*, 30(2):217–231.
- Arnold, V. (1996). Geometrical Methods in the Theory of Ordinary Differential Equations. Springer; 2nd edition.
- ATRIAS (2013). https://sites.google.com/site/atrias21/.
- Bainov, D. and Simeonov, P. (1989). Systems With Impulse Effect: Stability, Theory and Applications. Ellis Horwood Ltd.
- Buehler, M., Koditschek, D. E., and Kindlmann, P. J. (1994). Planning and control of robotic juggling and catching tasks. *International Journal of Robotics Research*, 13(12):101–118.
- Burden, S., , Revzen, S., and Sastry, S. (2015). Model reduction near periodic orbits of hybrid dynamical systems. *Automatic Control*, *IEEE Transactions on*, to appear.
- Buss, B. G., Ramezani, A., Akbari Hamed, K., Griffin, B. A., Galloway, K. S., and Grizzle, J. W. (2014). Preliminary walking experiments with underactuated 3d bipedal robot marlo. In *Intelligent Robots and Systems, IEEE/RSJ International Conference on*, pages 2529–2536.
- Carver, S. G., Cowan, N. J., and Guckenheimer, J. M. (2009). Lateral stability of the spring-mass hopper suggests a two-step control strategy for running. *Chaos*, 19(2):026106.
- Chevallereau, C., Abba, G., Aoustin, Y., Plestan, F., Westervelt, E., Canudas-de Wit, C., and Grizzle, J. (2003). Rabbit: a testbed for advanced control theory. *Control Systems*, *IEEE*, 23(5):57–79.
- Chevallereau, C., Grizzle, J., and Shih, C.-L. (2009). Asymptotically stable walking of a five-link underactuated 3-D bipedal robot. *Robotics, IEEE Transactions on*, 25(1):37–50.
- Dai, H. and Tedrake, R. (2012). Optimizing robust limit cycles for legged locomotion on unknown terrain. In *Decision and Control*, *IEEE 51st Annual Conference on*, pages 1207–1213.
- Diehl, M., Mombaur, K., and Noll, D. (2009). Stability optimization of hybrid periodic systems via a smooth criterion. *Automatic Control, IEEE Transactions on*, 54(8):1875–1880.
- Freidovich, L., Mettin, U., Shiriaev, A., and Spong, M. (2009). A passive 2-dof walker: Hunting for gaits using virtual holonomic constraints. *Robotics, IEEE Transactions on*, 25(5):1202–1208.
- Goebel, R., Sanfelice, R., and Teel, A. (2012). *Hybrid Dynamical Systems: Modeling, Stability, and Robustness*. Princeton University
- Gounaridis-Minaidis, C. and Kalouptsidis, N. (1986). Stability of discrete-time bilinear systems with constant inputs. *International Journal of Control*, 43(2):663–669.
- Gregg, R., Lenzi, T., Hargrove, L., and Sensinger, J. (2014). Virtual constraint control of a powered prosthetic leg: From simulation to experiments with transferoral amputees. *Robotics, IEEE Transactions on*, 30(6):1455–1471.
- Gregg, R. and Sensinger, J. (2014). Towards biomimetic virtual constraint control of a powered prosthetic leg. *Control Systems Technology, IEEE Transactions on*, 22(1):246–254.
- Gregg, R. and Spong, M. (2008). Reduction-based control with application to three-dimensional bipedal walking robots. In *American Control Conference*, pages 880–887.
- Gregg, R., Tilton, A., Candido, S., Bretl, T., and Spong, M. (2012). Control and planning of 3-D dynamic walking with asymptotically stable gait primitives. *Robotics, IEEE Transactions on*, 28(6):1415–1423.
- Griffin, B. and Grizzle, J. (2015). Walking gait optimization for accommodation of unknown terrain height variations. In *American Control Conference*, to appear.
- Grimes, J. and Hurst, J. (2012). The design of ATRIAS 1.0 a unique monoped, hopping robot. In *Climbing and Walking Robots and the Support Technologies for Mobile Machines*, 2012 International Conference on, pages 548–554.
- Grizzle (2015). http://web.eecs.umich.edu/~grizzle/papers/robotics.html.
- Grizzle, J., Abba, G., and Plestan, F. (2001). Asymptotically stable walking for biped robots: Analysis via systems with impulse effects. *Automatic Control, IEEE Transactions on*, 46(1):51–64.
- Grizzle, J. W. (2006). Remarks on event-based stabilization of periodic orbits in systems with impulse effects. In *Second International Symposium on Communication, Control and Signal Processing*.

Grizzle, J. W., Chevallereau, C., Sinnet, R. W., and Ames, A. D. (2014). Models, feedback control, and open problems of 3D bipedal robotic walking. *Automatica*, 50(8):1955–1988.

- Haddad, W. and Chellaboina, V. (2008). Nonlinear Dynamical Systems and Control: A Lyapunov-Based Approach. Princeton University Press.
- Haddad, W., Chellaboina, V., and Nersesov, S. (2006). *Impulsive and Hybrid Dynamical Systems: Stability, Dissipativity, and Control.*Princeton University Press.
- Henrion, D., Lofberg, J., Kocvara, M., and Stingl, M. (2005). Solving polynomial static output feedback problems with PENBMI. In *Decision and Control, and European Control Conference*. 44th IEEE Conference on, pages 7581–7586.
- Hiskens, I. and Pai, M. (2000a). Hybrid systems view of power system modelling. In *Circuits and Systems. Proceedings The 2000 IEEE International Symposium on*, volume 2, pages 228–231 vol.2.
- Hiskens, I. and Pai, M. (2000b). Trajectory sensitivity analysis of hybrid systems. *Circuits and Systems I: Fundamental Theory and Applications, IEEE Transactions on*, 47(2):204–220.
- Hobbelen, D. and Wisse, M. (2007). A disturbance rejection measure for limit cycle walkers: The gait sensitivity norm. *Robotics*, *IEEE Transactions on*, 23(6):1213–1224.
- Holm, J., Lee, D., and Spong, M. (2007). Time-scaling trajectories of passive-dynamic bipedal robots. In *Robotics and Automation*, *IEEE International Conference on*, pages 3603–3608.
- Hurmuzlu, Y. and Marghitu, D. B. (1994). Rigid body collisions of planar kinematic chains with multiple contact points. *The International Journal of Robotics Research*, 13(1):82–92.
- Isidori, A. (1995). Nonlinear Control Systems. Springer; 3rd edition.
- Lack, J., Powell, M., and Ames, A. (2014). Planar multi-contact bipedal walking using hybrid zero dynamics. In Robotics and Automation, IEEE International Conference on, pages 2582–2588.
- Lofberg, J. (2004). YALMIP: a toolbox for modeling and optimization in matlab. In *Computer Aided Control Systems Design*, 2004 *IEEE International Symposium on*, pages 284–289.
- Maggiore, M. and Consolini, L. (2013). Virtual holonomic constraints for Euler Lagrange systems. Automatic Control, IEEE Transactions on, 58(4):1001–1008.
- Manchester, I. R., Mettin, U., Iida, F., and Tedrake, R. (2011). Stable dynamic walking over uneven terrain. *The International Journal of Robotics Research*, 30(3):265–279.
- Martin, A. E. and Schmiedeler, J. P. (2014). Predicting human walking gaits with a simple planar model. *Journal of Biomechanics*, 47(6):1416–1421.
- Morris, B. and Grizzle, J. (2009). Hybrid invariant manifolds in systems with impulse effects with application to periodic locomotion in bipedal robots. *Automatic Control, IEEE Transactions on*, 54(8):1751–1764.
- Parker, T. and Chua, L. (1989). Practical Numerical Algorithms for Chaotic Systems. Springer.
- Raibert, M. H. (1986). Legged robots. Communications of the ACM, 29(6):499⣓514.
- Ramezani, A., Hurst, J., Akbai Hamed, K., and Grizzle, J. (2013). Performance analysis and feedback control of ATRIAS, a three-dimensional bipedal robot. *Journal of Dynamic Systems, Measurement, and Control December, ASME*, 136(2).
- Remy, C. D. (2011). Optimal Exploitation of Natural Dynamics in Legged Locomotion. PhD thesis, ETH Zurich.
- Saglam, C. and Byl, K. (2013). Switching policies for metastable walking. In *Decision and Control*, *IEEE 52nd Annual Conference on*, pages 977–983.
- Seipel, J. and Holmes, P. (2007). A simple model for clock-actuated legged locomotion. Regular and Chaotic Dynamics, 12(5):502–520.
- Seyfarth, A., Geyer, H., and Herr, H. (2003). Swing-leg retraction: a simple control model for stable running. *The Journal of Experimental Biology*, 206(15):2547–2555.
- Shih, C.-L., Grizzle, J. W., and Chevallereau, C. (2012). From stable walking to steering of a 3D bipedal robot with passive point feet. *Robotica*, 30:1119–1130.
- Shiriaev, A., Freidovich, L., and Gusev, S. (2010). Transverse linearization for controlled mechanical systems with several passive degrees of freedom. *Automatic Control, IEEE Transactions on*, 55(4):893–906.

- Shiriaev, A., Sandberg, A., and Canudas de Wit, C. (2004). Motion planning and feedback stabilization of periodic orbits for an acrobot. In *Decision and Control*. 43rd IEEE Conference on, volume 1, pages 290–295 Vol.1.
- Soh, C. (1990). Schur stability of convex combination of matrices. Linear Algebra and its Applications, 128:159–168.
- Spong, M. and Bullo, F. (2005). Controlled symmetries and passive walking. *Automatic Control, IEEE Transactions on*, 50(7):1025–1031.
- Sreenath, K., Park, H.-W., Poulakakis, I., and Grizzle, J. (2013). Embedding active force control within the compliant hybrid zero dynamics to achieve stable, fast running on MABEL. *The International Journal of Robotics Research*, 32(3):324–345.
- Sreenath, K., Park, H.-W., Poulakakis, I., and Grizzle, J. W. (2011). Compliant hybrid zero dynamics controller for achieving stable, efficient and fast bipedal walking on MABEL. *The International Journal of Robotics Research*, 30(9):1170–1193.
- Tedrake, R., Zhang, T., and Seung, H. (2004). Stochastic policy gradient reinforcement learning on a simple 3D biped. In *Intelligent Robots and Systems. Proceedings 2004 IEEE/RSJ International Conference on*, volume 3, pages 2849–2854 vol.3.
- Toker, O. and Ozbay, H. (1995). On the NP-hardness of solving bilinear matrix inequalities and simultaneous stabilization with static output feedback. In *American Control Conference*, *Proceedings of the 1995*, volume 4, pages 2525–2526 vol.4.
- TOMLAB (2015). http://tomopt.com/tomlab/.
- VanAntwerp, J. and Braatz, R. (2000). A tutorial on linear and bilinear matrix inequalities. Journal of Process Control, 10(4):363-385.
- Wendel, E. and Ames, A. D. (2012). Rank deficiency and superstability of hybrid systems. *Nonlinear Analysis: Hybrid Systems*, 6(2):787 805.
- Westervelt, E., Grizzle, J., Chevallereau, C., Choi, J., and Morris, B. (2007). Feedback Control of Dynamic Bipedal Robot Locomotion.

  Taylor & Francis/CRC.
- Westervelt, E., Grizzle, J., and Koditschek, D. (2003). Hybrid zero dynamics of planar biped walkers. *Automatic Control, IEEE Transactions on*, 48(1):42–56.
- Ye, H., Michel, A., and Hou, L. (1998). Stability theory for hybrid dynamical systems. *Automatic Control, IEEE Transactions on*, 43(4):461–474.